

Commonwealth of Pennsylvania

Medical Care Availability and

Reduction of Error Fund

# **2010 Assessment Manual**



Edward G. Rendell, Governor | Joel Ario, Insurance Commissioner Peter J. Adams, Deputy Insurance Commissioner for Mcare

# TABLE OF CONTENTS

INTRODUCTION	4
SECTION I – REMITTANCE ADVICE FORM e-216	5
A. General Information	
B. Electronic Submissions	
SECTION II – REPORTING GUIDELINES	9
A. Comment Column	
<b>B.</b> Related License Numbers	9
C. Endorsements and Cancellations UPDATED 6.18.2014	10
D. Corrections	
SECTION III – CALCULATING THE MCARE ASSESSMENT	12
A. Physicians, Podiatrists & Certified Nurse Midwives	
<b>B.</b> Professional Corporations, Professional Associations & Partnerships	12
C. Hospitals	15
<b>D.</b> Nursing Homes	18
E. Primary Health Centers	19
F. Birth Centers	20
G. Self-Insured Entities	21
H. Telemedicine	21
SECTION IV – ADDITIONAL ASSESSMENT RATING FACTORS	21
A. Part-Time	21
<b>B.</b> New Physicians or New Podiatrists	22
C. Residents and Fellows	22
<b>D.</b> Slot Positions	23
E. Locum Tenens	24
F. Bifurcation	25
SECTION V – NONPARTICIPATING TRANSMITTAL (FORM 316)	26
A. General Information	
B. Electronic Submissions	
SECTION VI – PRIOR ACTS, RETRO AND TAIL COVERAGE	27
A. Prior Acts and Retroactive Coverage	
B. Extended Reporting Period Coverage	
SECTION VII – JUA DEFINITIONS	28
SECTION VIII – FORM e-216 CHECKLIST	30

SECTION IX	X – LIST OF EXHIBITS	31
Exhibit 1	Rates for Physicians, Surgeons, Podiatrists and Certified Nurse Midwives	33
Exhibit 2	Rates for Hospitals, Nursing Homes and Primary Health Centers	34
Exhibit 3	Specialty Classification Codes for Physicians, Surgeons, and Other Health Care Providers (JUA)	35
Exhibit 4	Remittance Advice Form e-216 (See link on our website, Tab "e-216")	45
Exhibit 4A	Nonparticipating Transmittal Form 316 (See Tab "316" on e-216)	46
Exhibit 5	Worksheet for Partnerships, Professional Associations and Professional Corporations (See Tab "Corp WS" on e-216)	47
Exhibit 6	Worksheet for Hospitals (See Tab "Hosp WS on e-216)	48
Exhibit 6A	Hospital Roster for Hospitals (See Tab "Hosp Roster" on e-216)	49
Exhibit 7	Worksheet for Nursing Homes (See Tab "NC WS" on e-216)	50
Exhibit 8	Worksheet for Primary Health Centers (See Tab "PHC WS" on e-216)	51
Exhibit 9	Worksheet for Birth Centers (See Tab "BC WS" on e-216)	52
Exhibit 10	County Code List	53

# Commonwealth of Pennsylvania Insurance Department

# **Medical Care Availability and Reduction of Error Fund ("Mcare")**

### 2010 ASSESSMENT MANUAL

### Introduction

This manual should be used to calculate the Mcare assessment for 2010 as required by Act 13 of 2002 ("Act 13"). It is essential that this manual is read in its entirety. While the manual is intended to clarify and periodically modify procedures associated with calculating the assessment, the manual is not a substitute for complying with Act 13 (40 P.S. § 1303.101 et seq.) and the regulations (31 Pa. Code § 242.1 et seq.). Although the information in this manual is intended to complement Act 13 and its attending rules and regulations, if a conflict exists, Act 13 and its regulations are controlling.

The Mcare assessment is a percentage of the Pennsylvania Professional Liability Joint Underwriting Association ("JUA") rates as approved by the Pennsylvania Insurance Department. For Mcare assessment calculation purposes, the JUA rates to be used are the base rates that are effective January 1, 2010. It has been determined that the 2010 assessment rate is 21%.

TIP: Consulting the JUA Rate Manual at <a href="www.pajua.com">www.pajua.com</a> may provide details not specifically addressed herein.

### 2010 MCARE LIMITS

Act 13 provides that the total required amounts of medical professional liability coverage, including primary and Mcare coverage, for health care providers, excluding hospitals, are \$1,000,000 per occurrence and \$3,000,000 per annual policy year aggregate. For hospitals, the required total coverage amounts are \$1,000,000 per occurrence, and \$4,000,000 per annual aggregate. As in recent years, Mcare Fund participating health care providers will be required in 2010 to obtain primary coverage in the amount of \$500,000 per occurrence and \$1,500,000 per annual aggregate. Hospitals must obtain primary coverage in the amount of \$500,000 per occurrence and \$2,500,000 per annual aggregate. Mcare provides participating health care providers coverage of \$500,000 per occurrence and \$1,500,000 per annual aggregate in excess of the primary coverage.

### **CONTACTING MCARE**

This manual addresses assessment calculation issues that most commonly arise. The principles contained in this manual can also be applied to many novel situations. After reading this manual, anyone with questions regarding calculation of the Mcare assessment should submit their questions in writing to Mcare.

# **Mailing Address:**

Mcare Division of Policy Administration P.O. Box 12030 Harrisburg, PA 17108-2030

Inquiry e-mail: ra-in-mcare-exec-web@state.pa.us
e-216 submission e-mail: ra-in-remittance@state.pa.us
Phone: (717) 783-3770
Fax: (717) 705-7342

# For Special Deliveries:

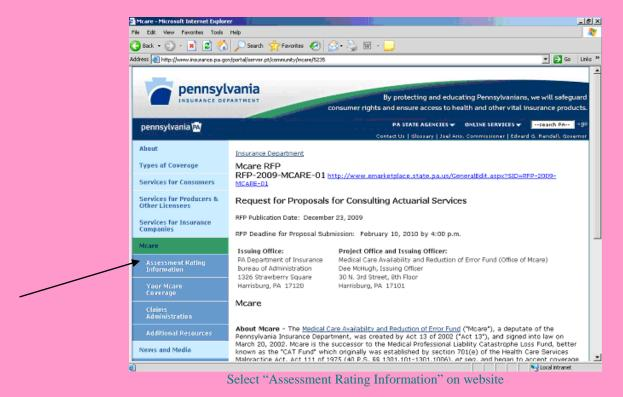
Mcare Division of Policy Administration 30 N. Third Street, 8<sup>th</sup> Floor Harrisburg, PA 17101

### **SECTION I. REMITTANCE ADVICE FORM e-216**

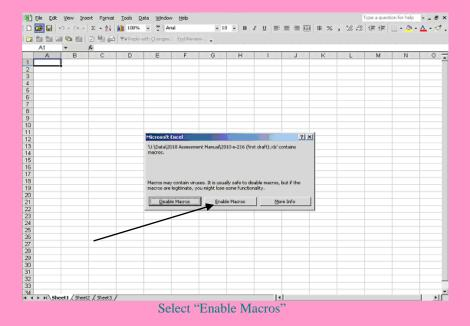
**A. FORM 216 GENERAL INFORMATION.** Form 216 serves as both a coverage reporting form as well as an accounting form. Prior written permission must be obtained from Mcare before alternate electronic submission or hardcopy only submissions will be accepted.

Always download a new e-216 from our website each time you need to complete another e-216. Meare periodically improves Form e-216. Downloading a brand new Form e-216 each time will ensure the latest version is used. Form e-216, along with all applicable Worksheet Exhibits, is available by:

- Visiting our website at www.insurance.pa.gov
- Selecting "Mcare" from menu on the left
- Selecting "Assessment Rating Information" from menu on the left
- Selecting the link for the appropriate year's assessment manual
- Selecting the "e-216 Remittance Advice Form" link
- Opening or saving the file



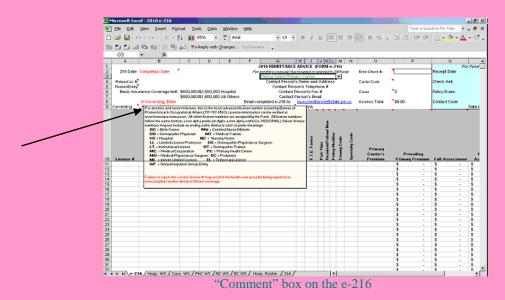
In addition to submitting a hardcopy form 216, an electronic form (e-216) is also required. <u>It is important that the hardcopy 216 is identical to its corresponding e-216.</u> Form e-216 is a Microsoft Excel spreadsheet that contains macros which adds functionality to the spreadsheet. When prompted to choose whether to "Disable Macros" or "Enable Macros," please choose the "Enable Macros" button. (Example on next page)



TIP: If you are not prompted to "Disable Macros" or "Enable Macros," your macro security level is set too high. Go to "Tools", choose "Macro" and click on "Security." Please choose "Medium" or "Low" in order to enable macros.

Form e-216 calculates the full assessment payable for physicians, podiatrists and certified nurse midwives based on the information provided in columns "A" through "N." The worksheets will calculate the assessment for hospitals (Hosp. WS), corporations (Corp. WS), birth centers (BC WS), nursing homes (NC WS) and primary health centers (PHC WC). It is necessary for the coverage information for these entities to be added to the Form e-216. The worksheet for these entities must be submitted in addition to and along with the completed Form e-216. The worksheets, Hospital Roster, and Form 316 are tabbed at the bottom of the Form e-216.

Placing the cursor on a field that has a small red triangle in the upper right-hand corner of the cell on the Form e-216 will cause a comment box to appear that describes in detail the information that is needed in that field. All applicable fields of information must be completed.



The 2010 Form e-216 is to be used to report coverage <u>only</u> for policies that are issued or renewed in 2010. This is because the 2010 Form e-216 will calculate the assessment based on 2010 rates. When reporting mid-term additions and deletions to an existing master policy, use the effective year of the master policy to determine the applicable year and rates. Form e-216 is the required form to be used by all primary insurers and self-insurers, unless specifically exempted in writing by Mcare.

<u>Note</u>: Form E-216 Is A Tool To Assist In The Calculation Of The Assessment; However, All Assessments Must Be Reviewed For Accuracy Before Submitting To Mcare. Transactions Should Be Reported and Received at Mcare In Chronological Order.

TIP: Select a due date for your invoice which allows sufficient time for you to comply with the 60-day reporting requirement.

Coverage information along with collected assessment payments, if applicable, should be received by Mcare within 60 days of the effective date of coverage. Failure to remit the assessment or failure to remit a sufficient assessment within 60 days of the effective date of coverage may result in both disciplinary action against a health care provider's medical license and the denial of Mcare coverage in the event of a claim against the health care provider or eligible entity.

# **Submitting 216's with a check:**

Please make checks payable to: Medical Care Availability and Reduction of Error Fund or "Mcare." Each check must be accompanied by a completed hardcopy Form 216 that is identical to the electronic e-216, a cover letter, and any applicable worksheets and supporting documentation. The remittance total must be equal to the check amount remitted unless the primary insurer or self-insurer has a prior credit balance and it is properly documented in an attached cover letter.

# **Submitting 216's without a check:**

Even if no money is due, a hardcopy 216 must be mailed to Mcare. The hardcopy 216 must be identical to the corresponding electronic e-216. A cover letter and any applicable worksheets and supporting documentation must be sent along with the 216.

**B. ELECTRONIC SUBMISSIONS.** The standard for primary insurers and self-insurers submitting coverage and payment information to Mcare is to do so electronically via e-mail to Mcare at the following e-mail address: <a href="mailto:rain-remittance@state.pa.us">ra-in-remittance@state.pa.us</a>. Additionally, the hard copy and payment, if applicable, must be mailed to Mcare.

When preparing your electronic submission please keep the following in mind:

- The Commonwealth of Pennsylvania's email system will not accept an email with a file size of 10 megabytes or larger. Files 10 MB or larger must be placed on a disk and mailed or divided and emailed.
- For e-216s that require multiple email submissions, please include in the body of the email the number and total number (x of y) of emails pertaining to the submission. For example, 1 of 4 or 3 of 3, etc.

The formatting of the email "Subject Line" is very important, as your e-mail will be electronically sorted based upon this information. The **Subject line** of the e-mail must be in the following format.

# e-216's with a check:

Insurer's 3 digit Mcare assigned # Official e-216 Date of e-216 Check No.

EXAMPLE: 000 Official e-216 01/01/10 Check No. 123456

# e-216's without a check:

Insurer's 3 digit Mcare assigned # Official e-216 Date of e-216 [Do not type anything after date]

EXAMPLE: 000 Official e-216 01/01/10

Electronic submissions may be sent in one of the following formats:

1. Exhibit 4 – Remittance Advice Form e-216.\*

Transmit the completed Form e-216 by e-mail to Mcare or send a CD or diskette by mail along with a hard copy and the check.

2. Fixed Width Text File Format.\*

Submissions in this format must be pre-approved by Mcare. Specifications for this format can be provided by your Mcare Coverage Specialist. Once approved, submissions can be transmitted by e-mail, tape or other electronic media. This type of electronic submission is limited to new, renewal and mid-term addition business. Cancellations, corrections and endorsements must be remitted separately via Form e-216.

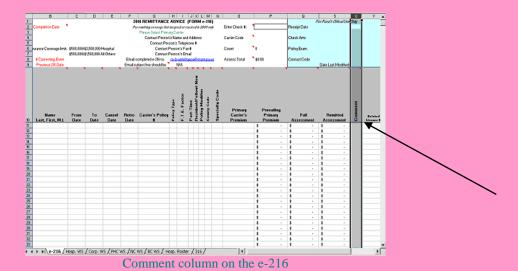
3. Comma Separated Value Format.\*

Submissions in this format must be pre-approved by Mcare. Specifications for this format can be provided by your Mcare Coverage Specialist. Once approved, submissions can be transmitted by email, tape or other electronic media. This type of electronic submission is limited to new, renewal and mid-term addition business. All cancellations, corrections and endorsements must be remitted separately via Form e-216.

TIP: Issues with Internet Service Providers, email providers, network traffic, and server/mailbox issues can degrade transmission of emails. If you do not receive a confirmation for e-216's submitted to the <a href="mailto:ra-in-remittance@state.pa.us">ra-in-remittance@state.pa.us</a> email address by 5:00 pm (EST) of the date of submission, please notify Mcare at <a href="mailto:ra-in-mcare-policy-web@state.pa.us">ra-in-mcare-policy-web@state.pa.us</a>

### SECTION II. REPORTING GUIDELINES

**A. COMMENT COLUMN.** Comments must be completed on each coverage line of the Form e-216. It is very important that this information is accurate. Please be especially careful in using the "New" comment only for business that is <u>new</u> to your company. Please use the "Rnwl" comment only for business that is a <u>renewal</u>. (Example: HCP is with "Company A" 1/1/09-1/1/10, and then renews with same company for 1/1/10-1/1/11; coverage should be reported as "Rnwl".) Please use the "Cncl" comment only for coverage that is actually being cancelled. A description of each comment can be found on the Form e-216 by placing your cursor on the red triangle at the top of the Comment column.

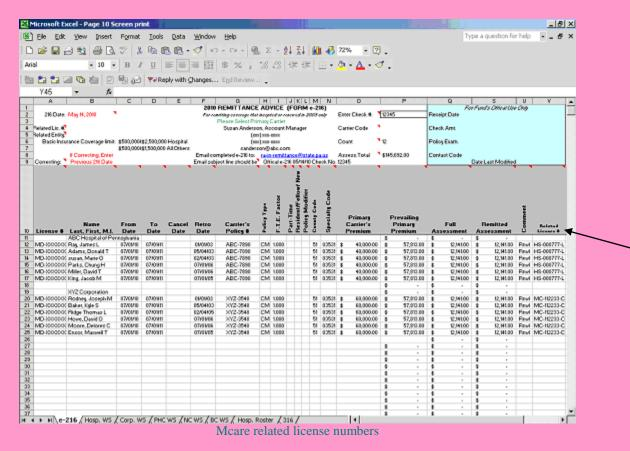


**B. RELATED LICENSE NUMBERS** are license numbers assigned by Mcare to identify specific hospitals (HS), corporations (MC) or groups (GP). Mcare assigns a GP number to a nonparticipating entity whenever a group of health care providers are reported under the same policy. Mcare identifies the specific related hospital, corporation, or group that individual health care providers are employed by or affiliated with for rating and statistical purposes. Related license numbers can be found on our website by selecting "Mcare" and then selecting "Assessment Rating Information".



When submitting a Form e-216 for health care providers employed by <u>one</u> related license number, indicate the Mcare issued related license number in the related license number field at the top of the Form e-216 (cell B4). This will automatically populate the related license number in the V column on the Form e-216.

If submitting a Form e-216 with <u>multiple</u> related license numbers, please type the related license number in the V column of the Form e-216 corresponding with each line of coverage. One continuous Form e-216 per remittance should be e-mailed regardless of how many related license numbers are reported. If this is problematic, please contact the Coverage Specialist who handles your account. Please type the corresponding name of the hospital, corporation, or group as a heading in the name column on the line above each group of health care providers having the same related license number.



C. ENDORSEMENTS AND CANCELLATIONS must be reported to Mcare within 60 calendar days of the effective date of the cancellation or endorsement. Extended reporting endorsements ("tail") are due to Mcare within 120 calendar days of the expiration date of the underlying claims-made coverage. When an endorsement or cancellation is reported to Mcare and the result is a credit, the credit shall be recorded on the Form e-216 with parentheses to distinguish it from a debit. Mcare calculates transactions on a pro rata basis (i.e., for a partial year of coverage).

There are five exceptions to the no credit rule for a cancellation or endorsement that is received by Mcare beyond 60 days from the effective date of the cancellation or endorsement:

 $\overline{\mathbf{Q}}$ 

- Cancellation due to suspension or revocation of the insured's license
- Cancellation by carrier due to nonpayment of premium
- Cancellation or endorsement submitted with the written consent of Mcare
- The health care provider is deceased or disabled

**ENDORSEMENTS** (**END**). An endorsement is a change to previously reported coverage that is not a cancellation or correction. Endorsements should be reported by simulating cancellation of the previously reported coverage effective the endorsement date. This is done by entering the original policy "From Date" and "To Date" and entering the endorsement date in the "Cancel Date" column, but indicate "**END**" in the Comment column. On the next line, show the endorsement date as the "From Date" and the expiration date as the "To Date." Also indicate "END" in the Comment column on this line. The Form e-216 will calculate the assessment for both of these lines. If this method is problematic, please contact your Coverage Specialist for alternatives.

**CANCELLATIONS (CNCL)** should be reported by reporting the full original policy period in the coverage "From Date" and "To Date" and inserting the cancellation date in the "Cancel Date" column. Indicate "**CNCL**" in the "Comment" column of the Form e-216. The Form e-216 will calculate the return assessment credit.

TIP: Mcare will not honor credit for an endorsement or cancellation that is reported to Mcare more than 60 days after the effective date of the endorsement or cancellation. You may wish to inform those for whom you calculate the assessment that they must have endorsement and cancellation information to you in time for you to submit such information to Mcare within 60 days of the endorsement or cancellation effective date.

**D.** CORRECTIONS (CORR). Failure to provide correct information/payment to Mcare may result in a health care provider being reported to the licensing board for noncompliance. A claim being made prior to the correct information/payment being reported to Mcare may result in the denial of Mcare coverage.

The Correction Form e-216 should include a copy of the correspondence from Mcare that identified the discrepancies. To properly report a correction, reverse what was originally reported incorrectly and report a new line with the correct information. This will result in two line items on the Form e-216 per correction. The first line should show the "From Date" and the "To Date" that were originally reported, the effective date in the "Cancel Date" column, and the reverse of the incorrect assessment amount that was originally submitted (if originally reported a debit, report a credit of the same amount and if originally reported a credit, report a debit of the same amount). On the next line report the correct information with the correct assessment amount. Also indicate "CORR" in the "Comment" column on both lines. Corrected Form e-216s should include only those health care providers being corrected. Do not resubmit entries that were previously reported correctly. The Correction Form e-216 should be given a new remittance date but also insert the remittance date of the original remittance you are correcting on the line on the e-216 that states "Correcting (date)" (Cell B9).

### SECTION III. CALCULATING THE MCARE ASSESSMENT

Mcare assessments are to be remitted to Mcare via the form e-216 along with the cover letter and any other required documents. Always download a new e-216 from our website each time you need to complete another e-216. This section is designed to assist in the manual calculation of the Mcare assessment for the various types of health care providers and eligible entities participating in Mcare.

# A. PHYSICIANS, PODIATRISTS & CERTIFIED NURSE MIDWIVES

REQUIRED FORM: EXHIBIT 4 (REMITTANCE ADVICE FORM e-216)

<u>NOTE</u>: PENNSYLVANIA LAW REQUIRES PHYSICIANS, PODIATRISTS AND CERTIFIED NURSE MIDWIVES TO HAVE FULL ANNUALIZED, SEPARATE AND INDIVIDUAL LIMITS. ADDITIONAL INSUREDS MAY NOT SHARE LIMITS WITH AN MCARE PARTICIPATING PHYSICIAN, PODIATRIST OR CERTIFED NURSE MIDWIFE.

- 1. Determine highest rated classification. (Refer to Exhibit 3)
- 2. Determine highest rated territory. (Refer to Exhibit 10)

WHEN TWO OR MORE CLASSIFICATIONS AND/OR TERRITORIES ARE APPLICABLE TO COVERAGE BEING REPORTED, THE ASSESSMENT FOR THE HIGHEST RATED CLASSIFICATION AND/OR TERRITORY WILL APPLY.

- 3. Locate appropriate prevailing primary premium. The assessment for a physician, podiatrist or certified nurse midwife must be calculated by multiplying the prevailing primary premium by the 2010 annual assessment rate of 21%. (Refer to Exhibit 1)
- 4. Apply other applicable assessment rating factors as outlined in Section IV.
- 5. Submit a completed Remittance Advice Form e-216.

# B. Professional Corporations, Professional Associations & Partnerships (Specialty Code 80999)

REQUIRED FORMS: EXHIBIT 4 (REMITTANCE ADVICE FORM e-216)

EXHIBIT 5 (WORKSHEET FOR PROFESSIONAL CORPORATIONS, PROFESSIONAL ASSOCIATIONS & PARTNERSHIPS)

<u>NOTE</u>: PENNSYLVANIA LAW PROHIBITS PROFESSIONAL CORPORATIONS, PROFESSIONAL ASSOCIATIONS & PARTNERSHIPS FROM SHARING LIMITS WITH ANY HEALTH CARE PROVIDER. ADDITIONAL INSUREDS MAY NOT SHARE LIMITS WITH A PARTICIPATING PROFESSIONAL CORPRORATION, PROFESSIONAL ASSOCIATION OR PARTNERSHIP.

Proof of eligibility is required for any entities that are newly reported to Mcare. Copies of Articles of Incorporation, approved and stamped by the Pennsylvania Department of State, and a list of owners are required for professional corporations and professional associations. Copies of partnership agreements are required for partnerships. Professional corporations, professional associations and partnerships must be reported on the Remittance Advice Form e-216 and submitted

along with their applicable worksheets. Reporting of mid-term endorsements, additions and deletions is not required; however, if choosing to report mid-term changes to a policy, <u>all</u> mid-term changes must be reported.

For more information about Mcare participation for Professional Corporations, Professional Associations & Partnerships, please refer to Section 744 of Act 13 of 2002.

1. Calculate the assessment for a professional corporation, professional association or partnership by computing the sum of 15% of the total 2010 Mcare assessments for each shareholder, owner, partner, independent contractor and employed health care provider. (Refer to Example 1)

<u>NOTE</u>: A SHAREHOLDER OF A PROFESSIONAL CORPORATION OR PROFESSIONAL ASSOCIATION, OR A PARTNER OF A PARTNERSHIP MUST BE A HEALTH CARE PROVIDER AS DEFINED IN ACT 13 OF 2002; HOWEVER, THEY DO NOT NEED TO BE AN MCARE PARTICPATING HEALTH CARE PROVIDER.

Example 1

Five health care providers are shareholders, owners, partners, independent contractors or employees of Professional Corporation "Y" which provides emergency room services in Territory 1.

		Specialty	County	HCP's	Other Rating
License #	Name	Code	Code	Assessment	Factors
MD123456	John Smith	03531	51	\$ 8,804	Y3
MD654321	Jane Smith	03531	51	\$ 11,738	
MD012345L	Mark Jones	03531	51	\$ 11,738	
MD054321E	Sally Jones	03531	51	\$ 11,738	
MD246810	Joseph Miller	03531	51	\$ 7,630	PT 16

The sum of the total 2010 assessments for all health care providers who are shareholders, owners, partners or employees of Professional Corporation "Y" is \$51,648. (\$8,804, \$11,738, \$11,738, \$11,738 and \$7,630 = \$51,648). Thus, the 2010 assessment owed by Professional Corporation "Y" is \$7,747 ( $$51,648 \times 15\% = $7,747$ ).

If any of the shareholders, owners, partners, independent contractors or employees have different policy dates than the professional corporation, professional association or partnership policy, they shall be listed on the worksheet with their annual 2010 assessment that is effective or will be effective in the same calendar year as the professional corporation, professional association or partnership's policy. (Refer to Example 2)

# Example 2

Professional Corporation "Z" has a policy effective from 7/01/10-7/01/11. The shareholders, owners, partners, independent contractors and employees have individual effective dates as follows:

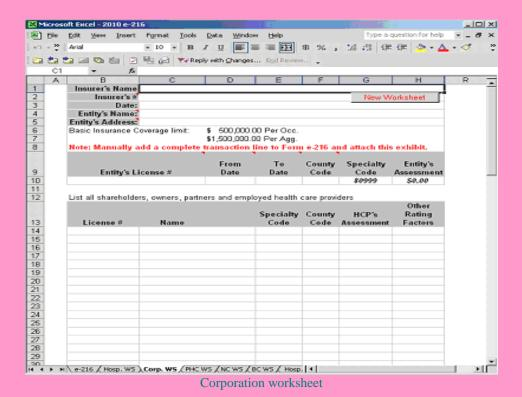
John Smith 02/01/10-02/01/11 2010 Policy Jane Smith 07/01/10-07/01/11 2010 Policy \*Mark Jones 11/01/10-11/01/11 2010 Policy

\*When Mark Jones renews his 2010 policy on 11/01/10, his assessment will be \$11,738. The corporation's assessment is based on his 2010 assessment even though it is not in effect at the time the corporation renews its coverage.

		Specialty	County	HCP's	Other Rating
License #	Name	Code	Code	Assessment	Factors
MD123456	John Smith	03531	51	\$ 8,804	Y3
MD654321	Jane Smith	03531	51	\$11,738	
MD012345L	Mark Jones	03531	51	\$11,738	

The sum of the total 2010 assessments for all health care providers who are shareholders, owners, partners, independent contractors or employees of Professional Corporation "Z" is \$32,280. (\$8,804, \$11,738, \$11,738= \$32,280). The 2010 assessment owed by Professional Corporation "Z" is  $$4,842($32,280 \times 15\% = $4,842)$ .

- 2. Apply other applicable assessment rating factors as outlined in Section IV.
- 3. Complete the Professional Corporation, Professional Association and Partnership Worksheet (Exhibit 5) and submit with completed Remittance Advice Form e-216. List the annual assessment for each health care provider on the worksheet. Indicate any discounts applied to a health care provider's assessment in the "Other Rating Factors" column. Also indicate specific health care provider addition or deletion dates in the "Other Rating Factors" column if choosing to report mid-term changes.



**NOTE:** PLEASE SUBMIT THE EXHIBIT 5 WORKSHEETS IN THE ORDER THEY APPEAR ON THE e-216.

# C. HOSPITALS (SPECIALTY CODE 80612)

REQUIRED FORMS: EXHIBIT 4 (REMITTANCE ADVICE FORM e-216)

EXHIBIT 6 (WORKSHEET FOR HOSPITALS)
EXHIBIT 6A (ROSTER FOR HOSPITALS)

<u>NOTE</u>: PENNSYLVANIA LAW REQUIRES HOSPITALS TO HAVE FULL ANNUALIZED, SEPARATE AND INDIVIDUAL LIMITS. ADDITIONAL INSUREDS MAY NOT SHARE LIMITS WITH A HOSPITAL.

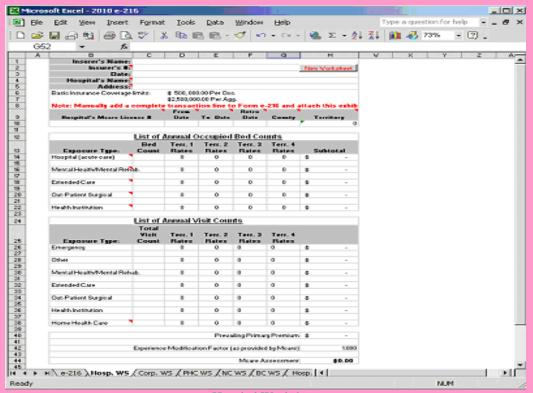
- 1. Determine highest rated territory. (Refer to Exhibit 10)
- 2. Calculate the total prevailing primary premium for a hospital by computing:
  - a. The sum of the annual occupied bed count (patient days divided by 365 and rounded to the nearest <u>whole</u> number no partial numbers.) for each of the following bed types: Hospital (acute care), Mental Health/Mental Rehabilitation, Extended Care, Outpatient Surgical, and Health Institution, multiplied by the appropriate rate. (Refer to Exhibit 2)

<u>NOTE</u>: WHEN REPORTING THE LIST OF ANNUAL <u>OCCUPIED</u> BED COUNTS, ON EXHIBIT 6, FOR THE HOSPITAL, PLEASE DO <u>NOT</u> INCLUDE THE NURSING HOME BEDS.

### **PLUS**

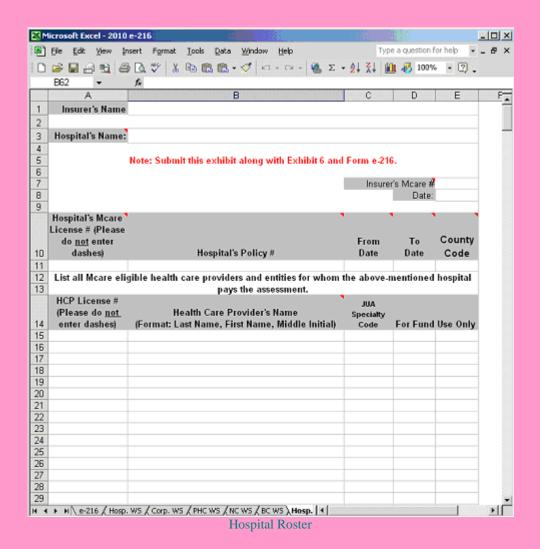
- b. The sum of the annual visit count for each of the following visit types: Emergency, Other, Mental Health/Mental Rehabilitation, Extended Care, Outpatient Surgical, Health Institution, and Home Health Care, divided by 100 and rounded to the nearest <a href="whole">whole</a> number, then multiplied by the appropriate rate. (Refer to Exhibit 2)
- 3. Calculate the assessment for a hospital by multiplying the total prevailing primary premium (the sum of the annual occupied bed and visit counts) by the Experience Modification Factor (as provided by Mcare), then multiplied by the annual assessment of 21%. (Mcare assessment = PPP X EMF X 21%)
- 4. Apply other applicable assessment rating factors as outlined in Section IV.
- 5. Complete Hospital Worksheet (Exhibit 6) and submit with completed Remittance Advice Form e-216.

TIP: Experience Modification Factor must be entered as a number (decimal) and not as a percentage on the Hospital Worksheet, Exhibit 6. (98.9% should be entered as 0.989)



Hospital Worksheet

6. When health care providers and other Mcare eligible entities are covered under a policy issued to a hospital, a complete roster of all participating health care providers and Mcare eligible entities covered under that hospital policy must be submitted along with the Remittance Advice Form e-216 reporting the hospital coverage. In the case of a health system comprised of multiple hospitals, the roster for each hospital must include the health care providers who initially assume their duties at that hospital. (Refer to Exhibit 6A)



TIP: A resident must participate in the Fund at the time the resident becomes eligible for an unrestricted license even if the health care provider does not receive an unrestricted license.

# D. NURSING HOMES (SPECIALTY CODE 80924)

EXHIBIT 4 (REMITTANCE ADVICE FORM e-216) REQUIRED FORMS: EXHIBIT 7 (WORKSHEET FOR NURSING HOMES)

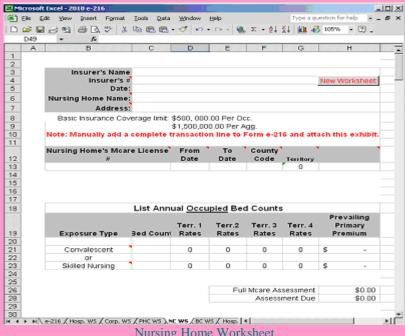
NOTE: PENNSYLVANIA LAW REQUIRES NURSING HOMES TO HAVE FULL ANNUALIZED, SEPARATE AND INDIVIDUAL LIMITS. ADDITIONAL INSUREDS MAY NOT SHARE LIMITS WITH A NURSING HOME.

- 1. Determine highest rated territory. (Refer to Exhibit 10)
- 2. Calculate the total prevailing primary premium by computing the sum of the annual occupied bed count (patient days divided by 365 and rounded to the nearest whole number) for the appropriate bed type: Convalescent or Skilled Nursing, multiplied by the appropriate rate. (Refer to Exhibit 2)

Each nursing home must report either convalescent bed counts or skilled nursing bed counts, not both. If 50% or more of patients are age 65 and under, all bed counts must be reported as convalescent. If 50% or more of patients are over age 65, all bed counts must be reported as skilled nursing.

NOTE: WHEN REPORTING THE LIST OF ANNUAL OCCUPIED BED COUNTS, ON EXHIBIT 7, FOR THE NURSING HOME, PLEASE DO NOT INCLUDE THE HOSPTIAL BEDS.

- 3. Calculate the assessment for a nursing home by multiplying the total prevailing primary premium by the 2010 annual assessment of 21%.
- 4. Apply other applicable assessment rating factors as outlined in Section IV.
- 5. Complete Nursing Home Worksheet (Exhibit 7) and submit with completed Remittance Advice Form e-216.



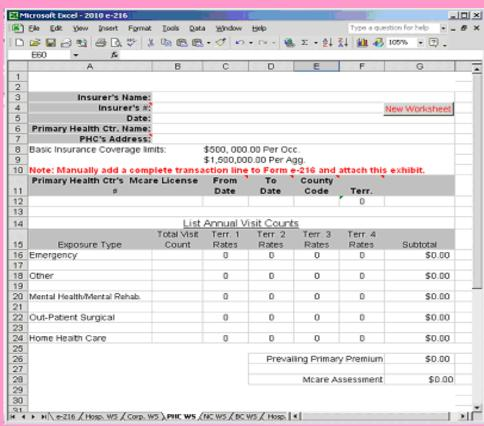
Nursing Home Worksheet

# E. PRIMARY HEALTH CENTERS (SPECIALTY CODE 80614)

REQUIRED FORMS: EXHIBIT 4 (REMITTANCE ADVICE FORM e-216)
EXHIBIT 8 (WORKSHEET FOR PRIMARY HEALTH CENTERS)

<u>NOTE</u>: PENNSYLVANIA LAW REQUIRES PRIMARY HEALTH CENTERS TO HAVE FULL ANNUALIZED, SEPARATE AND INDIVIDUAL LIMITS. ADDITIONAL INSUREDS MAY NOT SHARE LIMITS WITH A PRIMARY HEALTH CENTER.

- 1. Determine highest rated territory. (Refer to Exhibit 10)
- 2. Calculate the total prevailing primary premium by computing the sum of the annual visit count for each of the following visit types: Emergency, Other, Mental Health/Mental Rehabilitation, Outpatient Surgical, and Home Health Care, divided by 100, then multiplied by the appropriate rate. (Refer to Exhibit 2)
- 3. Calculate the assessment for a primary health center by multiplying the total prevailing primary premium by the 2010 annual assessment of 21%.
- 4. Apply other applicable assessment rating factors as outlined in Section IV.
- 5. Complete Primary Health Center Worksheet (Exhibit 8) and submit with completed Remittance Advice Form e-216.



Primary Health Center Worksheet

# F. BIRTH CENTERS (SPECIALTY CODE 80402)

REQUIRED FORMS: EXHIBIT 4 (REMITTANCE ADVICE FORM e-216) EXHIBIT 9 (WORKSHEET FOR BIRTH CENTERS)

**NOTE:** PENNSYLVANIA LAW REQUIRES BIRTH CENTERS TO HAVE FULL ANNUALIZED, SEPARATE AND INDIVIDUAL LIMITS. ADDITIONAL INSUREDS MAY NOT SHARE LIMITS WITH A BIRTH CENTER.

1. Calculate the assessment by computing the sum of 25% of the total 2010 assessments for all health care providers who use the facility or who have an ownership interest. (Refer to Example 3)

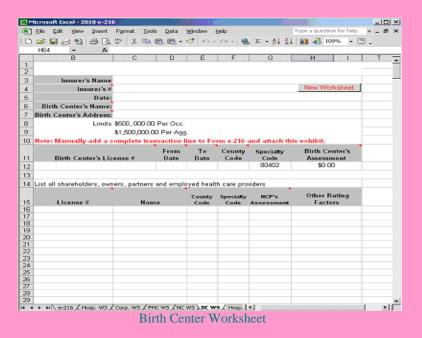
# Example 3

Three health care providers whose specialty codes are 08029 use or have an ownership interest in Birth Center "X" in territory 1.

License #	Name	Specialty Code	County Code	HCP's Assessment	Other Rating Factors
MD654321	Jane Smith	08029	51	\$25,092	
MD054321E	Sally Jones	08029	51	\$12,546	PT 08
MD246810	Joseph Miller	08029	51	\$25,092	

The sum of the total 2010 unabated assessments for all health care providers who use the facility or who have an ownership interest in Birth Center "X" is \$62,730. (\$25,092, \$12,546, \$25,092 = \$62,730). The 2010 assessment owed by Birth Center "X" is \$15,683 (\$62,730 X 25% = \$15,683).

2. Complete Birth Center Worksheet (Exhibit 9) and submit with completed Remittance Advice Form e-216.



### G. SELF-INSURED ENTITIES

REQUIRED FORM: EXHIBIT 4 (REMITTANCE ADVICE FORM e-216)

<u>NOTE</u>: PENNSYLVANIA LAW REQUIRES SELF-INSURED ENTITIES TO HAVE FULL ANNUALIZED, SEPARATE AND INDIVIDUAL LIMITS. ADDITIONAL INSUREDS MAY NOT SHARE LIMITS WITH A SELF-INSURED ENTITY.

- 1. Self-insured entities should follow the same procedures as primary insurers when submitting the Form e-216. All renewals and endorsements to the policy, including additions and deletions, should be received by Mcare within 60 calendar days of the effective date of the renewal, additions and/or deletions.
- 2. The worksheets listed below are also to be used by self-insured entities, when applicable, and must be completed and submitted along with a completed Remittance Advice Form e-216.
  - Exhibit 5 (Worksheet for Professional Corporations, Professional Associations & Partnerships)
  - Exhibit 6 (Worksheet for Hospitals)
  - Exhibit 7 (Worksheet for Nursing Homes)

# H. TELEMEDICINE

For purposes of calculating the assessment, telemedicine is the electronic transmission of healthcare or medical services from a remote location by a health care provider licensed in Pennsylvania. Telemedicine could range from a telephone consultation to reading x-rays to robotic surgery.

If a health care provider is licensed in Pennsylvania and 50% or more of the patients to whom the health care provider renders healthcare services are in Pennsylvania, participation in Mcare is mandatory. If a health care provider is licensed in Pennsylvania and less than 50% but more than 0% of patients to whom the health care provider renders healthcare services are in Pennsylvania, the health care provider may choose to participate in Mcare, but if the health care provider opts out of participating in Mcare they must still meet the mandatory insurance requirements as required in Act 13 of 2002.

# SECTION IV. ADDITIONAL ASSESSMENT RATING FACTORS

In addition to the above information, there are other factors that affect rating the health care provider's assessment that are listed below:

- **A. PART-TIME.** Physicians, podiatrists and certified nurse midwives who advise their primary insurer or self-insurer in writing that they practice on annual average:
  - "08" 8 Hours or less per week shall be charged 50% of the otherwise applicable Mcare assessment (50% discount).
  - "16" 16 Hours or less, but more than 8 hours, per week shall be charged 65% of the otherwise applicable Mcare assessment (35% discount).

• "24" 24 Hours or less, but more than 16 hours, per week shall be charged 80% of the otherwise applicable Mcare assessment (20% discount).

**NOTE:** PART-TIME DISCOUNTS ARE NOT AVAILABLE TO HEALTH CARE PROVIDERS REPORTED WITH AN FTE FACTOR LESS THAN 1.000.

- **B. NEW PHYSICIANS AND NEW PODIATRISTS** may receive the discount indicated off of the otherwise applicable assessment:
  - "Y1" Charge 25% of the otherwise applicable assessment for the first year of coverage (75% Discount).
  - "Y2" Charge 50% of the otherwise applicable assessment for the second year of coverage (50% Discount).
  - "Y3" Charge 75% of the otherwise applicable assessment for the third year of coverage (25% Discount).

The first year of coverage for a new physician or a new podiatrist begins on the date medical liability coverage is first secured if such coverage is secured within six months after:

- 1. The completion of (a) a residency program, (b) a fellowship program in their medical specialty or (c) podiatry school or
- 2. The fulfillment of a military obligation in remuneration for medical school tuition.

Such physicians or podiatrists must be either joining a medical group or opening their own medical practice. If the initial coverage is secured more than six months after (1) or (2) above first occurs, the physician or podiatrist will be considered to be in the year of coverage that would apply if coverage had first been secured within six months after (1) or (2) above.

**NOTE:** A HEALTH CARE PROVIDER MAY ONLY USE ONE LIFETIME (Y1, Y2, Y3) SERIES OF NEW PHYSICIAN OR NEW PODIATRIST DISCOUNT. THIS DISCOUNT IS NOT AVAILABLE TO NURSE MIDWIVES.

- **C. RESIDENTS AND FELLOWS** may receive the discount indicated off of the otherwise applicable assessment:
  - "R" Charge 50% of the otherwise applicable assessment (50% Discount).

A resident or fellow is a physician or podiatrist enrolled in a medical, osteopathic or podiatry residency or fellowship program who has successfully completed the prescribed period of postgraduate education that is necessary under applicable law to become eligible for unrestricted medical, osteopathic or podiatry licensure in the Commonwealth of Pennsylvania.

<u>NOTE:</u> RESIDENT/FELLOW AND NEW PHYSICIAN DISCOUNTS CANNOT BE USED TOGETHER.

**D. SLOT POSITIONS.** Slot rating is limited to (a) employees of an institution licensed as a hospital or (b) a physician practice plan owned by a hospital or that hospital's corporate parent organization. Slot rating is used to account for certain risks (see notation below) associated with a block of in hospital clinical medical service exposures (i.e., several physicians rotating through one full-time equivalent position). The slot positions must be within the scope of duties and normal business of the institution and within a single medical specialty and job description. When added together, all health care providers within this one slot or block of exposure must equal one Full-Time Equivalent (FTE).

When multiple health care providers fill a slot-rated position, the assessment shall be appropriately divided among them on a pro rata basis for the FTE position. If the aggregate hours of clinical time of those filling a slot exceed 40 hours per week, a new slot must be created. Each health care provider in a slot must be reported to Mcare with full, separate and individual coverage limits. Such coverage is available only for the individual professional liability of the health care providers within the slot and is not available for entities. The number of health care providers in any one slot shall be limited to 12.

**NOTE:** Slot rating shall be limited to the following specialty codes:

Anesthesiology - Excl Maj S*	02083	Neurology - Excl Maj S	02511
General or Family Practice - NS	01520	Neurosurgery	10011
General Surgery and	07043	Obstetrics/Gynecology*	08029
Internal Medicine - Maj S		Orthopedic Surgery	09013
Hematology - NS	00508	Pathology - NS	00715
Hospitalist - NS	01522	Pediatrics - NS	01067
Infectious Diseases - NS	01540	Psychiatry - NS*	00619
Intensive Care Medicine	01589	Radiology - Excl Maj S*	02260
Internal Medicine - NS	01510	Rehabilitation/Physiatry - NS	00621
Internal Medicine*	03010	Trauma - Maj S	07084
Neonatology - NS	01541	Urgent Care - Excl Maj S*	03531

Slot coverage is not available to health care providers associated with group practices for non-hospital environments or to groups that contract to provide medical services within a hospital. Slot rating is not available to a health care provider who works full-time in one specialty (37.5 hours or more per week) at an institution, unless the position is a rotating resident position.

When a health care provider leaves a slot-rated position, but the slot remains open, slot tail must be reported for the health care provider who is leaving. Please provide notification to Mcare in your cover letter when a new slot is opened or an existing slot is closed. If the last health care provider in a slot leaves and the slot closes, tail must be reported for the entire slot on that last health care provider's reported tail coverage. Indicate the retroactive date of the slot in the cover letter and the retroactive date of the health care provider on the e-216. If the retroactive date of the slot (not the last health care provider in the slot) is prior to January 1, 1997, a surcharge is due to Mcare based upon 1996 tail rates and surcharge percentage.

NOTE: PART-TIME DISCOUNTS ARE NOT AVAILABLE TO HEALTH CARE PROVIDERS REPORTED IN A SLOT.

**E. LOCUM TENENS.** Taken from the Latin "to hold the place of, to substitute," a locum tenens health care provider is one who contracts with a medical facility or group, to temporarily supply health care services while a permanent health care provider is absent, for a specified length of time. This term shall also include health care providers who are temporarily engaged to assist during peak periods of the year, test market new services in a community, expand services into new geographical areas and care for patients while new permanent health care providers are recruited.

**INDIVIDUAL LOCUM TENENS POLICIES:** For individual physicians, nurse midwives, and podiatrists who provide health care services in locum tenens and are participating health care providers, the assessment shall be reported on a short-term basis for the specific dates being covered. If written on a claims-made basis, tail coverage or its substantial equivalent must be provided and reported to Mcare upon termination of the claims-made coverage.

**NOTE:** A DECLARATION OF COMPLIANCE FORM MAY NEED TO BE COMPLETED FOR ANY GAPS IN COVERAGE. (PLEASE SEE WEBSITE FOR FORM)

**GROUP LOCUM TENENS POLICIES:** For physician, nurse midwife, and podiatrist groups who provide health care services in locum tenens and are participating health care providers, the assessment shall be prorated through use of Full-Time Equivalents (FTE) and reported as follows:

1. **Annual Policy Period**: Calculate the FTE based on the estimated total number of days included for each locum tenens assignment. At the end of the policy period the FTE should be adjusted for actual total number of days included for each assignment. (Refer to Example 4)

# Example 4:

The policy period reported is 2/1/10 - 2/1/11. A health care provider has the following assignments in PA: 2/6/10-2/25/10 (20 days), 5/1/10-5/26/10 (26 days), 7/10/10-7/29/10 (20 days), 9/18/10-10/14/10 (27 days), and 11/13/10-12/17/10 (35 days) = a total of 128 days of locum tenens assignment in PA divided by 365 days a year (128  $\div$  365 = 0.351). The FTE reported would be 0.351. Note: 365 days should also be used in a leap year.

2. **Mid-Term Additions**: When adding a health care provider to a group locum tenens policy mid-term, the preferred method is to use the start date of the health care provider as the inception and retroactive date. Please note, the FTE must be based on the actual number of days in the policy period (health care provider's inception date to expiration date). At the end of the policy period the FTE should be adjusted for actual total number of days included for each assignment.

### Example 5:

The group policy period is 7/1/10 - 7/1/11. The health care provider's start date is 10/1/10. The policy period reported for this health care provider is 10/1/10 - 7/1/11.

The health care provider has the following assignments in PA: 10/6/10 - 10/25/10 (20 days), 1/1/11 - 1/26/11 (26 days), 5/1/11 - 5/26/11 (26 days) = a total of 72 days of locum tenens assignment in PA divided by 273 days in the policy period (72 ÷ 273 = 0.264). The FTE reported would be 0.264.

Tail coverage or its substantial equivalent must be provided and reported for health care providers who end their assignments in Pennsylvania with the locum tenens group if coverage is written on a claims-made basis.

<u>NOTE</u>: PART-TIME DISCOUNTS ARE NOT AVAILABLE TO HEALTH CARE PROVIDERS REPORTED WITH AN FTE FACTOR LESS THAN 1.000.

**F. BIFURCATION (BIFU).** If a health care provider changes the effective date of their professional liability coverage and that change results in a health care provider receiving more than 12 months of the same assessment rate, then the appropriate assessment will be bifurcated to include the assessment percentages applicable to each calendar year over which the new policy is in effect. This allows only 12 months maximum at the same assessment rate for the year that the policy effective date was changed. Report each portion of the bifurcated assessment on separate Remittance Advice Forms e-216 applicable to the rate year that is being paid (i.e., for the example below report 7/1/09 to 1/1/10 on a line on a 2009 Remittance Advice Form e-216 using the 2009 rates and report 1/1/10 to 7/1/10 on a line on a 2010 Remittance Advice Form e-216 using the 2010 rates). Indicate "BIFU" in the Comment column of the Forms e-216 on both lines of coverage. (Refer to Example 7)

TIP: Select a due date for your invoice for the second portion of the bifurcation which allows sufficient time for you to comply with the 60 day reporting rule.

<u>Note</u>: The assessment for subsequent annual renewals should not be bifurcated again and may result in a health care provider receiving more than 12 months of the same assessment rate.

THE  $2^{ND}$  PART OF THE BIFURCATED ASSESSMENT IS DUE, AT MCARE, NO LATER THAN 60 DAYS FROM THE BEGINNING OF THE SECOND PORTION OF THE COVERAGE PERIOD. IN EXAMPLE 7, THE  $2^{ND}$  PAYMENT IS DUE TO MCARE WITHIN 60 DAYS OF JANUARY 1, 2010.

# Example 7:

A health care provider has a policy from February 1, 2009 to February 1, 2010. The 2009 assessment (19%) was reported on this policy. On July 1, 2009, the health care provider cancels his policy and purchases a new policy for the period of July 1, 2009 to July 1, 2010.

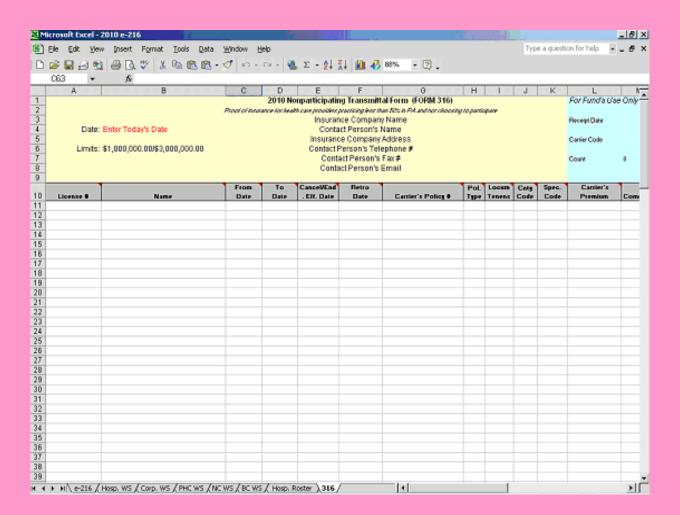
- (1) The assessment shall be prorated from July 1, 2009 to January 1, 2010 using the 2009 assessment (19%).
- (2) The policy period from January 1, 2010 to July 1, 2010 shall be prorated by using the 2010 assessment (21%).
- (3) Upon renewal of the July 1, 2010 policy, the 2010 assessment (21%) will be applied for the full annual period.

```
2/1/2009 to 2/1/2010 (19%)
Cancelled (7/1/2009 to 2/1/2010) (19%)
7/1/2009 to 1/1/2010 (19%) Bifurcated
1/1/2010 to 7/1/2010 (21%) Bifurcated
7/1/2010 to 7/1/2011 (21%)
```

# SECTION V. NONPARTICIPATING TRANSMITTAL (FORM 316)

**A. GENERAL INFORMATION.** The Nonparticipating Transmittal Form 316 is the required form to be used by primary insurers and self-insurers who provide coverage to nonparticipating health care providers. A nonparticipating health care provider is a health care provider as defined in Section 103 of Act 13 that conducts less than 50% but more than 0% of their health care business or practice within this Commonwealth and does not choose to participate in Mcare. The health care business or practice, as defined in Section 702, is based on the number of patients to whom health care services are rendered by a health care provider within an annual period.

Nonparticipating health care providers must secure basic insurance coverage limits as required by and consistent with Act 13 of 2002. Current coverage limits are \$1 million per occurrence or claim and \$3 million per annual aggregate.



**B. ELECTRONIC SUBMISSIONS.** The Nonparticipating Transmittal Form 316 can be found as a tab (316) on the Exhibit 4 - Electronic Remittance Advice Form e-216 and is listed as Exhibit 4A in this Manual.

# SECTION VI. PRIOR ACTS, RETRO, AND TAIL COVERAGE

- **A. PRIOR ACTS ("NOSE") AND RETROACTIVE ("RETRO") COVERAGE.** When prior acts coverage is written for claims-made coverage with a retroactive date before January 1, 1997, the surcharge associated with the Mcare prior acts coverage shall be 164% of the primary insurer's premium for the primary prior acts coverage, but only for that portion of the primary prior acts coverage prior to the 1997 policy. No additional assessment is due on retro coverage reported on claims-made policies. Please note that Mcare will not accept retro coverage that covers <u>any</u> period of time wherein previous underlying claims-made coverage has not been reported to Mcare.
- **B. EXTENDED REPORTING PERIOD ("TAIL") COVERAGE.** Following cancellation, termination or nonrenewal of claims-made coverage in Pennsylvania, a primary insurer writing medical professional liability insurance on a claims-made basis is required to offer, for a period of 60 calendar days, liability protection to a health care provider, eligible professional corporation, professional association or partnership for the liability previously covered by the primary insurer, subsequent to the cancellation, termination or nonrenewal of the claims-made policy.

Tail coverage, regardless of whether it involves the payment of a surcharge, must be submitted to Mcare within 120 calendar days of the cancellation, termination, or nonrenewal of the underlying claims-made coverage.

Claims-made coverage with a retro date prior to January 1, 1997 will have a surcharge due to Mcare. The tail surcharge shall be 164% of the tail premium calculated by the primary insurer using their 1996 rates for only that portion of the tail covering claims-made periods prior to the expiration of the 1996 coverage (See Example 5). A surcharge must be paid for tails written for claims-made policies with retro dates and periods of coverage for which a surcharge based on 1996 and prior years' surcharge rates has been paid even if the carrier offers the primary tail at no charge. For claims-made policies with retro dates for periods for which a surcharge or assessment based on 1997 and subsequent years' surcharge or assessment rates has been paid to Mcare, there is no surcharge or assessment due for the tail (See Example 6).

# Example 5:

# Claims-made Policy: 7/1/95 - 7/1/96 Claims-made Policy: 7/1/96 - 7/1/97 Claims-made Policy: 7/1/97 - 7/1/98 Claims-made Policy: 7/1/98 - 7/1/99 Tail Policy: 7/1/95 - 7/1/99

This Health Care Provider retiring on 7/1/99 would owe a surcharge equivalent to 164% of what he/she would have been charged for tail coverage for the period 7/1/95 -7/1/97.

# Example 6:

Claims-made Policy: 7/1/01 - 7/1/02
Claims-made Policy: 7/1/02 - 7/1/03
Tail Policy: 7/1/01 - 7/1/03

This Health Care Provider retiring on 7/1/03 would owe no surcharge for tail coverage.

<u>Note</u>: For Primary insurers Who Did Not Have Approved Rates In Pennsylvania Prior To 1997, Tail Should Be Calculated By Using The 1996 Rates Of **PMSLIC** (For Physicians, Podiatrists, Certified Nurse Midwives, Professional Corporations & Birth Centers) and **PHICO** (For Hospitals, Nursing Homes & Primary Health Centers). The **PMSLIC** and **PHICO** Tail Rates Are Available On our Website at <a href="https://www.insurance.pa.gov">www.insurance.pa.gov</a> (Click on link to "Mcare").

Mcare recognizes two types of extended reporting period coverage. Primary insurers must report on Form e-216 a policy type of "ERP" for tail coverage that is an endorsement to the last claims-made policy or "SAT" for tail coverage that is stand-alone tail.

- "ERP" EXTENDED REPORTING ENDORSEMENT. Extended reporting endorsements shall be treated as endorsements to the last underlying claims-made policy that was properly reported to Mcare. Mcare's limits of liability are clearly established pursuant to Act 13 of 2002. A separate aggregate limit for tail endorsements does not exist. Instead, extended reporting endorsements share the aggregate limit of the last properly reported claims-made policy.
- "SAT" STAND-ALONE TAIL. Stand-alone tail coverage is written as a completely separate policy with separate limits. Generally, a primary insurer other than the primary insurer of record for the last claims-made policy will underwrite this type of tail policy.

### SECTION VII. JUA DEFINITIONS

The definitions supplied in this Section are in accordance with the Pennsylvania Professional Liability Joint Underwriting Association ("JUA"). When completing the necessary forms and/or worksheets, it is important that you keep the following definitions in mind:

### 1. Beds

The number of beds equals the daily average number of occupied beds, cribs and bassinets used for patients during the previous policy period. The unit of exposure is each bed, computed by dividing the sum of the daily numbers of beds, cribs and bassinets used for patients for each day of the policy period, by the number of days in such period.

# 2. Convalescent Facilities

Convalescent Facilities are free-standing facilities which provide skilled nursing care and treatment for patients requiring continuous health care but do not provide any hospital services (such as surgery) and 50% or more of their patients are under 65.

### 3. Extended Care

All beds located within a hospital, licensed by the state and utilized for patients requiring either skilled nursing care or the supervision of skilled nursing care on a continuous and extended basis.

### 4. Health Institutions

Health Institutions are facilities that provide non-surgical medical treatment other than as described under Mental Health/Mental Rehabilitation.

# 5. Home Health Care

Home Health Care Services are organizations which provide nursing, physical therapy, housekeeping and related services to patients at their residences.

# 6. Hospital

Hospitals are facilities treating all general or special medical and surgical cases, including sanitariums with surgical operating room facilities.

# 7. Mental Health/Mental Rehabilitation

Mental Health and Mental Rehabilitation are facilities that provide non-surgical medical intervention for:

- a. Short term crisis stabilization for mental health and substance abuse; and
- b. Long-term mental health rehabilitation.

This includes facilities that assist individuals to develop or improve task and rolerelated skills, and social and environmental supports needed to perform as successfully and independently as possible at home, family, school, work, socialization, recreations and other community living roles and environments.

# 8. Outpatient Surgical

Outpatient Surgical Facilities are facilities that provide surgical procedures on an outpatient (same day) basis. Beds are used primarily for recovery purposes, and overnight stays, if any, are the exception.

# 9. Primary Health Center

Primary Health Center means a community-based, non-profit corporation meeting standards prescribed by the Department of Health which provides preventive, diagnostic, therapeutic, and basic emergency health care by licensed practitioners who are employees of the corporation or under contract to the corporation.

# **10. Skilled Nursing Facilities**

Skilled Nursing Facilities are freestanding facilities which provide the same service as a Convalescent Facility, except that 50% or more of their patients are over 65.

# 11. Visits

The number of visits equals the total number of visits to the institution (regardless of the number of visits to particular departments within such institution) by outpatients (patients not receiving bed and board services), during the previous policy period. The unit of exposure is each 100 visits.

# SECTION VIII. FORM e-216 CHECKLIST

# Checklist - Finalizing Your Submission

- Are you using the correct e-216 year? (e-216 year = rates used)
- License numbers? (www.licensepa.state.pa.us)

  Have MT/OT's changed to MD/OS's?

  Have they been validated for accuracy?
- ✓ Have specialties, classes & territories changed from last year?
- ✓ Are related license numbers placed in Cell B4 or Column V?

  Are they correct?? (BC#, GP#, HS#, MC #, NC#, PC#)
- ✓ Do all pages of the e-216 submission have the same date for this submission/check in upper left-hand corner of Form 216?
- ✓ Does the Assessment Total (in blue box) equal the total of each 216?
- ✓ Do you have a cover letter?

Have you summarized the accounting information? (i.e., assessment totals, check amount, credit balance information) Are there any unique situations for HCPs?

- Have you included all applicable worksheets or Articles of Incorporation?

  Experience modification letter & hospital roster? (Hospital only)
- ✓ Slots (Hospital only)

Are the specialties eligible to be slot rated?
At renewal, do the FTEs add up to a whole number for each slot?

Have you e-mailed your e-216 to the remittance e-mail address and mailed the hardcopy? (E-mail address: ra-in-remittance@state.pa.us)

Is the format of the Subject Line correct?

# SECTION IX. LIST OF EXHIBITS

EXHIBIT#	TITLE	<u>DESCRIPTION</u>	PAGE#
EXHIBIT 1	RATES for Physicians, Surgeons, Podiatrists and Certified Nurse Midwives	Rates by Territory & Classification	33
EXHIBIT 2	RATES for Hospitals, Nursing Homes and Primary Health Centers	Rates by Territory & Exposure Type	34
EXHIBIT 3	SPECIALTY CLASSIFICATION CODES for Physicians, Surgeons, and Other Health Care Providers (JUA)	Lists Specialty Code Descriptions by Classifications	35
EXHIBIT 4	REMITTANCE ADVICE FORM e-216 Electronic form available on our website www.insurance.pa.gov Exhibit 4 – Electronic Remittance Advice Form e-216 Tab "e-216"	Required Form to Report all Coverage and Financial Transactions	45
EXHIBIT 4A	NONPARTICIPATING TRANSMITTAL FORM 316 Electronic form available on our website www.insurance.pa.gov  Exhibit 4 – Electronic Remittance Advice Form e-216 Tab "316"	Form Used by Carriers to Report Coverage Provided to Non- Participating Health Care Providers	46
EXHIBIT 5	WORKSHEET for Partnerships, Professional Associations and Professional Corporations  Electronic form available on our website www.insurance.pa.gov  Exhibit 4 – Electronic Remittance Advice Form e-216  Tab "Corp WS"	Rates by Individual Health Care Providers Policy Information	47
EXHIBIT 6	WORKSHEET for Hospitals Electronic form available on our website www.insurance.pa.gov  Exhibit 4 - Electronic Remittance Advice Form e-216 Tab "Hosp WS"	Rates for Bed and Visit Counts by Exposure Type & Territory	48
EXHIBIT 6A	HOSPITAL ROSTER for Hospitals Electronic form available on our website www.insurance.pa.gov  Exhibit 4 – Electronic Remittance Advice Form e-216 Tab "Hosp. Roster"	List of Health Care Providers and Eligible Entities Covered	49
EXHIBIT 7	WORKSHEET for Nursing Homes Electronic form available on our website www.insurance.pa.gov  Exhibit 4 – Electronic Remittance Advice Form e-216 Tab "NC WS"	Rates for Bed Counts by Exposure Type & Territory	50
EXHIBIT 8	WORKSHEET for Primary Health Centers Electronic form available on our website www.insurance.pa.gov  Exhibit 4 – Electronic Remittance Advice Form e-216 Tab "PHC WS"	Rates for Visit Counts by Exposure Type & Territory	51

EXHIBIT 9	WORKSHEET for Birth Centers Electronic form available on our website www.insurance.pa.gov	Rates by Individual Health Care Providers Policy Information	52
	Exhibit 4 – Electronic Remittance Advice Form e-216 Tab "BC WS"		
EXHIBIT 10	COUNTY CODE LIST	Lists all County Codes & Territory Distribution	53

# Exhibit 1 Year 2010

#### 21%

# Physicians, Surgeons, Podiatrists, and Certified Nurse Midwives

Prevailing Primary Premium / Assessment

Class	Territ	ory 1	Terri	tory 2	Terri	tory 3	Territ	ory 4	Territ	ory 5	Territ	tory 6	
	PPP	Assess	PPP	Assess	PPP	Assess	PPP	Assess	PPP	Assess	PPP	Assess	
005	6,468	1,358	2,911	611	3,365	707	4,379	920	5,201	1,092	3,933	826	005
006	8,632	1,813	3,702	777	4,201	882	5,515	1,158	6,634	1,393	5,233	1,099	006
007	18,779	3,944	7,896	1,658	9,347	1,963	11,705	2,458	14,245	2,991	11,161	2,344	007
010	12,945	2,718	5,563	1,168	6,547	1,375	8,146	1,711	9,869	2,072	7,777	1,633	010
011	15,465	3,248	6,564	1,378	7,448	1,564	9,684	2,034	11,759	2,469	9,239	1,940	011
012	30,789	6,466	12,700	2,667	15,112	3,174	19,031	3,997	23,252	4,883	18,127	3,807	012
015	23,343	4,902	9,722	2,042	11,538	2,423	14,489	3,043	17,667	3,710	13,808	2,900	015
017	29,018	6,094	11,992	2,518	14,262	2,995	17,951	3,770	21,924	4,604	17,100	3,591	017
020	32,219	6,766	13,272	2,787	15,798	3,318	19,903	4,180	24,324	5,108	18,956	3,981	020
022	38,666	8,120	15,851	3,329	18,893	3,968	23,836	5,006	29,160	6,124	22,696	4,766	022
025	33,558	7,047	13,808	2,900	16,441	3,453	20,720	4,351	25,329	5,319	19,733	4,144	025
030	40,596	8,525	16,623	3,491	19,819	4,162	25,013	5,253	30,607	6,427	23,815	5,001	030
035	55,897	11,738	22,743	4,776	27,164	5,704	34,347	7,213	42,083	8,837	32,689	6,865	035
050	55,647	11,686	22,643	4,755	27,044	5,679	34,195	7,181	41,895	8,798	32,544	6,834	050
060	69,291	14,551	28,101	5,901	33,593	7,055	42,517	8,929	52,128	10,947	40,458	8,496	060
070	107,180	22,508	43,256	9,084	51,780	10,874	65,630	13,782	80,545	16,914	62,433	13,111	070
080	119,484	25,092	48,178	10,117	57,686	12,114	73,135	15,358	89,773	18,852	69,570	14,610	080
090	81,436	17,102	32,959	6,921	39,423	8,279	49,926	10,484	61,237	12,860	47,502	9,975	090
100	188,633	39,613	75,838	15,926	90,877	19,084	115,316	24,216	141,635	29,743	109,676	23,032	100
120	6,294	1,322	2,895	608	3,286	690	4,089	859	4,880	1,025	3,919	823	120
130	31,651	6,647	13,045	2,739	15,526	3,260	19,557	4,107	23,899	5,019	18,627	3,912	130
900	32,537	6,833	13,399	2,814	15,951	3,350	20,097	4,220	24,563	5,158	19,140	4,019	900

Certified Nurse Midwife = 900 80116

Podiatrist Non-surgical = 120 80993

Podiatrist Surgical = 130 80994

Territory 1 = Philadelphia (51)

Territory 5 = Delaware (23)

Territory 2 = Remainder of State (01, 04-06, 08, 10-14, 16-18, 21, 24, 27-32, 34, 36, 38, 41, 42, 44, 47, 49, 50, 52, 53, 55-62, 64, 66, 67)

Territory 3 = Allegheny (02), Armstrong (03), Jefferson (33), Washington (63), Westmoreland (65)

Territory 4 = Bucks (09), Chester (15), Fayette (26), Montgomery (46)

Territory 6 = Blair (07), Columbia (19), Crawford (20), Dauphin (22), Erie (25), Lackawanna (35), Lawrence (37), Lehigh (39) Luzerne (40), Mercer (43), Monroe (45), Northampton (48), Schuylkill (54)

# **EXHIBIT 2**

# Year 2010 Prevailing Primary Premiums Rates for Hospitals, Nursing Homes and Primary Health Centers

EXPOSURE BASE	EXPOSURE TYPE***	RATE	RATE	RATE	RATE
			Terri	tory	
	HOSPITALS	1	2	3	4
Per Occ Bed	Hospital (Acute Care)	7848.48	3484.72	4363.75	6977.31
Per Occ Bed	Mental Health/Mental Rehabilitation	3927.60	1743.86	2183.74	3491.63
Per Occ Bed	Extended Care	349.42	155.13	194.27	310.62
Per Occ Bed	Outpatient Surgical	7848.48	3484.72	4363.75	6977.31
Per Occ Bed	Health Institution	1572.39	698.14	874.25	1397.84
Per 100 Visits	Emergency	784.52	348.33	436.19	697.44
Per 100 Visits	Other	313.81	139.34	174.48	278.99
Per 100 Visits	Mental Health/Mental Rehabilitation	196.14	87.08	109.03	174.35
Per 100 Visits	Extended Care	17.42	7.74	9.67	15.50
Per 100 Visits	Outpatient Surgical	784.52	348.33	436.19	697.44
Per 100 Visits	Health Institution	117.66	52.25	65.43	104.61
Per 100 Visits	Home Health Care	196.14	87.08	109.03	174.35
	NURSING HOMES				
Per Occupied Bed	Convalescent	533.69	236.96	296.74	474.46
Per Occupied Bed	Skilled Nursing	439.51	195.15	244.38	390.74
	PRIMARY HEALTH CENTERS				
Per 100 Visits	Emergency	771.99	342.75	429.23	686.29
Per 100 Visits	Other	308.80	137.09	171.69	274.52
Per 100 Visits	Mental Health/Mental Rehabilitation	193.01	85.71	107.32	171.61
Per 100 Visits	Outpatient Surgical	771.99	342.75	429.23	686.29
Per 100 Visits	Home Health Care	193.01	85.71	107.32	171.61

Territory 1: Delaware (23), Philadelphia (51)

Territory 2: Remainder of State

Territory 3: Allegheny (02), Crawford (20), Erie (25), Lackawanna (35), Lawrence (37), Luzerne (40), Mercer (43)

Territory 4: Bucks (09), Chester (15), Montgomery (46)

# **EXHIBIT 3**

# SPECIALTY CLASSIFICATION CODES FOR PHYSICIANS, SURGEONS AND OTHER HEALTH CARE PROVIDERS (JUA)

# Please take note of the following additions to JUA classes for 2010:

Physicians - No Surgery	005
Physicians - Surgeons-Specialists	017
Physicians - Surgeons-Specialists	025

# Please take note of the following additions to JUA medical specialties for 2010:

Physicians Not Otherwise Classified – No Surgery (NOC)	00599
Physicians Not Otherwise Classified – Excluding Major Surgery (NOC)	01799
Physicians Not Otherwise Classified – Excluding Major Surgery (NOC)	02599

# Please take note of the following changes to JUA medical specialties for 2010:

	<b>2009</b> changed to	<u>2010</u>
Administrative Medicine – No Surgery	00634	00534
Hematology – No Surgery	00608	00508
Pharmacology – Clinical	00682	00582
Physicians – Practice Limited to Acupuncture	00637	00537
(other than acupuncture anesthesia)		
Utilization Review	00656	00556
Nephrology – No Surgery	00742	01142
Nuclear Medicine – No Surgery	01049	00649
Occupational Medicine – Including MRO or	01034	00624
Employment Physicals		
Orthopedics – No Surgery	01013	00613
Ophthalmology – Surgery	02055	01755
Infectious Diseases – Excluding Major Surgery	02040	02540
Neurology – Excluding Major Surgery	02011	02511
Cardiology – Including Right Heart or Left	03022	02223
Heart Catheterization		

# CLASS 005 PHYSICIANS - NO SURGERY

This classification generally applies to specialists hereafter listed who do not perform obstetrical procedures or surgery (other than incision of boils and superficial abscesses or suturing of skin and superficial fascia), who do not assist in surgical procedures, and who do not perform any of the procedures determined to be extra-hazardous by the Association.

JUA Codes	SPECIALTY DESCRIPTION
00534	Administrative Medicine – No Surgery
00508	Hematology – No Surgery
00582	Pharmacology – Clinical
00537	Physicians – Practice limited to Acupuncture (other than acupuncture anesthesia)
00556	Utilization Review
00599	Physicians Not Otherwise Classified – No Surgery (NOC)

# CLASS 006 PHYSICIANS - NO SURGERY

This classification generally applies to specialists hereafter listed who do not perform obstetrical procedures or surgery (other than incision of boils and superficial abscesses or suturing of skin and superficial fascia), who do not assist in surgical procedures, and who do not perform any of the procedures determined to be extra-hazardous by the Association.

JUA	
CODES	SPECIALTY DESCRIPTION
	*
00689	Aerospace Medicine
00602	Allergy/Immunology – No Surgery
00688	Independent Medical Examiner
00609	Industrial/Occupational Medicine – No Surgery
00687	Laryngology – No Surgery
00649	Nuclear Medicine – No Surgery
00685	Nutrition
00624	Occupational Medicine – Including MRO or Employment Physicals
00612	Ophthalmology – No Surgery
00613	Orthopedics – No Surgery
00665	Otolaryngology or Otorhinolaryngology – No Surgery
00684	Otology – No Surgery
00617	Preventive Medicine – No Surgery
00618	Proctology – No Surgery
00619	Psychiatry – No Surgery, including Psychoanalysts who treat physical ailments, perform electro- convulsive procedures or employ extensive drug therapy.
00650	Psychoanalysts who do not treat physical ailments do not perform electro-convulsive procedures and whose use of medication is minimal in order to support the analytic treatment and is never the primary or sole form of treatment shall be eligible for this classification. Except, practitioners of this medical specialty are ineligible for this classification if 25% or more of their patients receive medication.
00621	Rehabilitation/Physiatry – No Surgery
00645	Rheumatology – No Surgery
00681	Rhinology – No Surgery
00623	Urology – No Surgery
00699	Physicians Not Otherwise Classified – No Surgery (NOC)

### **CLASS 007 Physicians - No Surgery**

This classification generally applies to specialists hereafter listed who do not perform obstetrical procedures or surgery (other than incision of boils and superficial abscesses or suturing of skin and superficial fascia), who do not assist in surgical procedures, and who do not perform any of the procedures determined to be extra-hazardous by the Association.

JUA		
CODES	SPECIALTY DESCRIPTION	
00758	Hematology/Oncology – No Surgery	
00786	Neoplastic Diseases – No Surgery	
00743	Oncology – No Surgery	
00715	Pathology – No Surgery	
00799	Physicians Not Otherwise Classified – No Surgery (NOC)	

#### CLASS 010 PHYSICIANS - NO SURGERY

This classification generally applies to specialists hereafter listed who do not perform obstetrical procedures or surgery (other than incision of boils and superficial abscesses or suturing of skin and superficial fascia), who do not assist in surgical procedures, and who do not perform any of the procedures determined to be extra-hazardous by the Association.

SPECIALTY DESCRIPTION
Bariatrics – No Surgery
Dermatology – Excluding Major Surgery
Endocrinology – No Surgery
Geriatrics – No Surgery
Gynecology – No Surgery
Pediatrics – No Surgery
Physicians – Practice limited to Hair Transplants (Plug or Flap Technique
or Split Mini Grafts)
Psychosomatic Medicine
Public Health – No Surgery
Radiation Oncology excluding Deep Radiation – No Surgery
Reproductive Endocrinology – No Surgery – No Obstetrical Delivery
Sports Medicine – No Surgery
Physicians Not Otherwise Classified – No Surgery (NOC)

#### CLASS 011 PHYSICIANS - NO SURGERY

This classification generally applies to specialists hereafter listed who do not perform obstetrical procedures or surgery (other than incision of boils and superficial abscesses or suturing of skin and superficial fascia), who do not assist in surgical procedures, and who do not perform any of the procedures determined to be extra-hazardous by the Association.

JUA CODES	SPECIALTY DESCRIPTION	
01142	Nephrology – No Surgery	
01144	Pulmonary Medicine – No Surgery	
01199	Physicians Not Otherwise Classified – No Surgery (NOC)	

#### CLASS 012 Physicians - No Surgery

This classification generally applies to specialists hereafter listed who do not perform obstetrical procedures or surgery (other than incision of boils and superficial abscesses or suturing of skin and superficial fascia), who do not assist in surgical procedures, and who do not perform any of the procedures determined to be extra-hazardous by the Association.

JUA CODES	SPECIALTY DESCRIPTION	
01206	Gastroenterology – No Surgery	
01253	Radiology excluding Deep Radiation – No Surgery	
01299	Physicians Not Otherwise Classified – No Surgery (NOC)	

### CLASS 015 PHYSICIANS - NO SURGERY

This classification applies to specialists hereafter listed who do not perform obstetrical procedures or surgery (other than incision of boils and superficial abscesses or suturing of skin and superficial fascia), who do not assist in surgical procedures, and who do not perform any of the procedures determined to be extra-hazardous by the Association.

JUA	
CODES	SPECIALTY DESCRIPTION
01582	Anesthesiology – Pain Management only– No Surgery
01520	General or Family Practice – No Surgery
01522	Hospitalist – No Surgery
01540	Infectious Diseases – No Surgery
01589	Intensive Care Medicine
01510	Internal Medicine – No Surgery
01541	Neonatology – No Surgery
01559	Radiation Oncology including Deep Radiation – No Surgery
01599	Physicians Not Otherwise Classified – No Surgery (NOC)

### CLASS 017 Physicians - Surgeons-Specialists

This classification generally applies to specialists hereafter listed who perform minor surgery; who perform extra-hazardous medical techniques as determined by the Association; or who assist in major surgery on their own patients.

JUA Codes	SPECIALTY DESCRIPTION
01755	Ophthalmology – Surgery
01799	Physicians Not Otherwise Classified – Excluding Major Surgery (NOC)

### **CLASS 020 Physicians - Surgeons-Specialists**

This classification generally applies to specialists hereafter listed who perform minor surgery; who perform extra-hazardous medical techniques as determined by the Association; or who assist in major surgery on their own patients.

Allergy – Excluding Major Surgery Anesthesiology – Other than Pain Management only – Excluding Major Surgery Cardiology – No Surgery or Excluding Major Surgery – No Catheterization other than Swan-Ganz Endocrinology – Excluding Major Surgery Coology Gastroenterology – Excluding Major Surgery Coology – Coolo	JUA	
Anesthesiology – Other than Pain Management only – Excluding Major Surgery Cardiology – No Surgery or Excluding Major Surgery – No Catheterization other than Swan-Ganz Endocrinology – Excluding Major Surgery Gastroenterology – Excluding Major Surgery Geriatrics – Excluding Major Surgery Gynecology – Excluding Major Surgery Hematology – Excluding Major Surgery Neoplastic Diseases – Excluding Major Surgery Neoplastic Diseases – Excluding Major Surgery Nephrology – Excluding Major Surgery Nuclear Medicine – Excluding Major Surgery Obstetrics – Excluding Major Surgery Obstetrics – Excluding Major Surgery Cotology – Excluding Major Surgery Cot	CODES	SPECIALTY DESCRIPTION
Anesthesiology – Other than Pain Management only – Excluding Major Surgery Cardiology – No Surgery or Excluding Major Surgery – No Catheterization other than Swan-Ganz Endocrinology – Excluding Major Surgery Gastroenterology – Excluding Major Surgery Geriatrics – Excluding Major Surgery Gynecology – Excluding Major Surgery Hematology – Excluding Major Surgery Neoplastic Diseases – Excluding Major Surgery Neoplastic Diseases – Excluding Major Surgery Nephrology – Excluding Major Surgery Obstetrics – Excluding Major Surgery Oncology – Excluding Major Surgery Otology – Excluding Major Surgery Pathology – Excluding Major Surgery Pediatrics – Excluding Major Surgery Pediatrics – Excluding Major Surgery Preventive Medicine – Excluding Major Surgery Preventive Medicine – Excluding Major Surgery Proctology – Excluding Major Surgery Proctology – Excluding Major Surgery Proctology – Excluding Major Surgery Pulmonary Medicine – Excluding Major Surgery Radiology including Deep Radiation – No Surgery Reproductive Endocrinology – Excluding Major Surgery Reproductive Endocrinology – Excluding Major Surgery Reproductive Endocrinology – Excluding Major Surgery – No Obstetrical Delivery	02002	Allergy – Excluding Major Surgery
Cardiology – No Surgery or Excluding Major Surgery – No Catheterization other than Swan-Ganz Endocrinology – Excluding Major Surgery Gastroenterology – Excluding Major Surgery Cook Coriatrics – Excluding Major Surgery Cook Coriatrical Medicine – Excluding Major Surgery Cook Coriatrical Medicine – Excluding Major Surgery Cook Cook Cook Cook Cook Cook Cook Coo	02083	
Endocrinology – Excluding Major Surgery Gastroenterology – Excluding Major Surgery Gastroenterology – Excluding Major Surgery Gord Gynecology – Excluding Major Surgery Hematology – Excluding Major Surgery Hematology – Excluding Major Surgery Industrial Medicine – Excluding Major Surgery Neoplastic Diseases – Excluding Major Surgery Nephrology – Excluding Major Surgery Nuclear Medicine – Excluding Major Surgery Obstetrics – Excluding Major Surgery Obstetrics – Excluding Major Surgery Obstetrics/Gynecology, No Obstetrical Delivery – Excluding Major Surgery Oncology – Excluding Major Surgery Onthopedics – Excluding Major Surgery Otolaryngology/Otorhinolaryngology – Excluding Major Surgery Otology – Excluding Major Surgery Otology – Excluding Major Surgery Pathology – Excluding Major Surgery Pediatrics – Excluding Major Surgery Pediatrics – Excluding Major Surgery Preventive Medicine – Excluding Major Surgery Preventive Medicine – Excluding Major Surgery Proctology – Excluding Major Surgery Psychiatry – Excluding Major Surgery Pulmonary Medicine – Excluding Major Surgery Pulmonary Medicine – No Surgery Pulmonary Medicine – No Surgery Radiology including Deep Radiation – No Surgery Reproductive Endocrinology – Excluding Major Surgery Reproductive Endocrinology – Excluding Major Surgery	02022	
Gastroenterology – Excluding Major Surgery Goriatrics – Excluding Major Surgery Hematology – Excluding Major Surgery Hematology – Excluding Major Surgery Hematology – Excluding Major Surgery Industrial Medicine – Excluding Major Surgery Neoplastic Diseases – Excluding Major Surgery Nephrology – Excluding Major Surgery Nuclear Medicine – Excluding Major Surgery Obstetrics – Excluding Major Surgery Obstetrics/Gynecology, No Obstetrical Delivery – Excluding Major Surgery Obstetrics/Gynecology, No Obstetrical Delivery – Excluding Major Surgery Oncology – Excluding Major Surgery Otolaryngology/Otorhinolaryngology – Excluding Major Surgery Otology – Excluding Major Surgery Otology – Excluding Major Surgery Pathology – Excluding Major Surgery Pediatrics – Excluding Major Surgery Pediatrics – Excluding Major Surgery Preventive Medicine – Excluding Major Surgery Preventive Medicine – Excluding Major Surgery Psychiatry – Excluding Major Surgery Psychiatry – Excluding Major Surgery Pulmonary Medicine – Excluding Major Surgery Pulmonary Medicine – No Surgery Bronchoscopy Radiology including Deep Radiation – No Surgery Reproductive Endocrinology – Excluding Major Surgery Reproductive Endocrinology – Excluding Major Surgery	02037	
Geriatrics – Excluding Major Surgery Gynecology – Excluding Major Surgery Hematology – Excluding Major Surgery Industrial Medicine – Excluding Major Surgery Neoplastic Diseases – Excluding Major Surgery Nephrology – Excluding Major Surgery Nuclear Medicine – Excluding Major Surgery Nuclear Medicine – Excluding Major Surgery Obstetrics – Excluding Major Surgery Obstetrics – Excluding Major Surgery Obstetrics/Gynecology, No Obstetrical Delivery – Excluding Major Surgery Oncology – Excluding Major Surgery Otology – Excluding Major Surgery Otolaryngology/Otorhinolaryngology – Excluding Major Surgery Otology – Excluding Major Surgery Otology – Excluding Major Surgery Pathology – Excluding Major Surgery Pediatrics – Excluding Major Surgery Preventive Medicine – Excluding Major Surgery Preventive Medicine – Excluding Major Surgery Preventive Medicine – Excluding Major Surgery Pullic Health – Excluding Major Surgery Pullic Health – Excluding Major Surgery Pullmonary Medicine – Excluding Major Surgery Pulmonary Medicine – Excluding Major Surgery Rehabilitation/Physiatry – Excluding Major Surgery Rehabilitation/Physiatry – Excluding Major Surgery Reproductive Endocrinology – Excluding Major Surgery	02006	
Gynecology – Excluding Major Surgery Hematology – Excluding Major Surgery Industrial Medicine – Excluding Major Surgery Neoplastic Diseases – Excluding Major Surgery Neoplastic Diseases – Excluding Major Surgery Nephrology – Excluding Major Surgery Nuclear Medicine – Excluding Major Surgery Obstetrics – Excluding Major Surgery Obstetrics – Excluding Major Surgery Obstetrics/Gynecology, No Obstetrical Delivery – Excluding Major Surgery Oncology – Excluding Major Surgery Orthopedics – Excluding Major Surgery Otolaryngology/Otorhinolaryngology – Excluding Major Surgery Otology – Excluding Major Surgery Otology – Excluding Major Surgery Pathology – Excluding Major Surgery Pediatrics – Excluding Major Surgery Preventive Medicine – Excluding Major Surgery Preventive Medicine – Excluding Major Surgery Psychiatry – Excluding Major Surgery Pulmonary Medicine – Excluding Major Surgery Pulmonary Medicine – No Surgery Excluding Major Surgery Radiology including Deep Radiation – No Surgery Rehabilitation/Physiatry – Excluding Major Surgery Reproductive Endocrinology – Excluding Major Surgery	02038	
Hematology – Excluding Major Surgery Industrial Medicine – Excluding Major Surgery Neoplastic Diseases – Excluding Major Surgery Nephrology – Excluding Major Surgery Nephrology – Excluding Major Surgery Nuclear Medicine – Excluding Major Surgery Obstetrics – Excluding Major Surgery Obstetrics – Excluding Major Surgery Obstetrics/Gynecology, No Obstetrical Delivery – Excluding Major Surgery Oncology – Excluding Major Surgery Orthopedics – Excluding Major Surgery Otolaryngology/Otorhinolaryngology – Excluding Major Surgery Otology – Excluding Major Surgery Otology – Excluding Major Surgery Pathology – Excluding Major Surgery Pediatrics – Excluding Major Surgery Preventive Medicine – Excluding Major Surgery Preventive Medicine – Excluding Major Surgery Psychiatry – Excluding Major Surgery Public Health – Excluding Major Surgery Pulmonary Medicine – Excluding Major Surgery Pulmonary Medicine – No Surgery except Bronchoscopy Radiology including Deep Radiation – No Surgery Rehabilitation/Physiatry – Excluding Major Surgery Reproductive Endocrinology – Excluding Major Surgery	02007	
Industrial Medicine – Excluding Major Surgery Neoplastic Diseases – Excluding Major Surgery Nephrology – Excluding Major Surgery Nuclear Medicine – Excluding Major Surgery Obstetrics – Excluding Major Surgery Obstetrics/Gynecology, No Obstetrical Delivery – Excluding Major Surgery Oncology – Excluding Major Surgery Oncology – Excluding Major Surgery Otolaryngology/Otorhinolaryngology – Excluding Major Surgery Otology – Excluding Major Surgery Otology – Excluding Major Surgery Pathology – Excluding Major Surgery Pediatrics – Excluding Major Surgery Preventive Medicine – Excluding Major Surgery Preventive Medicine – Excluding Major Surgery Proctology – Excluding Major Surgery Public Health – Excluding Major Surgery Pulmonary Medicine – Excluding Major Surgery Pulmonary Medicine – No Surgery except Bronchoscopy Radiology including Deep Radiation – No Surgery Rehabilitation/Physiatry – Excluding Major Surgery Reproductive Endocrinology – Excluding Major Surgery – No Obstetrical Delivery	02008	
Neoplastic Diseases – Excluding Major Surgery Nephrology – Excluding Major Surgery Obstetrics – Excluding Major Surgery Obstetrics – Excluding Major Surgery Obstetrics/Gynecology, No Obstetrical Delivery – Excluding Major Surgery Octor of Octology – Excluding Major Surgery Otology – Excluding Major Surgery Pathology – Excluding Major Surgery Pediatrics – Excluding Major Surgery Preventive Medicine – Excluding Major Surgery Proctology – Excluding Major Surgery Pullic Health – Excluding Major Surgery Pulmonary Medicine – Excluding Major Surgery Pulmonary Medicine – No Surgery except Bronchoscopy Radiology including Deep Radiation – No Surgery Rehabilitation/Physiatry – Excluding Major Surgery Reproductive Endocrinology – Excluding Major Surgery – No Obstetrical Delivery	02009	
Nephrology – Excluding Major Surgery  Obstetrics – Excluding Major Surgery  Obstetrics – Excluding Major Surgery  Obstetrics/Gynecology, No Obstetrical Delivery – Excluding Major Surgery  Oncology – Excluding Major Surgery  Onthopedics – Excluding Major Surgery  Otolaryngology/Otorhinolaryngology – Excluding Major Surgery  Otology – Excluding Major Surgery  Otology – Excluding Major Surgery  Pathology – Excluding Major Surgery  Pediatrics – Excluding Major Surgery  Preventive Medicine – Excluding Major Surgery  Proctology – Excluding Major Surgery  Polla Proctology – Excluding Major Surgery  Pulmonary Medicine – Excluding Major Surgery  Pulmonary Medicine – Excluding Major Surgery  Pulmonary Medicine – No Surgery except Bronchoscopy  Radiology including Deep Radiation – No Surgery  Rehabilitation/Physiatry – Excluding Major Surgery  Reproductive Endocrinology – Excluding Major Surgery  Reproductive Endocrinology – Excluding Major Surgery  Reproductive Endocrinology – Excluding Major Surgery	02089	
Nuclear Medicine – Excluding Major Surgery Obstetrics – Excluding Major Surgery Obstetrics/Gynecology, No Obstetrical Delivery – Excluding Major Surgery Oncology – Excluding Major Surgery Orthopedics – Excluding Major Surgery Otolaryngology/Otorhinolaryngology – Excluding Major Surgery Otology – Excluding Major Surgery Otology – Excluding Major Surgery Pathology – Excluding Major Surgery Pediatrics – Excluding Major Surgery Preventive Medicine – Excluding Major Surgery Preventive Medicine – Excluding Major Surgery Psychiatry – Excluding Major Surgery Psychiatry – Excluding Major Surgery Pulmonary Medicine – Excluding Major Surgery Pulmonary Medicine – Excluding Major Surgery Radiology including Deep Radiation – No Surgery Rehabilitation/Physiatry – Excluding Major Surgery Reproductive Endocrinology – Excluding Major Surgery	02042	
Obstetrics/Gynecology, No Obstetrical Delivery – Excluding Major Surgery Oncology – Excluding Major Surgery Orthopedics – Excluding Major Surgery Otology – Excluding Major Surgery Otology – Excluding Major Surgery Otology – Excluding Major Surgery Pathology – Excluding Major Surgery Pediatrics – Excluding Major Surgery Preventive Medicine – Excluding Major Surgery Proctology – Excluding Major Surgery Proctology – Excluding Major Surgery Psychiatry – Excluding Major Surgery Psychiatry – Excluding Major Surgery Pulmonary Medicine – Excluding Major Surgery Pulmonary Medicine – Excluding Major Surgery Radiology including Deep Radiation – No Surgery Rehabilitation/Physiatry – Excluding Major Surgery Reproductive Endocrinology – Excluding Major Surgery	02049	
Oncology – Excluding Major Surgery Orthopedics – Excluding Major Surgery Otology – Excluding Major Surgery Otology – Excluding Major Surgery Otology – Excluding Major Surgery Pathology – Excluding Major Surgery Pediatrics – Excluding Major Surgery Preventive Medicine – Excluding Major Surgery Preventive Medicine – Excluding Major Surgery Proctology – Excluding Major Surgery Psychiatry – Excluding Major Surgery Public Health – Excluding Major Surgery Pulmonary Medicine – Excluding Major Surgery Pulmonary Medicine – No Surgery except Bronchoscopy Radiology including Deep Radiation – No Surgery Rehabilitation/Physiatry – Excluding Major Surgery Reproductive Endocrinology – Excluding Major Surgery	02028	Obstetrics – Excluding Major Surgery
Oncology – Excluding Major Surgery Orthopedics – Excluding Major Surgery Otology – Excluding Major Surgery Otology – Excluding Major Surgery Otology – Excluding Major Surgery Pathology – Excluding Major Surgery Pediatrics – Excluding Major Surgery Preventive Medicine – Excluding Major Surgery Proctology – Excluding Major Surgery Pulmonary Medicine – Excluding Major Surgery Pulmonary Medicine – Excluding Major Surgery Radiology including Deep Radiation – No Surgery Rehabilitation/Physiatry – Excluding Major Surgery Reproductive Endocrinology – Excluding Major Surgery Reproductive Endocrinology – Excluding Major Surgery – No Obstetrical Delivery	02029	Obstetrics/Gynecology, No Obstetrical Delivery – Excluding Major Surgery
Otolaryngology/Otorhinolaryngology – Excluding Major Surgery Otology – Excluding Major Surgery Pathology – Excluding Major Surgery Pediatrics – Excluding Major Surgery Preventive Medicine – Excluding Major Surgery Proctology – Excluding Major Surgery Proctology – Excluding Major Surgery Psychiatry – Excluding Major Surgery Public Health – Excluding Major Surgery Pulmonary Medicine – Excluding Major Surgery Pulmonary Medicine – Excluding Major Surgery Radiology including Deep Radiation – No Surgery Rehabilitation/Physiatry – Excluding Major Surgery Reproductive Endocrinology – Excluding Major Surgery – No Obstetrical Delivery	02043	
Otology – Excluding Major Surgery  Otology – Excluding Major Surgery  Pathology – Excluding Major Surgery  Pediatrics – Excluding Major Surgery  Preventive Medicine – Excluding Major Surgery  Proctology – Excluding Major Surgery  Proctology – Excluding Major Surgery  Proctology – Excluding Major Surgery  Psychiatry – Excluding Major Surgery  Pullic Health – Excluding Major Surgery  Pulmonary Medicine – Excluding Major Surgery  Pulmonary Medicine – No Surgery except Bronchoscopy  Radiology including Deep Radiation – No Surgery  Rehabilitation/Physiatry – Excluding Major Surgery  Reproductive Endocrinology – Excluding Major Surgery – No Obstetrical Delivery	02013	Orthopedics – Excluding Major Surgery
Pathology – Excluding Major Surgery Pediatrics – Excluding Major Surgery Preventive Medicine – Excluding Major Surgery Proctology – Excluding Major Surgery Psychiatry – Excluding Major Surgery Public Health – Excluding Major Surgery Pulmonary Medicine – Excluding Major Surgery Pulmonary Medicine – No Surgery except Bronchoscopy Radiology including Deep Radiation – No Surgery Rehabilitation/Physiatry – Excluding Major Surgery Reproductive Endocrinology – Excluding Major Surgery – No Obstetrical Delivery	02065	· · · · · · · · · · · · · · · · · · ·
Pathology – Excluding Major Surgery Pediatrics – Excluding Major Surgery Preventive Medicine – Excluding Major Surgery Proctology – Excluding Major Surgery Psychiatry – Excluding Major Surgery Public Health – Excluding Major Surgery Pulmonary Medicine – Excluding Major Surgery Pulmonary Medicine – No Surgery except Bronchoscopy Radiology including Deep Radiation – No Surgery Rehabilitation/Physiatry – Excluding Major Surgery Reproductive Endocrinology – Excluding Major Surgery – No Obstetrical Delivery	02087	Otology – Excluding Major Surgery
Preventive Medicine – Excluding Major Surgery Proctology – Excluding Major Surgery Psychiatry – Excluding Major Surgery Pulmonary Medicine – Excluding Major Surgery Pulmonary Medicine – Excluding Major Surgery Pulmonary Medicine – No Surgery except Bronchoscopy Radiology including Deep Radiation – No Surgery Rehabilitation/Physiatry – Excluding Major Surgery Reproductive Endocrinology – Excluding Major Surgery – No Obstetrical Delivery	02015	
Proctology – Excluding Major Surgery Psychiatry – Excluding Major Surgery Public Health – Excluding Major Surgery Pulmonary Medicine – Excluding Major Surgery Pulmonary Medicine – No Surgery except Bronchoscopy Radiology including Deep Radiation – No Surgery Rehabilitation/Physiatry – Excluding Major Surgery Reproductive Endocrinology – Excluding Major Surgery – No Obstetrical Delivery	02016	Pediatrics – Excluding Major Surgery
Psychiatry – Excluding Major Surgery Public Health – Excluding Major Surgery Pulmonary Medicine – Excluding Major Surgery Pulmonary Medicine – No Surgery except Bronchoscopy Radiology including Deep Radiation – No Surgery Rehabilitation/Physiatry – Excluding Major Surgery Reproductive Endocrinology – Excluding Major Surgery – No Obstetrical Delivery	02017	Preventive Medicine – Excluding Major Surgery
Public Health – Excluding Major Surgery Pulmonary Medicine – Excluding Major Surgery Pulmonary Medicine – No Surgery except Bronchoscopy Radiology including Deep Radiation – No Surgery Rehabilitation/Physiatry – Excluding Major Surgery Reproductive Endocrinology – Excluding Major Surgery – No Obstetrical Delivery	02018	Proctology – Excluding Major Surgery
Pulmonary Medicine – Excluding Major Surgery Pulmonary Medicine – No Surgery except Bronchoscopy Radiology including Deep Radiation – No Surgery Rehabilitation/Physiatry – Excluding Major Surgery Reproductive Endocrinology – Excluding Major Surgery – No Obstetrical Delivery	02019	Psychiatry – Excluding Major Surgery
Pulmonary Medicine – No Surgery except Bronchoscopy Radiology including Deep Radiation – No Surgery Rehabilitation/Physiatry – Excluding Major Surgery Reproductive Endocrinology – Excluding Major Surgery – No Obstetrical Delivery	02020	Public Health – Excluding Major Surgery
Radiology including Deep Radiation – No Surgery Rehabilitation/Physiatry – Excluding Major Surgery Reproductive Endocrinology – Excluding Major Surgery – No Obstetrical Delivery	02044	Pulmonary Medicine – Excluding Major Surgery
2021 Rehabilitation/Physiatry – Excluding Major Surgery 2086 Reproductive Endocrinology – Excluding Major Surgery – No Obstetrical Delivery	02069	Pulmonary Medicine – No Surgery except Bronchoscopy
2021 Rehabilitation/Physiatry – Excluding Major Surgery 2086 Reproductive Endocrinology – Excluding Major Surgery – No Obstetrical Delivery	02053	Radiology including Deep Radiation – No Surgery
	02021	
	02086	
2085 Rhinology – Excluding Major Surgery	02085	Rhinology – Excluding Major Surgery
2023 Urology – Excluding Major Surgery	02023	Urology – Excluding Major Surgery
Class 020 continues on next page)	(Class 020	continues on next page)

02068	Wound Care Physician – Excluding Major Surgery
02099	Physicians Not Otherwise Classified – Excluding Major Surgery (NOC)

#### **CLASS 022 Physicians - Surgeons-Specialists**

This classification generally applies to specialists hereafter listed who perform minor surgery; who perform extra-hazardous medical techniques as determined by the Association; or who assist in major surgery on their own patients.

	UA DDES	SPECIALTY DESCRIPTION
022	223	Cardiology – Including Right Heart or Left Heart Catheterization
022	221	General or Family Practice – Excluding Major Surgery
022	210	Internal Medicine – Excluding Major Surgery
022	259	Radiation Oncology – Excluding Major Surgery
022	260	Radiology including interventional radiology - Excluding Major Surgery
022	299	Physicians Not Otherwise Classified (NOC)

### CLASS 025 Physicians - Surgeons-Specialists

This classification generally applies to specialists hereafter listed who perform minor surgery; who perform extra-hazardous medical techniques as determined by the Association; or who assist in major surgery on their own patients.

JUA CODES	SPECIALTY DESCRIPTION
02540	Infectious Diseases – Excluding Major Surgery
02511	Neurology – Excluding Major Surgery
02599	Physicians Not Otherwise Classified – Excluding Major Surgery (NOC)

### CLASS 030 Physicians - Surgeons-Specialists

This classification generally applies to specialists hereafter listed; and to other specialists who assist in major surgery on other than their own patients; who perform normal obstetrical deliveries; or who perform extra-hazardous medical techniques as determined by the Association.

JUA CODES	SPECIALTY DESCRIPTION
00225	
03017	General or Family Practice – Assist in Major Surgery on other than their own patients or performing normal obstetrical deliveries
03007*	Gynecology – Assist in Major Surgery on other than their own patients
03010	Internal Medicine – Assist in Major Surgery on other than their own patients
03029	Obstetrics/Gynecology, Assist in Major Surgery on other than their own patients-No obstetrical
	delivery
03043	Oncology – Including Major Surgery
03018	Proctology – Major Surgery
03045	Urological Surgery
03099	Surgeons Not Otherwise Classified (NOC)

<sup>\*</sup>Obstetrical delivery is rated as Class 08029

### CLASS 035 Physicians - Surgeons-Specialists

This classification generally applies to Urgent Care physicians and other specialists who work in an urgent care environment more than eight (8) hours per week, physicians who work in a prison environment more than eight (8) hours per week; or to specialists hereafter listed.

JUA CODES	SPECIALTY DESCRIPTION
00701	
03591	Laryngology – Including Major Surgery
03590	Otology – Including Major Surgery
03565	Otorhinolaryngology or Otolaryngology – Including Major Surgery
03586	Prison Physicians – Excluding Major Surgery
03570	Rhinology – Including Major Surgery
03531	Urgent Care including Emergency Medicine, Fast Track and similar services – Excluding Major Surgery
03599	Physicians Not Otherwise Classified (NOC)

# **CLASS 050 SURGEONS - SPECIALISTS**

This classification generally applies to specialists hereafter listed.

JUA Codes	SPECIALTY DESCRIPTION
CODES	DI ECIALIT DESCRIPTION
05015	Colon-Rectal Surgery if 75% or more of total surgical practice
05004	Dermatology – Major Surgery (including such plastic and cosmetic surgery that is consistent with the Dermatology medical specialty)
05007	Gynecology – Major Surgery
05089	Reproductive Endocrinology – Major Surgery – No Obstetrical Delivery
05099	Surgeons Not Otherwise Classified (NOC)

### **CLASS 060 SURGEONS-SPECIALISTS**

This classification generally applies to specialists hereafter listed.

JUA CODES	SPECIALTY DESCRIPTION
06047	Colon-Rectal Surgery when 26% or more of the physician's surgical practice is for non colon-rectal surgery
06030 06099	Plastic Surgery Surgeons Not Otherwise Classified (NOC)

# **CLASS 070 SURGEONS - SPECIALISTS**

This classification generally applies to specialists hereafter listed.

JUA	
CODES	SPECIALTY DESCRIPTION
07089	Abdominal – Major Surgery
07003	Cardiac Surgery
07053	Cardio-Thoracic Surgery
07046	Cardiovascular Surgery
07048	Cardio-Vascular-Thoracic Surgery
07088	Endocrinology – Major Surgery
07087	Gastroenterology – Major Surgery
07017	General or Family Practice – Major Surgery
07001	General Practice – Major Surgery
07043	General Surgery and Internal Medicine – Major Surgery
07086	Geriatrics – Major Surgery
07085	Peripheral Vascular Surgery
07025	Thoracic Surgery
07084	Trauma – Major Surgery
07054	Vascular and Thoracic Surgery
07026	Vascular Surgery
07099	Surgeons Not Otherwise Classified (NOC)

# **CLASS 080 SURGEONS - SPECIALISTS**

This classification generally applies to specialists hereafter listed.

JUA	
CODES	SPECIALTY DESCRIPTION
08001	General Practice – Major Surgery
08028	Obstetrics – Major Surgery
08029	Obstetrics/Gynecology, Full Range of Procedures
08089	Perinatology, including C-Sections, Amniocentesis and Episiotomies
08087	Reproductive Endocrinology – Major Surgery – Including Obstetrical Delivery
08099	Surgeons Not Otherwise Classified (NOC)

# **CLASS 090 SURGEONS - SPECIALISTS**

This classification generally applies to specialists hereafter listed.

JUA	
CODES	SPECIALTY DESCRIPTION
09013	Orthopedic Surgery
09099	Surgeons Not Otherwise Classified (NOC)

# **CLASS 100 SURGEONS - SPECIALISTS**

This classification generally applies to specialists hereafter listed.

T	Т	r,	•
	U	1 /	٦

CODES	SPECIALTY DESCRIPTION
10011	Neurosurgery
10099	Surgeons Not Otherwise Classified (NOC)

# CLASS 120 PODIATRISTS - NON-SURGICAL

JUA CODES	SPECIALTY DESCRIPTION	
80993	Podiatry – No Surgery	

# **CLASS 130 PODIATRISTS - SURGICAL**

CODES	SPECIALTY DESCRIPTION
80994	Podiatry - Surgery

# **CLASS 900 CERTIFIED NURSE MIDWIVES**

JUA Codes	SPECIALTY DESCRIPTION		
80116	Certified Nurse Midwife (CNM)		

# **ADDITIONAL SPECIALTY CODES**

JUA Codes	SPECIALTY DESCRIPTION
80402	Birth Centers
	——————————————————————————————————————
80999	Corporate/Association/Partnership Liability
80612	Hospitals
80924	Nursing Homes
80614	Primary Health Centers
80289	Prison Corporate/Association/Partnership/Other Third Party Entities Liability

#### MEDICAL PROCEDURES

Medical procedures typically are employed as one of many components of a physician's medical practice. This rule applies to those physicians who limit their medical practice to a single medical procedure. If the medical practice of a physician is solely limited to a medical procedure described herein, the physician shall be classified and rated as follows:

# JUA CODES MEDICAL PROCEDURE

07099	Broncho – Esophagology – Major Surgery; Rate as Class 070, Surgeon Not Otherwise Classified (NOC)
00699	Broncho – Esophagology – No Surgery; Rate as Class 006, Physician Not Otherwise Classified (NOC)
02099	Cardiology – Angiography; Rate as Class 020, Physician Not Otherwise Classified (NOC)
02099	Cardiology – Arteriography; Rate as Class 020, Physician Not Otherwise Classified (NOC)
07099	Colonoscopy and Resection; Rate as Class 070, Surgeon Not Otherwise Classified (NOC)
02099	Colonoscopy; Rate as Class 020, Physician Not Otherwise Classified (NOC)
02099	Diskography/Myelography; Rate as Class 020, Physician Not Otherwise Classified (NOC)
02099	Endoscopic Retrograde Cholangiopancreatography; Rate as Class 020, Physician Not Otherwise
	Classified (NOC)
00699	Hypnosis; Rate as Class 006, Physician Not Otherwise Classified (NOC)
07099	Laparoscopy/Peritoneoscopy; Rate as Class 070, Surgeon Not Otherwise Classified (NOC)
02099	Lymphagiography/Phlebography; Rate as Class 020, Physician Not Otherwise Classified (NOC)
02099	Manipulator - Minor Surgery; Rate as Class 020, Physician Not Otherwise Classified (NOC)
02099	Pneumatic or Mechanical Esophageal Dilatation; Rate as Class 020, Physician Not Otherwise
	Classified (NOC)
01099	Pneumoencephalography; Rate as Class 010, Physician Not Otherwise Classified (NOC)
02099	Radiopaque Dye Injection; Rate as Class 020, Physician Not Otherwise Classified (NOC)

If the physician's medical practice is not solely limited to a medical procedure described herein, the medical specialty of the physician shall be used to determine the applicable rate classification. If the physician's medical practice includes multiple medical specialties, the highest rated classification shall be used.

# For Example:

Laparoscopy/Peritoneoscopy are medical procedures which are performed by practitioners of several medical specialties. The rating classification of physicians performing these procedures shall correspond with that of the physician's medical specialty:

Colon-Rectal Surgery – Shall be rated as either Class 050 or 060

Gastroenterology – Shall be rated as Class 070 General Surgery – Shall be rated as Class 070 Obstetrics/Gynecology – Shall be rated As Class 080

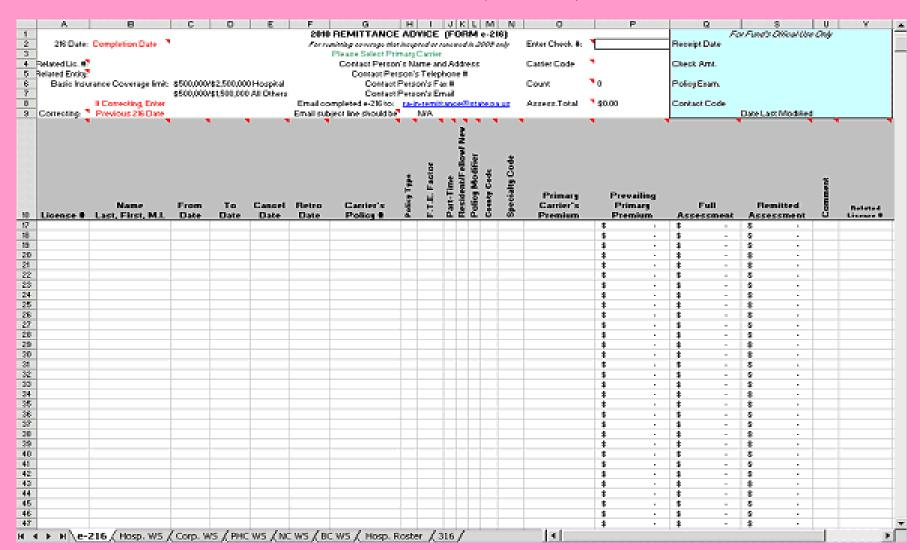
(Performing the Full Range of Procedures)

Obstetrics/Gynecology – Shall be rated as Class 030

(Who Assist in Major Surgery on Other Than Their Own Patients)

Surgeons – Gynecology – Shall be rated as Class 050

# **EXHIBIT 4 REMITTANCE ADVICE (FORM e-216)**



# EXHIBIT 4A NONPARTICIPATING TRANSMITTAL (FORM 316)

	A	8	C	D D	E	Towns one Sec	G al Form (FORM 316)	H	1000	J	- K	For Fund's Use	On the
			200 may 2 mg 1 mg									nor numera case	Ubdy
			Proper or meure	idice varanesiii			ian Siltsin FSI and not ninonsi. Ninona	Barren Yannan	cipros			Manager Parks	
	Cohor Color T	Condender Posts				ce Company ct Person's h						Receipt Date	
	Date: Enter T	oday's Date											
	1 September 201 (200)	000 00#0 000 000 00				e Company A erson's Tele						Carrier Code	
	Elmes: \$1,000	00.000,000,83,000.000				ersonis Tele ct Pensonis f						Contract.	
						ct Person's i						Count	0
					COLES	GL PELOUITO	21100						
	1		From	To	Cancel/End	Retro		Pol	Locum	Coty	Spec.	Carrier's	1
1.6	icense 0	Name	Date	Date	. EM. Date	Date	Carrier's Policy 0	Tupe		Code	Code	Premium	Commi
								T					
								_					
								-					
								-					_
								-					
								-					
								-					
								-					
								+					
								-					
		W5 / Corp. W5 / PHC W											j.

# EXHIBIT 5 WORKSHEET for Partnerships, Professional Associations and Professional Corporations

	Α	В	C	D	21 × E 2 2 2	an Fra	9 - 5 G. 2 -	e e e Herrer	R
1		Insurer's Name							
2		Insurer's #					New V	/orksheet	
		Date:							
4		Entity's Name:							
5		Entity's Address:		4 500,000,0					
5 6 7		Basic Insurance C	overage limit:	\$ 500,000.0					
8		Mara Diaman		\$1,500,000.0			and the second section		
0		Note: Manually a	idd a complete	transaction i	ine to Forn	1 e-z 10 al	no anach ini !	s exhibit.	
				From	To	County	Specialty	Entity's	
9		Entity's Li	Iranea #	Date	Date	Code	Code	Assessment	
10		Circly 5 Ci	териро п	Date	Date	Couo	80999	\$0.00	
11							W. A. S. S. S.	Actor ( M.A.	1
12		List all shareholde	rs, owners, partn	ers and emplo	oved health	care provi	ders		
						- con protein	and the second s	Other	
					Specialty	County	HCP's	Rating	
13		License #	Name		Code	Code	Assessment	Factors	
14									
15									
16									
17									
18									
19									
20									
21									
19 20 21 22 23 24 25 26 27 28									
23									
24									
20									
20									
29									
29									
30									
31									
	No. 101	\ e-216 / Hosp. WS	Corn WE / DHCS	us / w ws / e	ic us / Hom	lian			

# **EXHIBIT 6 WORKSHEET for Hospitals**

000000	A	B	C	D O	E	F	· · · · · · · · · · · · · · · · · · ·	00000000 H 0000000
10,110		Insurer's Name:						
2		insurer's #:						New Worksheet
3		Date:						
5		Hospital's Name:						
6		Addressi Basio Insurance Coverage	. Harrison	4 500 000	00 Per Occ.			
7		Basic insurance Coverage						
8		Note: Manually add a	complet		.00 Per Agg.		216 and a	attack this eshi
-0000			3	From 3	-	Beten	7	3
9		Haspital's Meass Lies	nere B	Date	To Date	Date	County	Larritury
10								0
11								
12			Bed	Annuai o Terr. 1	ccupied B	Terr. 3	Terr. 4	
10		Exposure Type:	Count	Bates	Bates	Rates	Rates	Subtotal
14		Hospital (aguse care)	Commit	7.848.48	3,484,72	4.363.78	6.977.31	8 -
15		recoperation (second curve)		1,000000100	0,100111	1,000,000	10/10/11/2011	*
18		Mental Hookhil Mental Robots		3,927.60	1,743.88	2,183.74	3,491.63	S -
17								
10		Extended Care		349.42	155,10	194,27	310.62	
19								_
20 21		Out-Patient Surgical		7,848.48	3,484.72	4,383.75	6,977.31	\$ -
22		Health Institution		1572.39	69814	974.25	1397.84	2 -
23		The authorities of the state of		Contract of	990.17	01423	1,001,04	*
24			List of	Annual V	isit Count	tes		
90000			Total			-		
3333			Visit	Terr. 1	Terr. 2	Terr. 3	Terr. 4	
25		Exposure Type:	Count	Rates	Rates	Bates	Rates	
26		Emergency		<b># 784.52</b>	\$ 349,33	\$ 436.19	\$697,44	8 -
27		Other		\$ 313.81	8 139.34	<b>\$ 174.48</b>	\$278.99	* .
29		CUIN		9 313.01	g 13-3-3-9	g- 129,90	\$270.00	<del>-</del>
30		Mental Health/Mineral Robats		2 196.14	\$ 87.08	\$ 109.03	\$ 174.35	2 -
31							W 11700	_
32		Extended Care		# 17.42	8 7.74	\$ 9.67	\$ 15.50	8 -
33								
34		Out-Patient Surgical		\$ 784.52	\$ 348.33	\$ 436.19	\$897.44	5 -
35 36		Health Institution			A. 80.00	# 65.40	\$ 104.61	
37		Hearth Institution		\$ 117,66	\$ 52.25	\$ 65,43	\$ M4.61	8 -
38		Home Health Care		\$ 196.14	£ 87.08	£ 109.03	\$ 174.35	* -
39		A THE PARTY OF PROPERTY AND SHOW		top recovered	gr	ge recovered	gr on Water	-
40					Prevai	iling Primar	Premium	s -
41						•		
42			Experience	e Modificat	ion Factor (a	as provided	by Moare)	1.000
43								40.00
44						Moare As	sessment	\$0.00

# **EXHIBIT 6A HOSPITAL ROSTER for Hospitals**

.0. 0	A	· · · · · · · · · · · · · · B · · · ·	C	D	E CO	F.
1	Insurer's Name					
2						
3	Hospital's Name:					_
4						
5		Note: Submit this exhibit along with Exhibit 6 and	Form e-21	6.		
6						
7			Insure	r's Moare #		
8				Date:		
9	10 2 10- 10 3			, ,		
0.00	Hospital's Mcare					
.0.01	License ≠ (Please do <u>not</u> enter		From	To	County	
10	dashes)	Hospital's Policy #	Date	Date	Code	
11	udsitesy	nospital's roncy m	Date	Date	Code	
12	List all Mears ali	gible health care providers and entities for whom	the above.	mentioned	hosnital	
13	List dil modico on	pays the assessment.	me anore-		поэрная	
22	HCP License #	, ,,	JUA			
7.7			2009			
2.33	(Please do not	Health Care Provider's Name	Specialty			
14	(Please do <u>not</u> enter dashes)	Health Care Provider's Name (Format: Last Name, First Name, Middle Initial)	Specialty Code	For Fund	Use Only	
15				For Fund	Use Only	
15 18				For Fund	Use Only	
15 18 17				For Fund	Use Only	
15 16 17 18				For Fund	Use Only	
15 16 17 18 19				For Fund	Use Only	
15 16 17 18 19 20				For Fund	Use Only	
15 16 17 18 19 20 21				For Fund	Use Only	
15 16 17 18 19 20 21 22				For Fund	Use Only	
16 16 17 18 19 20 21 22 23				For Fund	Use Only	
15 16 17 18 19 20 21 22 23 24				For Fund	Use Only	
15 16 17 18 19 20 21 22 23 24 25				For Fund	Use Only	
15 16 17 18 19 20 21 22 23 24 25 26				For Fund	Use Only	
15 16 17 18 19 20 21 22 23 24 25 26 27				For Fund	Use Only	
15 16 17 18 19 20 21 22 23 24 25 26				For Fund	Use Only	

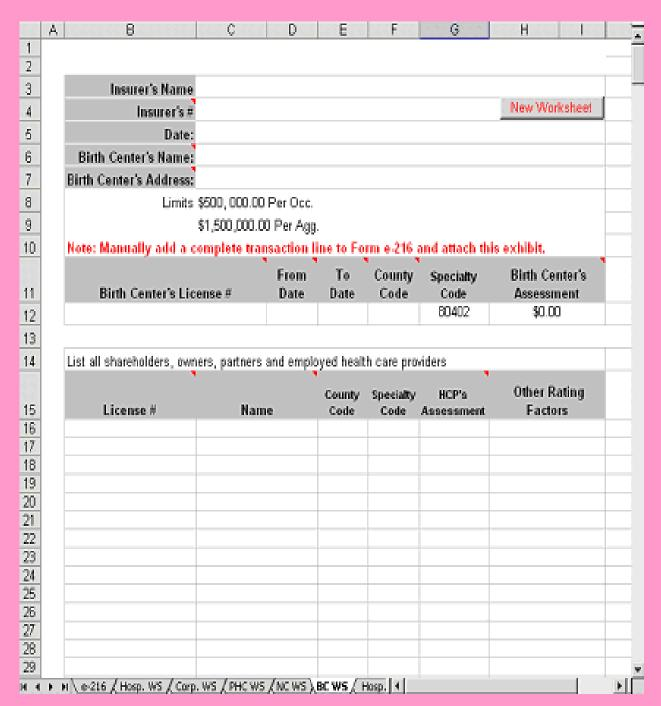
# EXHIBIT 7 WORKSHEET for Nursing Homes

	В С	D	Е	10 F100	G	Н	V,
1							[
2							
3	Insurer's Name						
4	Insurer's #					New Worksheet	
5	Date:						_
8	Nursing Home Name:						
7	Nurs.Home's Address:						
8	Basic Insurance Coverage limit	\$500,000.	00 Per Oc	C.			
9	_	\$1,500,000					
10	Note: Manually add a complete tra	ansaction i	line to For	rm e-216 a	nd attach	this exhibit.	
11							
863	Nursing Home's Mcare License		To	County		,	
12	#	Date	Date	Code	Territory		
13					0		_
14						-	_
15 16							
						-	-
17	Liet Ann	uial Occi	uniod Pa	ad Coun	te		
	List Ann	ual <u>Occ</u> i	upied Be	ed Coun	ts	Prayalling	
17	List Ann					Prevailing Primary	
17 18		Terr. 1	Terr.2	Terr. 3	Terr. 4	Primary	
17 18	List Ann Exposure Type Bed Count	Terr. 1				<del>-</del>	
17 18 19 20		Terr. 1	Terr.2	Terr. 3	Terr. 4	Primary	
17 18	Exposure Type Bed Count	Terr. 1 Rates	Terr.2 Rates	Terr. 3 Rates	Terr. 4 Rates	Primary Premium	
17 18 19 20 21	Exposure Type Bed Count Convalescent	Terr. 1 Rates	Terr.2 Rates	Terr. 3 Rates \$296.74	Terr. 4 Rates \$474.46	Primary Premium	
17 18 19 20 21 22 23 24	Exposure Type Bed Count  Convalescent  or	Terr. 1 Rates \$ 533.69	Terr.2 Rates \$236.96	Terr. 3 Rates \$296.74	Terr. 4 Rates \$474.46	Primary Premium \$ -	
17 18 19 20 21 22 23 24 25	Exposure Type Bed Count  Convalescent  or	Terr. 1 Rates \$ 533.69	Terr.2 Rates \$236.96	Terr. 3 Rates \$296.74	Terr. 4 Rates \$474.46	Primary Premium \$ -	
17 18 19 20 21 22 23 24 25 26	Exposure Type Bed Count  Convalescent  or	Terr. 1 Rates \$ 533.69	Terr.2 Rates \$236.96 \$195.15	Terr. 3 Rates \$296.74	Terr. 4 Rates \$474.46 \$390.74	Primary Premium \$ -	
17 18 19 20 21 22 23 24 25	Exposure Type Bed Count  Convalescent  or	Terr. 1 Rates \$ 533.69	Terr.2 Rates \$236.96 \$195.15	Terr. 3 Rates \$296.74 \$244.38 Mcare As	Terr. 4 Rates \$474.46 \$390.74	Primary Premium \$ -	

# **EXHIBIT 8 WORKSHEET for Primary Health Centers**

	A	В	С	В	Е	F F	G
1							
2							
3	Insurer's Name:						
4	Insurer's #:						New Worksheet
5	Date:						
6	Primary Health Ctr. Name:						
7	PHC's Address:						
8	Basic Insurance Coverage Iim	its:	\$500,000	.00 Per Occ	2.		
9	_			0.00 Per Ag			
10	Note: Manually add a comp	lete transa	ction line	to Form e-	216 and at	ttach this e	xhibit.
			From	To	County	' '	'
11.	Primary Health Ctr's Moare	License #	Date	Date	Code	Terr.	
12						0	
13							
14		List	Annual V	isit Count	S		
		Total Visit	Terr. 1	Terr. 2	Terr. 3	Terr. 4	
15	Exposure Type	Count	Rates	Rates	Rates	Rates	Subtotal
16	Emergency		\$771.99	\$342.75	\$429.23	\$686.29	\$0.00
17	* '						
18	Other		\$308.80	\$137.09	\$171.69	\$274.52	\$0.00
19							
20	Mental Health/Mental Rehab.		\$193.01	\$85.71	\$107.32	\$171.61	\$0.00
21							
22	Out-Patient Surgical		\$771.99	\$342.75	\$429.23	\$686.29	\$0.00
23							
	Home Health Care		\$193.01	\$85.71	\$107.32	\$171.61	\$0.00
25						_	
26				Preva	ailing Prima	ry Premium	\$0.00
27							4
28					Moare A	Assessment	\$0.00
29							-
30							-
4	▶ M \ e-216 / Hosp. WS / Corp. W	S \PHC WS \( \int \)	oc ws / Bc w	S / Hosp. 4			b

# EXHIBIT 9 WORKSHEET for Birth Centers



# EXHIBIT 10 COUNTY CODE LIST

24 Elk

01 Adams 02 Allegheny 03 Armstrong 04 Beaver 05 Bedford 06 Berks 07 Blair 08 Bradford 09 Bucks 10 Butler 11 Cambria 12 Cameron 13 Carbon 14 Centre 15 Chester 16 Clarion 17 Clearfield 18 Clinton

25 Erie 26 Fayette 27 Forest 28 Franklin 29 Fulton 30 Greene 31 Huntingdon 32 Indiana 33 Jefferson 34 Juniata 35 Lackawanna 36 Lancaster 37 Lawrence 38 Lebanon 39 Lehigh 40 Luzerne 41 Lycoming 42 McKean 43 Mercer 44 Mifflin 45 Monroe 46 Montgomery

49 Northumberland 50 Perry 51 Philadelphia 52 Pike 53 Potter 54 Schuylkill 55 Snyder 56 Somerset 57 Sullivan 58 Susquehanna 59 Tioga 60 Union 61 Venango 62 Warren 63 Washington 64 Wayne 65 Westmoreland 66 Wyoming 67 York

47 Montour48 Northampton

#### **TERRITORY DISTRIBUTION:**

19 Columbia

20 Crawford

22 Dauphin

23 Delaware

21 Cumberland

#### For Hospitals, Nursing Homes and Primary Health Centers:

Territory 1: Delaware (23), Philadelphia (51)

Territory 2: Remainder of State (01, 03-08, 10-14, 16-19, 21-22, 24, 26-34, 36, 38-39,

41-42, 44-45, 47-50, 52-67)

Territory 3: Allegheny (02), Crawford (20), Erie (25), Lackawanna (35), Lawrence (37),

Luzerne (40), Mercer (43)

Territory 4: Bucks (09), Chester (15), Montgomery (46)

#### For All Other Health Care Providers:

Territory 1: Philadelphia (51)

Territory 2: Remainder of State (01, 04-06, 08, 10-14, 16-18, 21, 24, 27-32, 34, 36, 38, 41-42, 44, 47, 49-50, 52-53, 55-62, 64, 66-67)

Territory 3: Allegheny (02), Armstrong (03), Jefferson (33), Washington (63), Westmoreland (65)

Territory 4: Bucks (09), Chester (15), Fayette (26), Montgomery (46)

Territory 5: Delaware (23)

Territory 6: Blair (07), Columbia (19), Crawford (20), Dauphin (22), Erie (25), Lackawanna (35),

Lawrence (37), Lehigh (39), Luzerne (40), Mercer (43), Monroe (45), Northampton

(48), Schuylkill (54)