Commonwealth of Pennsylvania



Mcare Assessment Manual January 1

2017

CONTENTS

3	INTRODUCTION	
4	CONTACTING MCARE	
5	SECTION I – REMITTANCE ADVICE FORM e-216	
	A. General Information	5
	B. Electronic Submissions	7
11	SECTION II – REPORTING GUIDELINES	
	A. Credit Balances	11
	B. Comment Column	12
	C. Related License and Assigned Numbers	12
	D. Cancellations	14
	E. Endorsements	14
	F. Corrections	15
16	SECTION III – CALCULATING THE MCARE ASSESSMENT	
	A. Physicians, Podiatrists, and Certified Nurse Midwives	16
	B. Professional Corporations, Professional Associations, and Partnerships	16
	C. Hospitals	20
	D. Nursing Homes	22
	E. Primary Health Centers	24
	F. Birth Centers	25
	G. Self-Insured Entities	26
	H. Telemedicine	26
27	SECTION IV – ADDITIONAL ASSESSMENT RATING FACTORS	
	A. Part-Time	27
	B. New Physicians or New Podiatrists	27
	C. Residents and Fellows	28
	D. Slot Positions	28
	E. Locum Tenens	29
	F. Bifurcation	30
32	SECTION V – NONPARTICIPATING TRANSMITTAL (FORM e-316)	
	A. General Information	32
	B. Electronic Submissions	32
33	SECTION VI – CLAIMS MADE COVERAGE REQUIREMENTS AND REPORTING	
	A. General Information	33
	B. Extended Reporting Coverage	33
	C. Reporting Extended Reporting Coverage Generally	33
	D. Reporting Extended Reporting Coverage with a Retroactive Date Prior to January 1, 1997	33
34	SECTION VII – JUA DEFINITIONS	
35	SECTION VIII – FORM e-216 CHECKLIST	

37 SECTION IX – CHANGES TO MEDICAL SPECIALTIES/TERRITORIES

38 SECTION X – LIST OF EXHIBITS

Exhibit 1	Rates for Physicians, Surgeons, Podiatrists, and Certified Nurse Midwives	40
Exhibit 2	Rates for Hospitals, Nursing Homes, and Primary Health Centers	41
Exhibit 3	Specialty Classification Codes for Physicians, Surgeons, and Other Health Care Providers (JUA)	42
Exhibit 4	Remittance Advice Form e-216 (See link on our website, Tab "e-216")	51
Exhibit 4A	Nonparticipating Transmittal (Form e-316) (See Tab "e-316" on e-216)	52
Exhibit 5	Worksheet for Partnerships, Professional Associations, and Professional Corporations (See Tab "Corp WS" on e-216)	53
Exhibit 6	Worksheet for Hospitals (See Tab "Hosp WS" on e-216)	54
Exhibit 7	Worksheet for Nursing Homes (See Tab "NC WS" on e-216)	55
Exhibit 8	Worksheet for Primary Health Centers (See Tab "PHC WS" on e-216)	56
Exhibit 9	Worksheet for Birth Centers (See Tab "BC WS" on e-216)	57
Exhibit 10	County Code List	58

Commonwealth of Pennsylvania Insurance Department

Medical Care Availability and Reduction of Error Fund ("Mcare")

2017 ASSESSMENT MANUAL

Introduction

This manual should be used to calculate the Mcare assessment for 2017 as required by Act 13 of 2002 ("Act 13"). It is essential that this manual is read in its entirety. While the manual is intended to clarify and periodically modify procedures associated with calculating the assessment, the manual is not a substitute for complying with Act 13 (40 P.S. § 1303.101 et seq.) and the regulations (31 Pa. Code § 242.1 et seq.). Although the information in this manual is intended to complement Act 13 and its attending rules and regulations, if a conflict exists, Act 13 and its regulations are controlling.

The Mcare assessment is a percentage of the Pennsylvania Professional Liability Joint Underwriting Association ("JUA") rates as approved by the Pennsylvania Insurance Department. For 2017 Mcare assessment calculation purposes the JUA rates to be used are the base rates that are effective January 1, 2017. It has been determined that the 2017 assessment rate is 19%.

<u>TIP</u>: Consulting the JUA Rate Manual at <u>www.pajua.com</u> may provide details not specifically addressed in this manual.

MCARE PARTICIPATION

If a health care provider ("HCP") is licensed in Pennsylvania and 50% or more of the patients to whom the HCP renders healthcare services are in Pennsylvania, participation in Mcare is mandatory. If a HCP is licensed in Pennsylvania and less than 50% but more than 0% of patients to whom the HCP renders healthcare services are in Pennsylvania, the HCP may choose to participate in Mcare. However, if the HCP opts out of participating in Mcare, the HCP must still meet the mandatory insurance requirements of Act 13 of 2002. See the Nonparticipating Transmittal Form e-316.

Although not defined as a "health care provider," those professional corporations, professional associations and partnerships that are entirely owned by HCPs and which elect to purchase basic insurance coverage must also participate in Mcare.

2017 MCARE LIMITS

Act 13 provides that the total required amounts of medical professional liability coverage, including primary and Mcare coverage, for HCPs, excluding hospitals, are \$1,000,000 per occurrence and \$3,000,000 per annual aggregate. For hospitals, the required total coverage amounts are \$1,000,000 per occurrence and \$4,000,000 per annual aggregate. As in recent years, Mcare Fund participating HCPs will be required in 2017 to obtain primary coverage in the amount of \$500,000 per occurrence and \$1,500,000 per annual aggregate. Hospitals must obtain primary coverage in the amount of \$500,000 per occurrence and \$2,500,000 per annual aggregate. Mcare provides participating HCPs coverage of \$500,000 per occurrence and \$1,500,000 per annual aggregate in excess of the primary coverage.

CONTACTING MCARE

This manual addresses assessment calculation issues that most commonly arise. The principles contained in this manual can also be applied to many novel situations. After reading this manual, anyone with questions regarding calculation of the Mcare assessment should submit their questions in writing to Mcare.

USPS Mailing Address:

Mcare Division of Coverage Compliance P.O. Box 12030 Harrisburg, PA 17108-2030

For Non-USPS Deliveries:

Mcare Division of Coverage Compliance 1010 North 7th Street, Suite 201 Harrisburg, PA 17102-1410

Phone:

(717) 783-3770

Fax:

(717) 705-7342

Form e-216 submission e-mail:

ra-in-remittance@pa.gov

SECTION I - REMITTANCE ADVICE FORM e-216

A. GENERAL INFORMATION Form e-216 serves as both a coverage reporting form and an accounting form. Electronic submission of the Excel e-216 is the preferred method of reporting basic insurance coverage to Mcare. Prior written permission must be obtained from Mcare before alternate electronic submissions will be accepted. A hard copy 216 is no longer required when submitting your e-216 with or without payment.

Always download a new Form e-216 from our website each time you need to complete another Form e-216. Meare periodically improves Form e-216. Downloading a new Form e-216 each time will ensure the latest version is used. Form e-216, along with all applicable Worksheet Exhibits, is available by:

- Visiting our website at **www.insurance.pa.gov**
- Selecting "Mcare" from the Special Funds menu on the bottom
- Selecting "Coverage" from the Resources section on the right
- Selecting the link for the appropriate year's assessment manual
- Selecting the "e-216 Remittance Advice Form" link
- Opening or saving the file

Form e-216 is a Microsoft Excel Worksheet that contains macros which add functionality to the spreadsheet. The version of Microsoft Excel you are using will determine how macros are enabled.

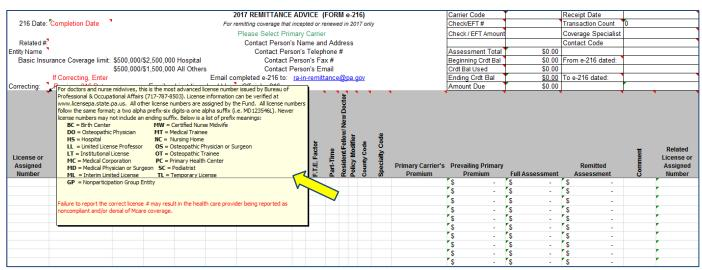
Form e-216 calculates the assessment payable for physicians, podiatrists and certified nurse midwives based on the information provided in columns "A" through "N." The worksheets, and Form e-316 are tabbed at the bottom of the Form e-216. The worksheets will calculate the assessment for hospitals (Hosp. WS), corporations (Corp. WS), birth centers (BC WS), nursing homes (NC WS) and primary health centers (PHC WS). Since the worksheet will not update the Form e-216 automatically, it is necessary for the coverage and assessment information to be added to the Form e-216 tab manually. If the facility provides services in multiple territories, the assessment from all of the facility's worksheets must be totaled and the total added manually to the Form e-216 tab. The worksheets for these entities must be submitted along with the completed Form e-216.

Insurer's Name						
Insurer's #					New W	orksheet 🗸
Date:						
Entity's Name:						
Entity's Address:						
Basic Insurance Co	overage limit:	\$ 500,000.0				
		\$1,500,000.0				
Note: Manually a	dd a complete t	_				
		From	To	County		Entity's
Entity's Ass	signed #	Date	Date	Code	Code	Assessment
					80999	\$0.00
License #	Name		Specialty Code	County Code	HCP's Annual Assessment	Other Rating Factors

"New Worksheet" button

NOTE: WHEN SUBMITTING MULTIPLE WORKSHEETS, SELECT THE "NEW WORKSHEET" BUTTON FOR EACH WORKSHEET.

Placing the cursor on a field that has a small red triangle in the upper right-hand corner of the cell on the Form e-216 will cause a comment box to appear that describes in detail the information needed in that field. All applicable fields of information must be completed.



"Comment" box on the e-216

The 2017 Form e-216 is to be used to report coverage <u>only</u> for policies issued or renewed in 2017. This is because the 2017 Form e-216 will calculate the assessment based on 2017 rates. When reporting mid-term additions and deletions to an existing master policy, use the effective year of the master policy to determine the applicable assessment year and rates.

NOTE: FORM E-216 IS A TOOL TO ASSIST IN THE CALCULATION OF THE ASSESSMENT; HOWEVER, ALL ASSESSMENTS MUST BE REVIEWED FOR ACCURACY BEFORE SUBMITTING TO MCARE. TRANSACTIONS SHOULD BE REPORTED AND RECEIVED AT MCARE IN CHRONOLOGICAL ORDER.

Coverage information along with collected assessment payments, if applicable, should be received by Mcare within 60 days of the effective date of coverage in order to be considered timely. Failure to pay a sufficient assessment within 60 days of the effective date of coverage may result in disciplinary action against a HCP's medical license and the denial of Mcare coverage in the event of a claim against the HCP or eligible entity.

<u>TIP</u>: When sending an insured an invoice for the Mcare assessment, select a due date for your invoice which allows sufficient time for you to comply with the 60-day reporting requirement.

B. ELECTRONIC SUBMISSIONS Electronic submission of Form e-216s is the preferred method of reporting basic insurance coverage to Mcare. Each submission must have a unique 216 date. A hard copy 216 is no longer required when submitting your e-216 with or without payment. These improvements apply to all submissions regardless of the assessment year. The e-216 and accompanying documentation must be sent to ra-in-remittance@pa.gov with the appropriate subject line as discussed on page 10.

Assessment Payment Option Available Assessment payments may be made through an electronic funds transfer ("EFT") payment process. The EFT payment method is an alternative to a check payment method; however, checks will still be accepted. To learn more about this payment option

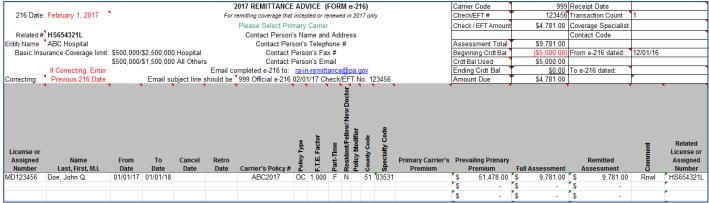
and the required minimum standards, please send an e-mail to Mcare's Fiscal Unit at <u>ra-in-mcare-exec-web@pa.gov</u> expressing your interest.

If payment is due, the payment must be sent to Mcare at or about the same time as the e-216 is e-mailed, but within 60 days of the effective date of coverage. Since no hard copy 216 is required, the check, ACH (if available) or wire number and payment amount must be included in your e-216 and the carrier code must be included on the face of the check or in the designated space of your ACH or wire so we can match the e-216 with the payment. **Please make payment methods payable to: Medical Care Availability and Reduction of Error Fund or "Mcare".**

Although a hard copy Form 216 will be accepted in isolated circumstances that are preapproved by Mcare, submitting both an electronic and hard copy of the same Form 216 is unacceptable. The submission of a hard copy Form 216 with or instead of a Form e-216 will hinder processing, which may cause your insured to be subject to noncompliance or delay the processing of claims.

If payment is due with your Form e-216, the assessment total must be equal to the payment amount remitted unless the primary insurer or self-insurer has a prior credit balance and it is properly documented in the e-216. If utilizing a credit, the payment amount should equal the amount due.

NOTE: When payment is due with an e-216, the "received date" is the date the valid funds and the valid e-216 are received by Mcare.



This remittance results in an assessment total of \$9,781.00. The carrier has an existing credit balance of (\$5,000.00) from remittance dated 12/01/16. They are using their existing credit to offset this submission resulting in a payment amount of \$4,781.00.

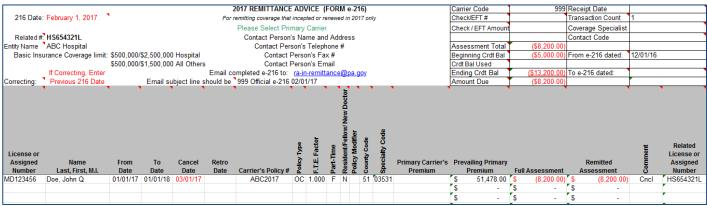
If payment is not required because a credit is being used, you must document it in the Form e-216.

NOTE: When no payment is due with an e-216, the "received date" is the date the valid e-216 is received by Mcare.

	: February 1, 2017	•				2017 REMITTANCE remitting coverage that Please Select Prii Contact Person	incep mary	ted or i	· renew !Г	ed in 2	017				Check	r Code ∉EFT# c/EFT Amount		999	Covera	t Date ction Count ge Specialist t Code	1	
	ABC Hospital urance Coverage limit					Contact Pers Contact F Contact F	Perso	n's Fa	ax#	#					Begin	ning Crdt Bal	(\$1		From e	-216 dated:	12/01/16	
Correcting:	If Correcting, Enter Previous 216 Date		\$1,500,000 Email su		Email co	ompleted e-216 to:	ra-in	ı-remit		e@pa	.gov	¥			Endin	al Used g Crdt Bal int Due		9,781.00 <u>2,219.00</u> \$0.00	To e-2	16 dated:		
License or Assigned Number	Name Last, First, M.I.	From Date	To Date	Cancel Date	Retro Date	Carrier's Policy#	Policy Type	F.T.E. Factor	Part-Time	Resident/Fellow/ New Doctor	•	ខ្មី	Š	Primary Carrier's Premium		Premium		essment	As	Remitted sessment	Comment	Related License o Assigned Number
MD123456	Doe, John Q	01/01/17	01/01/18			ABC2016	OC	1.000) F	N	5	51 03	531		S S	51,478.00	\$ \$	9,781.00	\$ \$	9,781.00	Rnwl	HS654321
															S		S		S			•

This remittance results in an assessment total of \$9,781.00. The carrier has an existing credit balance of (\$12,000.00) from remittance dated 12/01/16. They are using their existing credit to pay the assessment of this submission and carrying forward a new credit balance of (\$2,219.00) to their next submission.

If payment is not required because a credit is being generated, you must document the use of the credit in the cell Q7 on Form e-216.



This remittance results in a credit assessment total of (\$8,200.00). The carrier has an existing credit balance of (\$5,000.00) from remittance dated 12/01/16. They are adding the existing credit balance with this submission indicating a new credit balance of (\$13,200.00) which should be carried forward to their next submission.

When remitting to Mcare, please include the following in your e-mail:

- 1. A subject line with proper formatting. (See formatting instructions on the next page)
- 2. A brief description of what is being submitted in the body of the e-mail. A cover letter is no longer required, but information formerly contained in the cover letter should be provided in the body of the e-mail.
- 3. An attached Form e-216 with credit balances being tracked when appropriate.
- 4. Supporting documentation provided as separate attachments.

When money is due to Mcare, the check, ACH or wire number and payment amount must be included in the Form e-216 and the carrier code must be included on the face of the check or in the designated space of your ACH or wire.

<u>TIP</u>: Please allow 2 hours to receive a confirmation for e-216s submitted to the <u>ra-in-remittance@pa.gov</u> e-mail address. Issues with Internet Service Providers, e-mail providers, network traffic, and server/mailbox can degrade transmission of e-mails. If you do not receive a confirmation after 2 hours, please notify your Mcare Coverage Specialist.

Proper subject line formatting for your e-216 submission is very important as your e-mail will be electronically sorted based upon this information. The subject line of the e-mail must be in the following format:

e-216s with a payment:

Insurer's 3-digit Mcare-assigned # Official e-216 Date of e-216 Check, ACH or Wire No.

EXAMPLE: 000 Official e-216 01/01/17 Check No. 123456

e-216s without a payment:

Insurer's 3-digit Mcare-assigned # Official e-216 Date of e-216 [No Check, ACH or Wire No. is needed when there is no payment]

EXAMPLE: 000 Official e-216 01/01/17

The correct subject line format is automatically populated on your e-216 in cell G9. Copy and paste this cell to the subject line of the e-mail.

Additional information on electronic submissions:

- The Commonwealth of Pennsylvania's e-mail system will not accept an e-mail with a file size of 10 megabytes or larger. Files 10 MB or larger must be placed on a CD or external storage device and mailed.
- Do not use the recall feature to cancel an incorrect submission. Once it is received, it is considered an official submission. If you need to make a change to a submission that was already e-mailed to ra-in-remittance@pa.gov please contact your Mcare Coverage Specialist for further instructions.

SECTION II - REPORTING GUIDELINES

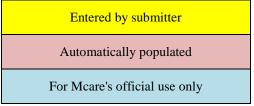
A. CREDIT BALANCES When the total of a Form e-216 results in a credit that is due to the carrier, the credit will be used as payment toward a future Form e-216. <u>All credit balances must be carried forward to the next Form e-216 until the credit balance is exhausted.</u>

Credit balances belong to the carrier of record. One credit balance per carrier may be maintained.

The heading of the Form e-216 tracks credit balances. Please use the fields as outlined below.

Carrier Code	Carrier code selected from drop down box	Receipt Date	Mcare's official use
Enter Check/EFT#: Check/EFT # must be entered if sending payment		Transaction Count	The number of transactions on this e-216
Enter Check/EFT Amnt *Enter the amount of the check. This should match the Amount Due below		Covg Specialist	Mcare's official use
		Contact Code	Mcare's official use
Assessment Total	This is the e-216 total		
Beginning Crdt Bal	Enter your current credit balance as a credit	From e-216 dated:	Enter the e-216 date the credit balance is being transferred from
Crdt Bal Used	Enter amount of credit being applied to this submission as a debit		
Ending Crdt Bal	This is the credit balance that should be carried over to your next e-216	To e-216 dated:	Mcare's official use
Amount Due	This will be the amount due or the new credit balance		

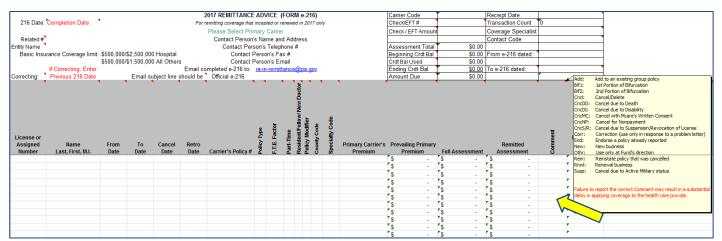
^{*}The check/EFT amount should be equal to the Assessment Total minus the Credit Balance being used.



e-216 heading information

Our preferred method is one e-216 per submission. Multiple e-216s per submission are acceptable; however, completion of the information in the heading may become more complex.

B. COMMENT COLUMN The Comment column is a required field and <u>must</u> be completed on each coverage line of the Form e-216. It is very important that this information be accurate. Please be mindful to use the "New" comment only for business that is <u>new</u> to your company. Please use the "Rnwl" comment only for business that is a <u>renewal</u>. (Example: HCP is with "Company A" 1/1/16-1/1/17, and then renews with same company for 1/1/17-1/1/18; coverage should be reported as "Rnwl".) Please use the "Cncl" comment only when basic insurance coverage is actually being cancelled. A description of each comment can be found on the Form e-216 by placing your cursor on the red triangle at the top of the Comment column.

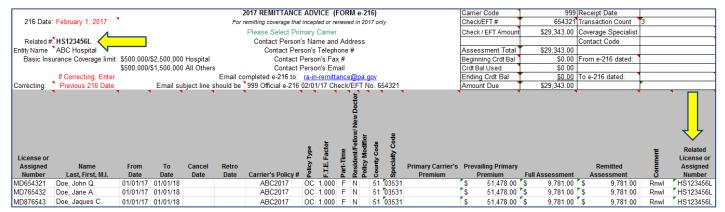


Comment column on the e-216

- C. RELATED LICENSE AND ASSIGNED NUMBERS If there is a relationship of some type between licensed HCPs, put the license number in the Related License or Assigned Number column. Mcare assigns numbers ("Assigned Number") to identify specific hospitals ("HS"), corporations ("MC"), or groups ("GP"). Mcare also assigns a GP number to a nonparticipating entity whenever a group of HCPs are reported under the same policy. Mcare identifies the specific related hospital, corporation, or group that individual HCPs are employed by or affiliated with for rating and statistical purposes. Find assigned entity or group numbers by:
 - Visiting our website at www.insurance.pa.gov
 - Selecting "Mcare" from the Special Funds menu on the bottom
 - Selecting "Coverage" from the Resources section on the right
 - Navigating to the "Assigned Entity or Group Numbers" section
 - Selecting the link for the appropriate entity or group type

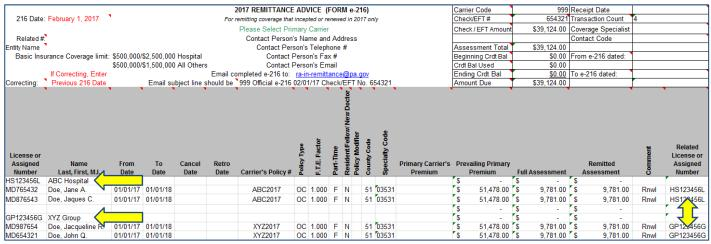
If an assigned number is not found on our website, input "TBD" (To Be Determined) in the "Related License or Assigned Number" column only if you believe you will not meet the 60 day reporting requirement.

When submitting a Form e-216 for HCPs employed by the same entity or group, indicate the Related License or Assigned Number in the Related # field at the top of the Form e-216 (cell B4). This will automatically populate the Related License or Assigned Number in the V column on the Form e-216. Complete cell B5 with the entity or group name.




Single Mcare Related License or Assigned Number

If submitting a Form e-216 with <u>multiple</u> Related License or Assigned Numbers, please type the related number in the V column of the Form e-216 corresponding with each line of coverage. One continuous Form e-216 per remittance should be e-mailed regardless of how many Related License or Assigned Numbers are reported. If this is problematic, please contact the Coverage Specialist who handles your account. Please type the corresponding name of the hospital, corporation, or group as a heading in the name column on the line above each group of HCPs having the same Related License or Assigned Number.



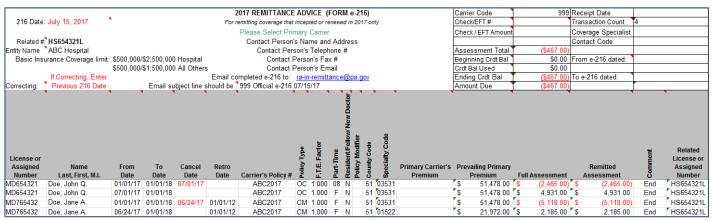
Multiple Mcare Related License or Assigned Numbers

- **D. CANCELLATIONS** ("**CNCL**") should be reported when the primary coverage cancels. To report a cancellation:
 - 1. Enter the full original coverage period in the coverage "From Date" and "To Date" and the cancellation effective date in the cancel date column.
 - 2. Complete all other applicable coverage information.
 - 3. The Form e-216 will calculate the return assessment credit.
 - 4. CNCL should be coded in the Comment column of the Form e-216.




John Q. Doe was cancelled effective 7/01/17 Jane A. Doe was cancelled effective 8/01/17

- **E. ENDORSEMENTS** ("END") are changes to previously reported coverage and typically require the use of two lines of the Form e-216 to calculate the assessment. To report an endorsement:
 - 1. The first line is a simulation of a cancellation of the previously reported coverage. Enter the full original coverage period in the coverage "From Date" and "To Date" and the endorsement effective date in the "Cancel Date" column.
 - 2. On the second line, use the endorsement effective date as the "From Date" and the expiration date as the "To Date" and complete the Form e-216 with the amended coverage information.
 - 3. Both lines should be coded as END in the Comment column of the Form e-216.



John Q. Doe was endorsed effective 7/01/17 from part time to full time Jane A. Doe was endorsed effective 6/24/17 from specialty code 03531 to 01522

- **F. CORRECTIONS** ("**CORR**") are typically reported in a similar manner as are endorsements, i.e. the use of two lines on the Form e-216. To report a correction:
 - 1. On the first line reverse what was originally reported incorrectly.
 - 2. On the second line complete the Form e-216 with the corrected coverage information.
 - 3. Both lines should be coded as CORR in the Comment column of the Form e-216 unless instructed otherwise by the Coverage Specialist.



John Q. Doe was reported with an incorrect retro date of 1/01/12 on remittance dated 2/01/17 His correct retro date is 1/01/13

A correction Form e-216 should include only those HCPs being corrected. Do not resubmit entries that were previously reported correctly. Additionally, a correction Form e-216 should have a new remittance date since it is not a replacement of a previous submission. A correction Form e-216 should only include HCPs which have been identified by Mcare as having discrepancies. In cell B9, enter the date of the Form e-216 that you are correcting.

Please note that failure to provide correct information or full payment to Mcare may result in a health care provider being reported to their licensing authority for noncompliance.

SECTION III - CALCULATING THE MCARE ASSESSMENT

Mcare assessment payments are to be sent to Mcare at the same time as the Form e-216 and any other required documents are e-mailed. Always download a new e-216 from our website each time you need to complete another e-216. This section is designed to assist in the manual calculation of the Mcare assessment for the various types of HCPs and eligible entities participating in Mcare.

A. PHYSICIANS, PODIATRISTS, AND CERTIFIED NURSE MIDWIVES

REQUIRED FORM: EXHIBIT 4 (REMITTANCE ADVICE FORM E-216)

<u>NOTE</u>: PENNSYLVANIA LAW REQUIRES PHYSICIANS, PODIATRISTS, AND CERTIFIED NURSE MIDWIVES TO HAVE FULL ANNUALIZED, SEPARATE, AND INDIVIDUAL LIMITS. ADDITIONAL INSUREDS MAY NOT SHARE LIMITS WITH AN MCARE PARTICIPATING PHYSICIAN, PODIATRIST, OR CERTIFIED NURSE MIDWIFE.

- 1. Determine highest rated classification. (Refer to Exhibit 3)
- 2. Determine highest rated territory. When two or more classifications and/or territories are applicable to coverage being reported, the assessment for the highest rated classification and/or territory will apply. (Refer to Exhibit 10)
- 3. Locate appropriate prevailing primary premium. The assessment for a physician, podiatrist, or certified nurse midwife must be calculated by multiplying the prevailing primary premium by the 2017 annual assessment rate of 19%. (Refer to Exhibit 1)
- 4. Apply other applicable assessment rating factors as outlined in Section IV.
- 5. Submit a completed Form e-216.

B. PROFESSIONAL CORPORATIONS, PROFESSIONAL ASSOCIATIONS, AND PARTNERSHIPS (SPECIALTY CODE 80999)

REQUIRED FORMS: EXHIBIT 4 (REMITTANCE ADVICE FORM e-216)

EXHIBIT 5 (WORKSHEET FOR PROFESSIONAL CORPORATIONS, PROFESSIONAL ASSOCIATIONS, AND PARTNERSHIPS)

<u>NOTE</u>: PENNSYLVANIA LAW PROHIBITS PROFESSIONAL CORPORATIONS, PROFESSIONAL ASSOCIATIONS, AND PARTNERSHIPS AS DEFINED IN THE PENNSYLVANIA BUSINESS CORPORATION LAW FROM SHARING LIMITS WITH ANY HEALTH CARE PROVIDER. ADDITIONAL INSUREDS MAY NOT SHARE LIMITS WITH A PARTICIPATING PROFESSIONAL CORPORATION, PROFESSIONAL ASSOCIATION, OR PARTNERSHIP.

Although not defined as a "health care provider," those professional corporations, professional associations, and partnerships as defined in the Pennsylvania Business Corporation Law that are entirely owned by HCPs and which elect to purchase basic insurance coverage as defined in Act 13 must participate in Mcare.

Proof of Mcare eligibility is required for any entity that is newly reported to Mcare or that changes its professional corporation, professional association, or partnership status. Copies of Articles of Incorporation approved and stamped by the Pennsylvania Department of State and a list of owners and shareholders or members are required for professional corporations and professional associations. Copies of partnership agreements are required for partnerships. Copies of Articles of Incorporation

and partnership agreements should be e-mailed to the Coverage Specialist prior to submitting coverage so that eligibility can be determined. Eligible professional corporations, professional associations, and partnerships must be reported on the Form e-216 and submitted along with their applicable worksheets. Reporting of mid-term endorsements, additions, and deletions is not required; however, if choosing to report mid-term changes to a policy, <u>all</u> mid-term changes must be reported.

1. Calculate the assessment for a professional corporation, professional association, or partnership by computing the sum of 15% of the total 2017 Mcare assessments for each owner, shareholder, member, partner, independent contractor, and employed health care provider. (Refer to Example 1)

<u>NOTE</u>: ALL OWNERS, SHAREHOLDERS, OR MEMBERS OF A PROFESSIONAL CORPORATION OR PROFESSIONAL ASSOCIATION, AND ALL PARTNERS OF A PARTNERSHIP MUST BE HEALTH CARE PROVIDERS AS DEFINED IN ACT 13 OF 2002; HOWEVER, THEY DO NOT NEED TO BE AN MCARE PARTICIPATING HEALTH CARE PROVIDER.

Example 1

Five health care providers are owners, shareholders, members, partners, independent contractors, or employees of Professional Corporation "Y" which provides emergency room services in Territory 1.

License #	Name	Specialty Code	County Code	HCP's Assessment	Other Rating Factors
MD123456	John Smith	03531	51	\$ 7,336	Y3
MD654321	Jane Smith	03531	51	\$ 9,781	
MD012345L	Mark Jones	03531	51	\$ 9,781	
MD054321E	Sally Jones	03531	51	\$ 9,781	
MD246810	Joseph Miller	03531	51	\$ 6,358	PT 16

The sum of the total 2017 assessments for all health care providers who are owners, shareholders, members, partners, or employees of Professional Corporation "Y" is \$43,037. (\$7,336, \$9,781, \$9,781, \$9,781 and \$6,358 = \$43,037). Thus, the 2017 assessment owed by Professional Corporation "Y" is \$6,456 (\$43,037 X 15% = \$6,456).

If any of the owners, shareholders, members, partners, independent contractors, or employees have different policy dates than the professional corporation, professional association, or partnership policy, they shall be listed on the worksheet with their annual 2017 assessment that is effective or will be effective in the same calendar year as the professional corporation, professional association, or partnership's policy. (Refer to Example 2)

Example 2

Professional Corporation "Z" has a policy effective from 7/01/17-7/01/18. The owners, shareholders, members, partners, independent contractors, and employees have individual effective dates as follows:

John Smith	02/01/17-02/01/18	2017 Policy
Jane Smith	07/01/17-07/01/18	2017 Policy
*Mark Jones	11/01/17-11/01/18	2017 Policy

*When Mark Jones renews his 2017 policy on 11/01/17, his assessment will be \$9,781. The corporation's assessment is based on his 2017 assessment even though it is not in effect at the time the corporation renews its coverage.

License #	Name	Specialty Code	County Code	HCP's Assessment	Other Rating Factors
MD123456	John Smith	03531	51	\$ 7,336	Y3
MD654321	Jane Smith	03531	51	\$ 9,781	
MD012345L	Mark Jones	03531	51	\$ 9,781	

The sum of the total 2017 assessments for all health care providers who are shareholders, owners, partners, or employees of Professional Corporation "Z" is \$26,898. (\$7,336, \$9,781 and \$9,781= \$26,898). The 2017 assessment owed by Professional Corporation "Z" is \$4,035 ($$26,898 \times 15\% = $4,035$).

- 2. Apply other applicable assessment rating factors as outlined in Section IV.
- 3. Complete the Professional Corporation, Professional Association, and Partnership Worksheet (Exhibit 5) and submit with completed Form e-216. List the annual assessment for each HCP on the worksheet. Indicate any discounts applied to a HCP's assessment in the "Other Rating Factors" column. Also, indicate specific HCP addition or deletion dates in the "Other Rating Factors" column if choosing to report mid-term changes.

<u>NOTE</u>: THE HCPS <u>ANNUAL</u> ASSESSMENT MUST BE LISTED ON THE WORKSHEET EVEN IF REPORTING A SHORT TERM COVERAGE PERIOD FOR THE CORPORATION BECAUSE THE WORKSHEET WILL PROPATE THE HCPS ANNUAL ASSESSMENT BASED ON THE DATES PROVIDED.

surer's Name Insurer's #					New W	orksheet
Date:						
Entity's Name:						
Entity's						
sic Insurance Co	overage limit:		.00 Per Occ.			
			.00 Per Agg.			
te: Manually a	dd a complete					
Entitula Aas	ianad#	From			Specialty	Entity's
Entity's Ass	signea #	Date	Date	Code	Code 80999	Assessn \$0.00
					00999	\$0.00
taupara abarah	olders, members, j	nartnord ind	anandant aan	tractore an	d amplaued be	alth dara pro
(owners, snaren	olders, members,	partifers, into	ependent con	(Iactors ar	HCP's	Other
			Specialty	County		Rating
License#	Name		Code	Code	Assessme	Factors
					1133233	
			-			
				1	1	

C. HOSPITALS (SPECIALTY CODE 80612)

REQUIRED FORMS: EXHIBIT 4 (REMITTANCE ADVICE FORM e-216) EXHIBIT 6 (WORKSHEET FOR HOSPITALS)

NOTE: PENNSYLVANIA LAW REQUIRES HOSPITALS TO HAVE FULL ANNUALIZED, SEPARATE, AND INDIVIDUAL LIMITS. ADDITIONAL INSUREDS MAY NOT SHARE LIMITS WITH A HOSPITAL.

- 1. Determine all of the territories in which the hospital provides services under the same license. (Refer to Exhibit 10)
- 2. Calculate the total prevailing primary premium for a hospital by computing:
 - a. The sum of the annual occupied bed count (patient days divided by 365 and rounded to the nearest <u>whole</u> number no partial numbers) for each of the following bed types: Hospital (acute care), Mental Health/Mental Rehabilitation, Extended Care, Outpatient Surgical, and Health Institution, multiplied by the appropriate rate. (Refer to Exhibit 2)

<u>NOTE</u>: WHEN REPORTING THE LIST OF ANNUAL OCCUPIED BED COUNTS ON EXHIBIT 6 FOR THE HOSPITAL, PLEASE DO <u>NOT</u> INCLUDE NURSING HOME BEDS.

PLUS

- b. The sum of the annual visit count for each of the following visit types: Emergency, Other, Mental Health/Mental Rehabilitation, Extended Care, Outpatient Surgical, Health Institution, and Home Health Care, divided by 100 and rounded to the nearest **whole** number, then multiplied by the appropriate rate. (Refer to Exhibit 2)
- 3. Calculate the assessment for a hospital by multiplying the total prevailing primary premium ("PPP") (the sum of the annual occupied bed and visit counts) by the Experience Modification Factor ("EMF") (as provided by Mcare), then multiplied by the 2017 annual assessment of 19%. (Mcare assessment = PPP x EMF x 19%) See note at bottom of page.
- 4. Apply other applicable assessment rating factors as outlined in Section IV.
- 5. Complete Hospital Worksheet (Exhibit 6) for each territory in which the hospital provides services, under the same license, listing the bed and visit counts separately for each territory and submit with completed Form e-216.

<u>NOTE</u>: EXPERIENCE MODIFICATION FACTOR MUST BE ENTERED AS A NUMBER (DECIMAL) AND NOT AS A PERCENTAGE ON THE HOSPITAL WORKSHEET, EXHIBIT 6 (98.9% SHOULD BE ENTERED AS 0.989).

Insurer's Name: Insurer's #:						New Worksh	eet
Date:							
Hospital's Name:							
Hospital's Address: Basic Insurance Coverage		\$ 500,000.	00 Bor Occ				
basic ilisurance Coverage	minis.	\$2,500,000.					
Note: Manually add a com	nlete tran			6 and attach	this exhibit	*	
Hospital's Assigned			To Date		County	Territor	u
	List of A	Annual Occ	cupied Be	d Counts			
Exposure Type:	Bed Count	Terr. 1 Rates	Terr. 2 Rates	Terr. 3 Rates	Terr. 4 Rates	Subtot	al
Hospital (acute care)	•	7.600.44	3,374.58	4,225,83	6,756.80	\$	-
. ,,		,	,	,	,		
Mental Health/Mental Rehab.	•	3.803.48	1,688.75	2,114.73	3,381,28	\$	
mentai rieattiviilelitai Kelläb.		3,003.40	1,000.73	2,114.73	3,301.20	Ψ	
				45		_	
Extended Care		338.37	150.23	188.13	300.80	\$	-
Out-Patient Surgical		7,600.44	3,374.58	4,225.83	6,756.80	\$	-
Health Institution	•	1,522.70	676.07	846.62	1,353.66	S	_
		1,022.70	0.0.0.	0.10.02	1,000.00		
	List of A	Annual Visi	it Counts				
	Total	•					
	Visit	Terr. 1	Terr. 2	Terr. 3	Terr. 4		
Exposure Type:	Count*	Rates	Rates	Rates	Rates	Subtot	al
Emergency		\$ 759.73	\$ 337.33	\$ 422.41	\$ 675.40	\$	-
Other		\$ 303.89	\$ 134.93	\$ 168.97	\$ 270.16	S	_
outer		V 000.00	Ψ 104.00	V 100.01	V 270.10	-	
Mantal Haallhallhall Batal		E 400.05	\$ 84.32	\$ 105.58	E 460.04	e e	
Mental Health/Mental Rehab.		\$ 189.95	\$ 84.32	\$ 105.58	\$ 168.84	\$	-
Extended Care		\$ 16.86	\$ 7.50	\$ 9.36	\$ 15.01	\$	-
Out-Patient Surgical		\$ 759.73	\$ 337.33	\$ 422.41	\$ 675.40	\$	-
Health Institution		\$ 113.94	\$ 50.60	\$ 63.36	\$ 101.30	S	_
		\$.10.04	\$ 50.00	2 30.00	\$.01.00	*	
Home Health Care	-	£ 400.05	E 0430	e 105.50	C 460.04	· ·	
	 	\$ 189.95 ount." The sprea		\$ 105.58			_
Enter the ac	tual VISITUO	unt. The sprea		vailing Prima			
			116	rannig i mili	ary i rommum	Ψ	
	Exp	erience Modi	fication Facto	or (as provide	ed by Mcare)		1.00
			2017 Mcare				199

Hospital Worksheet

NOTE: THE HOSPITAL WORKSHEET MULTIPLIES THE BED COUNTS BY THE TERRITORY RATE TO REACH THE SUBTOTAL AMOUNT. IT DIVIDES THE VISIT COUNTS BY 100 FIRST, THEN MULTIPLIES BY THE TERRITORY RATE TO REACH THE SUBTOTAL AMOUNT. ALL COUNTS SHOULD BE ENTERED AS AN ANNUAL AMOUNT. ALTHOUGH HOSPITALS' ASSESSMENTS ARE BASED ON A TOTAL OF BEDS AND VISIT COUNTS PER TERRITORY, ASSESSMENTS FOR PHYSICIANS, PODIATRISTS, AND CERTIFIED NURSE MIDWIVES EMPLOYED BY HOSPITALS ARE BASED ON THE HIGHEST RATED TERRITORY IN WHICH THE HEALTH CARE PROVIDER PRACTICES.

D. NURSING HOMES (SPECIALTY CODE 80924)

REQUIRED FORMS: EXHIBIT 4 (REMITTANCE ADVICE FORM e-216) EXHIBIT 7 (WORKSHEET FOR NURSING HOMES)

NOTE: PENNSYLVANIA LAW REQUIRES NURSING HOMES TO HAVE FULL ANNUALIZED, SEPARATE, AND INDIVIDUAL LIMITS. ADDITIONAL INSUREDS MAY NOT SHARE LIMITS WITH A NURSING HOME.

- 1. Determine all of the territories in which the nursing home provides services under the same license. (Refer to Exhibit 10)
- 2. Calculate the total prevailing primary premium by computing the sum of the annual occupied bed count (patient days divided by 365 and rounded to the nearest **whole** number) for the appropriate bed type: Convalescent or Skilled Nursing, multiplied by the appropriate rate. (Refer to Exhibit 2)

Each nursing home must report either convalescent bed counts or skilled nursing bed counts, not both. If 50% or more of patients are age 65 and under, all bed counts must be reported as convalescent. If 50% or more of patients are over age 65, all bed counts must be reported as skilled nursing.

NOTE: WHEN REPORTING THE LIST OF ANNUAL OCCUPIED BED COUNTS ON EXHIBIT 7 FOR THE NURSING HOME, PLEASE DO NOT INCLUDE ANY HOSPITAL BEDS.

- 3. Calculate the assessment for a nursing home by multiplying the total prevailing primary premium by the 2017 annual assessment of 19%.
- 4. Apply other applicable assessment rating factors as outlined in Section IV.
- 5. Complete a Nursing Home Worksheet (Exhibit 7) for each territory in which the nursing home provides services, under the same license, listing the bed counts separately for each territory and submit with completed Form e-216.

Insurer's Name Insurer's # Date: Nursing Home Name: Nurs.Home's Address: Basic Insurance Coverage Note: Manually add a complet	\$1,500,000	.00 Per Agg] .		New Worksheet	
	From	To	County			
Nursing Home's Assigned #	Date	Date	Code	Territory 0		
List	Annual Occu	pied Bed	Counts			
Exposure Type Bed C	Terr. 1	Terr. 2 Rates	Terr. 3 Rates	Terr. 4 Rates	Prevailing Primary Premium	
Convalescent	\$ 516.81	\$ 229.49	\$287.37	\$ 459.46	\$ -	
or						
Skilled Nursing	\$ 425.63	\$ 188.99	\$236.65	\$ 378.39	\$ -	
I control of the cont		Lienton	dus at 1 Jeurs ac	y Premium	u.	

Nursing Home Worksheet

E. PRIMARY HEALTH CENTERS (SPECIALTY CODE 80614)

REQUIRED FORMS: EXHIBIT 4 (REMITTANCE ADVICE FORM e-216)

EXHIBIT 8 (WORKSHEET FOR PRIMARY HEALTH CENTERS)

NOTE: PENNSYLVANIA LAW REQUIRES PRIMARY HEALTH CENTERS TO HAVE FULL ANNUALIZED, SEPARATE, AND INDIVIDUAL LIMITS. ADDITIONAL INSUREDS MAY NOT SHARE LIMITS WITH A PRIMARY HEALTH CENTER.

- 1. Determine all of the territories in which the primary health center provides services under the same license. (Refer to Exhibit 10)
- 2. Calculate the total prevailing primary premium by computing the sum of the annual visit count for each of the following visit types: Emergency, Other, Mental Health/Mental Rehabilitation, Outpatient Surgical, and Home Health Care divided by 100, then multiplied by the appropriate rate. (Refer to Exhibit 2)
- 3. Calculate the assessment for a primary health center by multiplying the total prevailing primary premium by the 2017 annual assessment of 19%.
- 4. Apply other applicable assessment rating factors as outlined in Section IV.
- 5. Complete a Primary Health Center Worksheet (Exhibit 8) for each territory in which the primary health center provides services, under the same license, listing the visit counts separately for each territory and submit with completed Form e-216.

Insurer's Name Insurer's # Date						New Worksheet
Primary Health Ctr. Name PHC's Address						
Basic Insurance Coverage limit	S:	\$1,500,000	.00 Per Occ] .	akikik	
Note: Manually add a compl	ete transacti	From		and attach		IC.
Primary Health Ctr's Ass	igned #	Date	Date	Code	Terr.	
					0	
	List	t Annual V	isit Count	S		
Exposure Type	Total Visit Count	Terr. 1 Rates	Terr. 2 Rates	Terr. 3 Rates	Terr. 4 Rates	Subtotal
Emergency		\$747.59	\$331.91	\$415.67	\$664.60	\$0.00
Other		\$299.04	\$132.76	\$166.27	\$265.85	\$0.00
Mental Health/Mental Rehab.		\$186.92	\$83.00	\$103.93	\$166.18	\$0.00
Out-Patient Surgical		\$747.59	\$331.91	\$415.67	\$664.60	\$0.00
Home Health Care		\$186.92	\$83.00	\$103.93	\$166.18	\$0.00
			Prev		ry Premium	
				Mcare A	Assessment	\$0.00

Primary Health Center Worksheet

F. BIRTH CENTERS (SPECIALTY CODE 80402)

REQUIRED FORMS: EXHIBIT 4 (REMITTANCE ADVICE FORM e-216) EXHIBIT 9 (WORKSHEET FOR BIRTH CENTERS)

NOTE: PENNSYLVANIA LAW REQUIRES BIRTH CENTERS TO HAVE FULL ANNUALIZED, SEPARATE, AND INDIVIDUAL LIMITS. ADDITIONAL INSUREDS MAY NOT SHARE LIMITS WITH A BIRTH CENTER.

- 1. Determine all of the territories in which the birth center provides medical or healthcare services under the same license. (Refer to Exhibit 10)
- 2. Calculate the assessment by computing the sum of 25% of the total 2017 assessments for all HCPs who use the facility or who have an ownership interest. (Refer to Example 3)

Example 3

Three health care providers whose specialty codes are 08029 use or have an ownership interest in Birth Center "X" in territory 1.

License #	Name	Specialty Code	County Code	HCP's	Other Rating Factors
Electise #	Tunic	Code	Couc	2 IBBCBBIIICIIC	1 detois
MD654321 MD054321E MD246810	Jane Smith Sally Jones Joseph Miller	08029 08029 08029	51 51 51	\$19,480 \$ 9,740 \$19,480	PT 08

The sum of the total 2017 assessments for all health care providers who use the facility or who have an ownership interest in Birth Center "X" is 48,700 (19,480, 9,740, 19,480=48,700). The 2017 assessment owed by Birth Center "X" is 12,175 (48,700 x 25% = 12,175).

3. Complete a Birth Center Worksheet (Exhibit 9) for each territory in which the birth center provides services, under the same license and submit with completed Form e-216.

Insurer's Name						_			
Insurer's #						New Worksheet			
Date:									
Birth Center's Name:									
Birth Center's Address:									
Limits \$ 500,000.00 Per Occ.									
\$1,500,000.00 Per Agg.									
Note: Manually add a co	mplete transa	ction line	to Form	e-216 and	attach this ex	hibit.			
Birth Center's Assigned #		From Date	To Date	County Code	Specialty Code	Birth Center's Assessment			
					80402	\$0.00			
List all shareholders, owners, partners and employed health care providers									
`					`				
License #	icense # Name		County Code	Specialty Code	ty HCP's Annual Other Rati Assessment Factors				

Birth Center Worksheet

G. SELF-INSURED ENTITIES

REQUIRED FORM: EXHIBIT 4 (REMITTANCE ADVICE FORM e-216)

NOTE: PENNSYLVANIA LAW REQUIRES SELF-INSUREDS TO HAVE FULL ANNUALIZED, SEPARATE, AND INDIVIDUAL LIMITS. ADDITIONAL INSUREDS MAY NOT SHARE LIMITS WITH A SELF-INSURED.

- 1. Self-insured entities should follow the same procedures as primary insurers when submitting the Form e-216. All renewals and endorsements to the plan, including additions and deletions, should be received by Mcare within 60 calendar days of the effective date of the renewal, additions, and/or deletions in order to be considered timely.
- 2. The worksheets listed below are also to be used by self-insured entities, when applicable, and must be completed and submitted along with a completed Form e-216.
 - Exhibit 5 (Worksheet for Partnerships, Professional Associations and Professional Corporations)
 - Exhibit 6 (Worksheet for Hospitals)
 - Exhibit 7 (Worksheet for Nursing Homes)
- **H. TELEMEDICINE** For purposes of calculating the assessment, telemedicine is the electronic transmission of services from a remote location by a HCP licensed in Pennsylvania. Telemedicine could range from a telephone consultation to reading x-rays to robotic surgery.

SECTION IV - ADDITIONAL ASSESSMENT RATING FACTORS

In addition to the above information, there are other factors that affect the HCP's assessment that are listed below:

- **A. PART-TIME** Physicians, podiatrists, and certified nurse midwives who advise their primary insurer or self-insurer in writing that they practice on annual average:
 - "08" 8 hours or less per week shall be charged 50% of the otherwise applicable Mcare assessment (50% discount).
 - "16" 16 hours or less, but more than 8 hours per week, shall be charged 65% of the otherwise applicable Mcare assessment (35% discount).
 - "24" 24 hours or less, but more than 16 hours per week, shall be charged 80% of the otherwise applicable Mcare assessment (20% discount).

NOTE: PART-TIME DISCOUNTS ARE NOT AVAILABLE TO HEALTH CARE PROVIDERS REPORTED WITH AN FTE FACTOR LESS THAN 1.000.

- **B. NEW PHYSICIANS OR NEW PODIATRISTS** These providers may receive the discount indicated from the otherwise applicable assessment:
 - "Y1" Charge 25% of the otherwise applicable assessment for the first year of coverage (75% discount).
 - "Y2" Charge 50% of the otherwise applicable assessment for the second year of coverage (50% discount).
 - "Y3" Charge 75% of the otherwise applicable assessment for the third year of coverage (25% discount).

The first year of coverage for a new physician or a new podiatrist begins on the date medical liability coverage is effective if such coverage is effective within six months after:

- 1. The completion of (a) a residency program, (b) a fellowship program in their medical specialty, or (c) podiatry school or
- 2. The fulfillment of a military obligation in remuneration for medical school tuition.

Such physicians or podiatrists must be either joining a medical group or opening their own medical practice. If the initial coverage is effective more than six months after (1) or (2) above first occurs, the physician or podiatrist will be considered to be in the year of coverage that would apply if coverage had been effective within six months after (1) or (2) above.

NOTE: A HEALTH CARE PROVIDER MAY ONLY USE ONE LIFETIME (Y1, Y2, Y3) SERIES OF NEW PHYSICIAN OR NEW PODIATRIST DISCOUNT. THIS DISCOUNT IS NOT AVAILABLE TO CERTIFIED NURSE MIDWIVES.

- **C. RESIDENTS AND FELLOWS** may receive the discount indicated from the otherwise applicable assessment:
 - "R" Charge 50% of the otherwise applicable assessment for a Resident (50% Discount).
 - "F" Charge 50% of the otherwise applicable assessment for a Fellow (50% Discount).

A resident or fellow is a physician or podiatrist enrolled in a medical, osteopathic, or podiatry residency or fellowship program who has successfully completed the prescribed period of postgraduate education that is necessary under applicable law to become eligible for unrestricted medical, osteopathic, or podiatry licensure in the Commonwealth of Pennsylvania.

NOTE: RESIDENT/FELLOW AND NEW PHYSICIAN DISCOUNTS CANNOT BE USED TOGETHER.

D. SLOT POSITIONS Slot rating is limited to (a) employees of an institution licensed as a hospital or (b) a physician practice plan owned by a hospital or that hospital's corporate parent organization. Slot rating is used to account for certain risks (see notation below) associated with a block of inhospital clinical medical service exposures (i.e., several physicians rotating through one full-time equivalent position). The slot positions must be within the scope of duties and normal business of the institution and within a single medical specialty and job description. When added together, all HCPs within this one slot or block of exposure must equal one Full-Time Equivalent ("FTE").

When multiple HCPs fill a slot-rated position, the assessment shall be appropriately divided among them on a pro rata basis for the FTE position. If the aggregate hours of clinical time of those filling a slot exceed 40 hours per week, a new slot must be created. Each HCP in a slot must be reported to Mcare with full, separate and individual coverage limits. Such coverage is available only for the individual professional liability of the HCPs within the slot and is not available for entities. The number of HCPs in any one slot shall be limited to 12.

Slot rating shall be limited to the following specialty codes:

Anesthesiology - Excl Maj S*	02083	Neurology - Excl Maj S	02511				
General or Family Practice - NS	01520	Neurosurgery	10011				
General Surgery and	07043	Obstetrics/Gynecology*	08029				
Internal Medicine - Maj S		Orthopedic Surgery	09013				
Hematology - NS	00508	Pathology - NS	00715				
Hospitalist - NS	01522	Pediatrics - NS	01067				
Infectious Diseases - NS	01540	Psychiatry - NS*	00619				
Intensive Care Medicine	01589	Radiology - Excl Maj S*	02260				
Internal Medicine - NS	01510	Rehabilitation/Physiatry - NS	00621				
Internal Medicine*	03010	Trauma - Maj S	07084				
Neonatology - NS	01541	Urgent Care - Excl Maj S*	03531				
*See Exhibit 3 for Complete Specialty Code Description							

Slot coverage is not available to HCPs associated with group practices for non-hospital environments or to groups that contract to provide medical services within a hospital. Slot rating is not available to a HCP who works full-time in one specialty (37.5 hours or more per week) at an institution, unless the position is a rotating resident position.

NOTE: PART-TIME DISCOUNTS ARE NOT AVAILABLE TO HEALTH CARE PROVIDERS REPORTED IN A SLOT.

When a HCP leaves a slot-rated position, but the slot remains open, slot tail must be reported for the HCP who is leaving. Please provide notification to Mcare in the e-mail transmitting the e-216 when a new slot is opened or an existing slot is closed. If the last HCP in a slot leaves and the slot closes, tail must be reported for the entire slot on that last HCP's reported tail coverage. Indicate the retroactive date of the slot in the e-mail transmitting the e-216 and the retroactive date of the HCP on the e-216.

NOTE: SLOT TAIL COVERAGE MUST PROVIDE EACH HEALTH CARE PROVIDER A SEPARATE AND INDIVIDUAL COVERAGE LIMIT.

E. LOCUM TENENS Taken from the Latin "to hold the place of, to substitute," a locum tenens health care provider is one who contracts with a medical facility or group to temporarily supply health care services while a permanent HCP is absent for a specified length of time. This term also includes HCPs who are temporarily engaged to assist during peak periods of the year, test market new services in a community, expand services into new geographical areas, and care for patients while new permanent HCPs are recruited.

INDIVIDUAL LOCUM TENENS POLICIES For individual physicians, certified nurse midwives, and podiatrists who provide health care services in locum tenens and are participating HCPs, the assessment shall be reported on a short-term basis for the specific dates being covered. If basic insurance coverage is written on a claims-made basis, tail coverage or its substantial equivalent must be obtained and reported to Mcare upon termination of the claims-made coverage.

<u>NOTE</u>: A DECLARATION OF COMPLIANCE FORM ("DOC") MAY NEED TO BE COMPLETED FOR ANY GAPS IN COVERAGE. TO COMPLETE THE DOC, GO ONLINE AT <u>WWW.INSURANCE.PA.GOV/MCARE</u> SELECT "YOUR MCARE COVERAGE AND COMPLIANCE". CLICK ON THE LINK "COMPLIANCE FORM" UNDER "DECLARATION OF COMPLIANCE".

GROUP LOCUM TENENS POLICIES The assessment for physicians, certified nurse midwives, and podiatrists groups, who provide health care services in locum tenens and are participating HCPs, shall be prorated through use of Full-Time Equivalents ("FTE") and reported as follows:

NOTE: EACH HEALTH CARE PROVIDER MUST BE PROVIDED A SEPARATE AND INDIVIDUAL COVERAGE LIMIT.

1. **Annual Policy Period** Calculate the FTE based on the estimated total number of days included for each locum tenens assignment. At the end of the policy period, the FTE should be adjusted for actual total number of days included for each assignment. (Refer to Example 4) The "actual" total number of days worked during the prior year should be used, at minimum, to calculate the FTE for the next renewal period, or an insufficient assessment may result.

Example 4:

The policy period reported is 2/1/17 - 2/1/18. A health care provider has the following assignments in PA: 2/6/17-2/25/17 (20 days), 5/1/17-5/26/17 (26 days), 7/1/17-7/26/17 (26 days) = a total of 72 days of locum tenens assignment in PA divided by 365 days a year (72 \div 365 = 0.197). The FTE reported would be 0.197. Note: 365 days should also be used in a leap year.

2. **Mid-term Additions** When adding a HCP to a group locum tenens policy mid-term, the preferred method is to use the start date of the HCP as the inception and retroactive date. Please note, the FTE must be based on the actual number of days in the policy period (HCP's inception date to expiration date). At the end of the policy period, the FTE should be adjusted for actual total number of days included for each assignment.

Example 5:

The group policy period is 7/1/17 - 7/1/18. The health care provider's start date is 10/1/17. The policy period reported for this health care provider is 10/1/17 - 7/1/18.

The health care provider has the following assignments in PA: 10/6/17 - 10/25/17 (20 days), 1/1/18 - 1/26/18 (26 days), 5/1/18 - 5/26/18 (26 days) = a total of 72 days of locum tenens assignment in PA divided by 273 days in the policy period ($72 \div 273 = 0.264$). The FTE reported would be 0.264.

NOTE: THE E-216 FURTHER PRORATES BASED ON THE DATES OF COVERAGE PROVIDED.

Tail coverage or its substantial equivalent must be provided and reported for health care providers who end their assignments in Pennsylvania with the locum tenens group if coverage is written on a claims-made basis. Tail coverage must provide each health care provider with separate and individual coverage limits.

NOTE: PART-TIME DISCOUNTS ARE NOT AVAILABLE TO HEALTH CARE PROVIDERS REPORTED WITH AN FTE FACTOR LESS THAN 1.000.

F. BIFURCATION ("**BIFU**") If a HCP changes the effective date of their professional liability coverage and that change results in a HCP receiving more than 12 months of the same assessment rate, then the appropriate assessment will be bifurcated to include the assessment percentages applicable to each calendar year over which the new policy is in effect. This allows only 12 months maximum at the same assessment rate for the year that the policy effective date was changed. Report each portion of the bifurcated assessment on separate Form e-216s applicable to the rating year that is being paid (i.e., for the example the report on the next page 7/1/17 to 1/1/18 on a 2017 Form e-216 using the 2017 rates and report 1/1/18 to 7/1/18 on a 2018 Form e-216 using the 2018 rates). Indicate "BIF1" or "BIF2" in the Comment column of the Forms e-216 on the respective line of coverage. (Refer to Example 6)

Mcare will consider the assessment for the second portion of a bifurcated assessment as being timely remitted when paid to Mcare within 60 days of the beginning date of the second portion of the bifurcated period. In example 6, the second payment is due to Mcare within 60 days of January 1, 2018.

<u>TIP</u>: Select a due date for your invoice for the second portion of the bifurcation which allows sufficient time for you to comply with the 60 day reporting requirement.

NOTE: THE ASSESSMENT FOR SUBSEQUENT ANNUAL RENEWALS SHOULD NOT BE BIFURCATED AGAIN AND MAY RESULT IN A HEALTH CARE PROVIDER RECEIVING MORE THAN 12 MONTHS OF THE SAME ASSESSMENT RATE.

Example 6:

A health care provider has a policy from February 1, 2017 to February 1, 2018. The 2017 assessment (19%) was reported on this policy. On July 1, 2017, the health care provider cancels his policy and purchases a new policy for the period of July 1, 2017 to July 1, 2018.

- (1) The assessment shall be prorated from July 1, 2017 to January 1, 2018 using the 2017 assessment (19%).
- (2) The policy period from January 1, 2018 to July 1, 2018 shall be prorated by using the 2018 assessment (%TBD)*.
- (3) Upon renewal of the July 1, 2018 policy, the 2018 assessment (%TBD)* will be applied for the full annual period.

2/1/2017 to 2/1/2018 - 2017 rates (19%)

Cancelled (7/1/2017 to 2/1/2018) - 2017 rates (19%)

7/1/2017 to 1/1/2018 - 2017 rates (19%) Bifurcated

1/1/2018 to 7/1/2018 - 2018 rates (%TBD) Bifurcated

7/1/2018 to 7/1/2019 - 2018 rates (%TBD)

^{*} This rate has yet to be determined.

SECTION V - NONPARTICIPATING TRANSMITTAL (FORM e-316)

A. GENERAL INFORMATION The Nonparticipating Transmittal Form e-316 is the form to be used by primary insurers and self-insurers who provide coverage to nonparticipating HCPs. A nonparticipating HCP is a HCP as defined in Section 103 of Act 13 that conducts less than 50%, but more than 0% of their health care business or practice within this Commonwealth and does not choose to participate in Mcare. The health care business or practice, as defined in Section 702, is based on the number of patients to whom health care services are rendered by a HCP within an annual period.

Nonparticipating HCPs must secure basic insurance coverage limits as required by and consistent with Act 13 of 2002. Current coverage limits are \$1 million per occurrence or claim and \$3 million per annual aggregate.

2017 Nonparticipating Transmittal Form (FORM e-316) Proof of insurance for health care providers practicing less than 50% but more than 0% in PA and not choosing to participate in Mcare Insurance Company Name Date: Enter Today's Date Contact Person's Name									For Fund's Use Only DO NOT CREATE HEADER Receipt Date			
· ·			Insurance Company Address							Carrier Code		
Limits:	Limits: \$1,000,000.00/\$3,000,000.00 Contact Person's Telephone # Contact Person's Fax # Contact Person's Email Email completed e-316 to: ra-in-remittance@pa.gov							Count	0			
1:		From	To		Retro		Pol.	Locum	Cnty	Spec.	Carrier's	
License #	Name	Date	Date	Cancel Date	Date	Carrier's Policy #	Type	Tenens	Code	Code	Premium	Comment

Nonparticipating Form e-316

B. ELECTRONIC SUBMISSIONS The Nonparticipating Transmittal Form e-316 can be found as a tab (e-316) on the Exhibit 4 - Electronic Remittance Advice Form e-216 and is listed as Exhibit 4A in this Manual. The preferred method for primary insurers and self-insurers submitting coverage to Mcare is to do so electronically via the following e-mail address: ra-in-remittance@pa.gov. A hard copy Nonparticipating Transmittal Form 316 is no longer required when submitting your e-316/e-216. An e-316 submitted electronically in a .pdf format will be rejected.

SECTION VI - CLAIMS MADE COVERAGE REQUIREMENTS AND REPORTING

- **A. GENERAL INFORMATION** Following cancellation, termination or nonrenewal of claims made coverage ("end of coverage"), a health care provider is required by Pennsylvania law to provide for claims made after the end of coverage. A primary insurer writing claims-made medical professional liability insurance is required by Pennsylvania law to offer such coverage for a period of 60 calendar days after the end of coverage.
- **B. EXTENDED REPORTING COVERAGE** Contemporaneous with the end of coverage of a claims made policy, a health care provider must secure coverage for claims that are made against them after the date of policy expiration. Coverage can be obtained from the primary insurer of the expiring policy, often referred to as "tail coverage", or from a new insurer authorized to write medical professional liability insurance in Pennsylvania providing policy retroactive dates that cover the expiring coverage time periods, often referred to as "nose coverage".
- **C. REPORTING EXTENDED REPORTING COVERAGE GENERALLY** Meare recognizes two types of tail coverage for Meare reporting and coverage purposes. Please select from one of the following two options when reporting tail coverage:
 - "ERP" this type of tail coverage shares the aggregate limit of the claims made coverage that is ending.
 - "SAT" this type of tail coverage <u>does not</u> share the aggregate limit of the claims made coverage that is ending. Rather, this type of tail coverage provides the HCP a new aggregate limit.
- **D. REPORTING EXTENDED REPORTING COVERAGE WITH A RETROACTIVE DATE PRIOR TO JANUARY 1, 1997** Prior to January 1, 1997, the assessment was based on the cost of the basic insurance coverage and not the prevailing primary premium. Thus, when there was an end of coverage for claims-made coverage, a surcharge was paid on the extended reporting coverage. Given the passage of time, claims that would be reported with incident dates prior to January 1, 1997 would not require basic insurer premium and thus Mcare will not require a surcharge for tail coverage with a retroactive date prior to January 1, 1997.

SECTION VII - JUA DEFINITIONS

The definitions supplied in this Section are in accordance with the JUA. When completing the necessary forms and/or worksheets, it is important that you keep the following definitions in mind:

Beds

The number of beds equals the daily average number of occupied beds, cribs, and bassinets used for patients during the previous policy period. The unit of exposure is each bed, computed by dividing the sum of the daily numbers of beds, cribs, and bassinets used for patients for each day of the policy period, by the number of days in such period.

Convalescent Facilities

Convalescent Facilities are free-standing facilities which provide skilled nursing care and treatment for patients requiring continuous health care, but do not provide any hospital services (such as surgery) and 50% or more of their patients are 65 and under.

Extended Care

All beds located within a hospital, licensed by the state and utilized for patients requiring either skilled nursing care or the supervision of skilled nursing care on a continuous and extended basis.

Outpatient Surgical

Outpatient Surgical Facilities are facilities that provide surgical procedures on an outpatient (same day) basis. Beds are used primarily for recovery purposes, and overnight stays, if any, are the exception.

Skilled Nursing Facilities

Skilled Nursing Facilities are freestanding facilities which provide the same service as a Convalescent Facility, except that 50% or more of their patients are over 65.

Visits

The number of visits equals the total number of visits to the institution (regardless of the number of visits to particular departments within such institution) by outpatients (patients not receiving bed and board services), during the previous policy period. The unit of exposure is 100 visits each.

SECTION VIII - FORM e-216 CHECKLIST

Checklist - Finalizing Your Submission

- Are you using the correct Form e-216 year? (Form e-216 year = rates used)
- ✓ Have you filled in the carrier name, carrier code, and contact information?
- ✓ Have you completed the contact information fields using the information of the person who should be contacted in case there are any questions with the Form e-216?
- ☑ If money is due to Mcare, does the Form e-216 submission have the check, ACH or Wire # in cell Q2 of the Form e-216?
- ☑ Does the Form e-216 have the check, ACH or Wire amount in cell Q3 of the Form e-216?
- ☑ If you are utilizing a credit, have you completed the credit balance fields on the Form e-216?
- ✓ Have specialties, classes & territories changed from last year?
- ✓ Are related license or assigned numbers placed in Cell B4 or Column V?
- ✓ Are they correct? (BC#, GP#, HS#, MC#, NC#, PC#)

License numbers? (www.licensepa.state.pa.us)

- ✓ Have MT/OT's changed to MD/OS's?
- ✓ Have they been validated for accuracy?

Midterm additions

- ✓ Are they being added to a master policy?
- ✓ If so, are you using the correct Form e-216 for the policy year?

Corrections

- ✓ Have you used CORR in the comment column?
- Did you include a description of what is being submitted in the body of the email? A cover letter is no longer required, but information formerly contained in the cover letter should be provided here.

Hospital only

- ✓ Are the specialties eligible to be slot rated?
- ✓ At renewal, do the FTEs add up to a whole number for each slot?

Support Documents

- ✓ Have you included all supporting documentation as a separate attachment, such as Articles of Incorporation?
- ✓ Have you included all applicable worksheets?

Sending

- ✓ Have you e-mailed your Form e-216 to the remittance e-mail address with the correct subject line? E-mail address: <u>ra-in-remittance@pa.gov</u>
- ☑ If you are sending a payment it must be sent to Mcare at the same time the Form e-216 is e-mailed

SECTION IX - CHANGES TO MEDICAL SPECIALTIES/TERRITORIES

A. CHANGES TO A DIFFERENT CLASS FOR 2017:

NONE

B. CHANGES TO TERRITORIES FOR 2017:

NONE

4

SECTION X - LIST OF EXHIBITS

EXHIBIT#	TITLE	DESCRIPTION	PAGE#
1	RATES for Physicians, Surgeons, Podiatrists and Certified Nurse Midwives	Rates by Territory & Classification	40
2	RATES for Hospitals, Nursing Homes and Primary Health Centers	Rates by Territory & Exposure Type	41
3	SPECIALTY CLASSIFICATION CODES for Physicians, Surgeons, and Other Health Care Providers (JUA)	Lists Specialty Code Descriptions by Classifications	42
4	REMITTANCE ADVICE FORM e-216 Electronic form available on our website www.insurance.pa.gov Exhibit 4 – Electronic Remittance Advice Form e-216 Tab "e-216"	Required Form to Report all Coverage and Financial Transactions	51
4A	NONPARTICIPATING TRANSMITTAL FORM e-316 Electronic form available on our website www.insurance.pa.gov Exhibit 4A – Electronic Remittance Advice Form e-216 Tab "e-316"	Form Used by Carriers to Report Coverage Provided to Non- Participating Health Care Providers	52
5	WORKSHEET for Partnerships, Professional Associations and Professional Corporations Electronic form available on our website www.insurance.pa.gov Exhibit 5 – Electronic Remittance Advice Form e-216 Tab "Corp WS"	Rates by Individual Health Care Providers Policy Information	53
6	WORKSHEET for Hospitals Electronic form available on our website www.insurance.pa.gov Exhibit 6 – Electronic Remittance Advice Form e-216 Tab "Hosp WS"	Rates for Bed and Visit Counts by Exposure Type & Territory	54

7	WORKSHEET for Nursing Homes Electronic form available on our website www.insurance.pa.gov Exhibit 7 – Electronic Remittance Advice Form e-216 Tab "NC WS"	Rates for Bed Counts by Exposure Type & Territory	55
8	WORKSHEET for Primary Health Centers Electronic form available on our website www.insurance.pa.gov Exhibit 8 – Electronic Remittance Advice Form e-216 Tab "PHC WS"	Rates for Visit Counts by Exposure Type & Territory	56
9	WORKSHEET for Birth Centers Electronic form available on our website www.insurance.pa.gov Exhibit 9 – Electronic Remittance Advice Form e-216 Tab "BC WS"	Rates by Individual Health Care Providers Policy Information	57
10	COUNTY CODE LIST	Lists all County Codes & Territory Distribution	58

V

Exhibit 1 Year 2017 19%

Physicians, Surgeons, Podiatrists, and Certified Nurse Midwives Prevailing Primary Premium/ Assessment

Class			ritory 1 Territory 2 Territory 3 Territ				Territo	Territory 6		Territory 7		Class			
Class	PPP	Assess	PPP	Assess	PPP	Assess	PPP	Assess	PPP	Assess	PPP	Assess	PPP	Assess	Class
005	4,243	806	2,309	439	2,703	514	3,324	632	3,573	679	2,838	539	3,324	632	005
006	8,310	1,579	4,099	779	4,956	942	6,309	1,199	6,851	1,302	5,249	997	6,221		006
007	14,812	2,814	6,960	1,322	8,558	1,626	11,082	2,106	12,092	2,297	9,105	1,730	11,082	2,106	
010	10,682	2,030	5,143	977	6,270	1,191	8,051	1,530	8.763	1,665	6.656	1,750	8,051	1,530	
012	30,762	5,845	13,978	2,656	17,395	3,305	22,790	4,330	24,948	4,740	18,564	3,527	21,404	4,067	
015	21,972	4,175	10,110	1,921	12,525	2,380	16,337	3,104	17,862	3.394	13,351	2,537	15,616		015
017	21,572	4,175	9,905	1,882	12,323	2,331	15,995	3,039	17,662	3,323	13,074	2,484	15,853	3,012	
020	24,916	4,734	11,405	2,167	14,156	2,690	18,498	3,515	20,236	3,845	15,074	2,868	17,252		020
022	34,532	6,561	15,637	2,107	19,483	3,702	25,557	4,856	27,986	5,317	20,799	3,952	23,481		022
025	37,519	7,129	16,951	3,221	21,138	4,016	27,749	5,272	28,893	5,490	22,570	4,288	24,468	4,461	
030	34,109	6,481	15,450	2,936	19,249	3,657	25,246	4,797	27,645	5,253	20,548	3,904	23,938	4,548	
035	51,478	9,781	23,093	4.388	28,871	5,485	37,995	7,219	41,265	7.840	30,848	5,861	34,246	6,507	
050	44.678	8,489	20,101	3,819	25.104	4,770	33,004	6,271	36,164	6.871	26.816	5,001	32,523	_	050
060	52,092	9,897	23,363	4,439	29,211	5,550	38,446	7.305	42,139	8.006	31,212	5,930	38,267	7,271	060
070	82,509	15,677	36,746	6,982	46,062	8,752	60,772	11,547	66,655	12,664	49,249	9,357	58,428		070
080	102,525	19,480	45,554	8,655	57,151	10,859	75,464	14,338	82,789	15,730		11,613	69,988		080
090	55,121	10,473	24,696	4,692	30,889	5,869	40,669	7,727	44,581	8,470	33,008	6,272	40,669	7,727	090
100	158,466		70,168	13,332	88,143	16,747	116,524	22,140	127,877	24,297	94,292	17,915	111,901	21,261	_
120	4,984	947	2,635	501	3,114	592	3,868	735	4,170	792	3,277	623	3,868		120
130	36.058	6,851	16.308	3.099	20.328	3,862	26,676	5,068	27,683	5.260	21,704	4,124	23.024	4,375	
900	33,071	6.283	14.994	2.849	18,674	3,548	24,484	4,652	26,434	5,022	19,933	3,787	21,993	_	900
700	33,071	0,203	14,554	2,043	10,074	3,340	24,404	4,032	Certified N	-,				4,173	700
									Podiatrist 1						
Podiatrist Surgical = 130 80994 Territory 1= Philadelphia (51)															
		•		05 06 0	0 10 12	14 16	10 21 24	27 32 3	24 26 29 4	1 42 44	17 10 4	50 52 52	, 55-62, 64,	66 67)	
													, 33-02, 04, Washington		
	_							Clear ne	iu (17), Dai	ириші (22)	, Jeners	on (33),	w asimigton	(65)	
Territory 5				(23), LUZ	erne (40), Merce	EI (43)								
			,	umbia (10	Central	rd (20) E	nio (25) I-		27) Inhiat-7	20) Mac	n (45) 3.4	[antaon: -	n. (16) Na41-	ameter (10)
remitory 0=	Schuylkill	•), CIAWIO	14 (20), E	ne (23), L2	iwience (.	, Lenigh (.	os), ivionro	e (43), IVI	ontgomer	ry (46), North	ampton (+0),
Territory 7	_		unoreian	u (03)											
Territory 7= Blair (07)															

EXHIBIT 2

Year 2017 Prevailing Primary Premiums Rates for Hospitals, Nursing Homes and Primary Health Centers

EXPOSURE BASE	Exposure Type	RATE	RATE	RATE	RATE
			Terri	tory	
	HOSPITALS	1	2	3	4
Per Occ Bed	Hospital (Acute Care)	7,600.44	3,374.58	4,225.83	6,756.80
Per Occ Bed	Mental Health/Mental Rehabilitation	3,803.48	1,688.75	2,114.73	3,381.28
Per Occ Bed	Extended Care	338.37	150.23	188.13	300.80
Per Occ Bed	Outpatient Surgical	7,600.44	3,374.58	4,225.83	6,756.80
Per Occ Bed	Health Institution	1,522.70	676.07	846.62	1,353.66
Per 100 Visits	Emergency	759.73	337.33	422.41	675.40
Per 100 Visits	Other	303.89	134.93	168.97	270.16
Per 100 Visits	Mental Health/Mental Rehabilitation	189.95	84.32	105.58	168.84
Per 100 Visits	Extended Care	16.86	7.50	9.36	15.01
Per 100 Visits	Outpatient Surgical	759.73	337.33	422.41	675.40
Per 100 Visits	Health Institution	113.94	50.60	63.36	101.30
Per 100 Visits	Home Health Care	189.95	84.32	105.58	168.84
	NURSING HOME	S			
Per Occupied Bed	Convalescent	516.81	229.49	287.37	459.46
Per Occupied Bed	Skilled Nursing	425.63	188.99	236.65	378.39
	PRIMARY HEALTH CE	NTERS			
Per 100 Visits	Emergency	747.59	331.91	415.67	664.60
Per 100 Visits	Other	299.04	132.76	166.27	265.85
Per 100 Visits	Mental Health/Mental Rehabilitation	186.92	83.00	103.93	166.18
Per 100 Visits	Outpatient Surgical	747.59	331.91	415.67	664.60
Per 100 Visits	Home Health Care	186.92	83.00	103.93	166.18

Territory 1: Delaware (23), Philadelphia (51)

Territory 2: Remainder of State

Territory 3: Allegheny (02), Crawford (20), Erie (25), Lackawanna (35), Lawrence (37), Luzerne (40), Mercer (43)

Territory 4: Bucks (09), Chester (15), Montgomery (46)

EXHIBIT 3

SPECIALTY CLASSIFICATION CODES FOR PHYSICIANS, SURGEONS AND OTHER HEALTH CARE PROVIDERS (JUA)

CLASS 005 PHYSICIANS - NO SURGERY

This classification generally applies to specialists hereafter listed who do not perform obstetrical procedures or surgery (other than incision of boils and superficial abscesses or suturing of skin and superficial fascia), who do not assist in surgical procedures, and who do not perform any of the procedures determined to be extra-hazardous by the Association.

JUA CODES	SPECIALTY DESCRIPTION
00534	Administrative Medicine – No Surgery
00508	Hematology – No Surgery
00582	Pharmacology – Clinical
00537	Physicians – Practice limited to Acupuncture (other than acupuncture anesthesia)
00556	Utilization Review
00599	Physicians Not Otherwise Classified – No Surgery (NOC)
CLASS 006	PHYSICIANS - NO SURGERY

This classification generally applies to specialists hereafter listed who do not perform obstetrical procedures or surgery (other than incision of boils and superficial abscesses or suturing of skin and superficial fascia), who do not assist in surgical procedures, and who do not perform any of the procedures determined to be extra-hazardous by the Association.

JUA CODES	SPECIALTY DESCRIPTION
00689	Aerospace Medicine
00602	Allergy/Immunology – No Surgery
00674	Geriatrics – No Surgery
00688	Independent Medical Examiner
00609	Industrial/Occupational Medicine – No Surgery
00687	Laryngology – No Surgery
00649	Nuclear Medicine – No Surgery
00685	Nutrition
00624	Occupational Medicine – Including MRO or Employment Physicals
00612	Ophthalmology – No Surgery
00613	Orthopedics – No Surgery
00665	Otolaryngology or Otorhinolaryngology – No Surgery
00684	Otology – No Surgery
00617	Preventive Medicine – No Surgery
00618	Proctology – No Surgery
00619	Psychiatry – No Surgery, including Psychoanalysts who treat physical ailments, perform electro-convulsive procedures or employ extensive drug therapy.

(Class 006 continues on next page)

00650	Psychoanalysts who do not treat physical ailments, do not perform electro-convulsive procedures and whose use of medication is minimal in order to support the analytic treatment and is never the primary or sole form of treatment shall be eligible for this classification.
	Except, practitioners of this medical specialty are ineligible for this classification if 25% or
	more of their patients receive medication.
00621	Rehabilitation/Physiatry – No Surgery
00645	Rheumatology – No Surgery
00681	Rhinology – No Surgery
00623	Urology – No Surgery
00699	Physicians Not Otherwise Classified – No Surgery (NOC)

CLASS 007 PHYSICIANS - NO SURGERY

This classification generally applies to specialists hereafter listed who do not perform obstetrical procedures or surgery (other than incision of boils and superficial abscesses or suturing of skin and superficial fascia), who do not assist in surgical procedures, and who do not perform any of the procedures determined to be extra-hazardous by the Association.

JUA CODES	SPECIALTY DESCRIPTION
00737	Endocrinology – No Surgery
00758	Hematology/Oncology – No Surgery
00786	Neoplastic Diseases – No Surgery
00741	Nephrology – No Surgery
00743	Oncology – No Surgery
00715	Pathology – No Surgery
00799	Physicians Not Otherwise Classified – No Surgery (NOC)

CLASS 010 PHYSICIANS - NO SURGERY

This classification generally applies to specialists hereafter listed who do not perform obstetrical procedures or surgery (other than incision of boils and superficial abscesses or suturing of skin and superficial fascia), who do not assist in surgical procedures, and who do not perform any of the procedures determined to be extra-hazardous by the Association.

JUA	
CODES	SPECIALTY DESCRIPTION
01035	Bariatrics – No Surgery
01004	Dermatology – Excluding Major Surgery
01007	Gynecology – No Surgery
01067	Pediatrics – No Surgery
01098	Physicians – Practice limited to Hair Transplants (Plug or Flap Technique or Split Mini
	Grafts)
01089	Psychosomatic Medicine
01020	Public Health – No Surgery
01059	Radiation Oncology excluding Deep Radiation – No Surgery
01088	Reproductive Endocrinology – No Surgery – No Obstetrical Delivery
01005	Sports Medicine – No Surgery
01099	Physicians Not Otherwise Classified – No Surgery (NOC)

TTTA

CLASS 012 PHYSICIANS - NO SURGERY

This classification generally applies to specialists hereafter listed who do not perform obstetrical procedures or surgery (other than incision of boils and superficial abscesses or suturing of skin and superficial fascia), who do not assist in surgical procedures, and who do not perform any of the procedures determined to be extra-hazardous by the Association.

JUA CODES	SPECIALTY DESCRIPTION
01206	Gastroenterology – No Surgery
01253	Radiology excluding Deep Radiation – No Surgery
01299	Physicians Not Otherwise Classified – No Surgery (NOC)

CLASS 015 PHYSICIANS - NO SURGERY

This classification applies to specialists hereafter listed who do not perform obstetrical procedures or surgery (other than incision of boils and superficial abscesses or suturing of skin and superficial fascia), who do not assist in surgical procedures, and who do not perform any of the procedures determined to be extra-hazardous by the Association.

JUA Codes	SPECIALTY DESCRIPTION
01582	Anesthesiology – Pain Management only – No Surgery
01520	General or Family Practice – No Surgery
01522	Hospitalist – No Surgery
01540	Infectious Diseases – No Surgery
01589	Intensive Care Medicine
01510	Internal Medicine – No Surgery
01541	Neonatology – No Surgery
01545	Pulmonary Medicine – No Surgery
01559	Radiation Oncology including Deep Radiation – No Surgery
01599	Physicians Not Otherwise Classified – No Surgery (NOC)

CLASS 017 PHYSICIANS - SURGEONS-SPECIALISTS

This classification generally applies to specialists hereafter listed who perform minor surgery; who perform extra-hazardous medical techniques as determined by the Association; or who assist in major surgery on their own patients.

JUA	
CODES	SPECIALTY DESCRIPTION
01755	Ophthalmology – Surgery
01799	Physicians Not Otherwise Classified – Excluding Major Surgery (NOC)

CLASS 020 PHYSICIANS - SURGEONS-SPECIALISTS

This classification generally applies to specialists hereafter listed who perform minor surgery; who perform extra-hazardous medical techniques as determined by the Association; or who assist in major surgery on their own patients.

JUA	
CODES	SPECIALTY

CODES	SPECIALTY DESCRIPTION
02002	Allergy – Excluding Major Surgery
02083	Anesthesiology – Other than Pain Management only – Excluding Major Surgery
02022	Cardiology - No Surgery or Excluding Major Surgery - No Catheterization other than Swan-
	Ganz
02037	Endocrinology – Excluding Major Surgery
02038	Geriatrics – Excluding Major Surgery
02007	Gynecology – Excluding Major Surgery
02008	Hematology – Excluding Major Surgery
02009	Industrial Medicine – Excluding Major Surgery
02089	Neoplastic Diseases – Excluding Major Surgery
02042	Nephrology – Excluding Major Surgery
02049	Nuclear Medicine – Excluding Major Surgery
02028	Obstetrics – Excluding Major Surgery
02029	Obstetrics/Gynecology, No Obstetrical Delivery – Excluding Major Surgery
02043	Oncology – Excluding Major Surgery
02013	Orthopedics – Excluding Major Surgery
02065	Otolaryngology/Otorhinolaryngology – Excluding Major Surgery
02087	Otology – Excluding Major Surgery
02015	Pathology – Excluding Major Surgery
02016	Pediatrics – Excluding Major Surgery
02017	Preventive Medicine – Excluding Major Surgery
02018	Proctology – Excluding Major Surgery
02019	Psychiatry – Excluding Major Surgery
02020	Public Health – Excluding Major Surgery
02044	Pulmonary Medicine – Excluding Major Surgery
02069	Pulmonary Medicine – No Surgery except Bronchoscopy
02053	Radiology including Deep Radiation – No Surgery
02021	Rehabilitation/Physiatry – Excluding Major Surgery
02086	Reproductive Endocrinology – Excluding Major Surgery – No Obstetrical Delivery
02085	Rhinology – Excluding Major Surgery
02023	Urology – Excluding Major Surgery
02068	Wound Care Physician – Excluding Major Surgery
02099	Physicians Not Otherwise Classified – Excluding Major Surgery (NOC)

CLASS 022 PHYSICIANS - SURGEONS-SPECIALISTS

This classification generally applies to specialists hereafter listed who perform minor surgery; who perform extra-hazardous medical techniques as determined by the Association; or who assist in major surgery on their own patients.

CODES	SPECIALTY DESCRIPTION
02223	Cardiology – Including Right Heart or Left Heart Catheterization
02206	Gastroenterology – Excluding Major Surgery
02221	General or Family Practice – Excluding Major Surgery
02210	Internal Medicine – Excluding Major Surgery
02259	Radiation Oncology – Excluding Major Surgery
02260	Radiology including interventional radiology – Excluding Major Surgery
02299	Physicians Not Otherwise Classified (NOC)

This classification generally applies to specialists hereafter listed who perform minor surgery; who perform extra-hazardous medical techniques as determined by the Association; or who assist in major surgery on their own patients.

PHYSICIANS - SURGEONS-SPECIALISTS

JUA	
CODES	SPECIALTY DESCRIPTION
02540	Infectious Diseases – Excluding Major Surgery
02511	Neurology – Excluding Major Surgery
02599	Physicians Not Otherwise Classified – Excluding Major Surgery (NOC)
CLASS 030	PHYSICIANS - SURGEONS-SPECIALISTS

This classification generally applies to specialists hereafter listed; and to other specialists who assist in major surgery on other than their own patients; who perform normal obstetrical deliveries; or who perform extra-hazardous medical techniques as determined by the Association.

JUA CODES	SPECIALTY DESCRIPTION
03017	General or Family Practice – Assist in Major Surgery on other than their own patients or
03017	performing normal obstetrical deliveries
03007*	Gynecology – Assist in Major Surgery on other than their own patients
03010	Internal Medicine – Assist in Major Surgery on other than their own patients
03029	Obstetrics/Gynecology, Assist in Major Surgery on other than their own patients-No obstetrical delivery
03043	Oncology – Including Major Surgery
03018	Proctology – Major Surgery
03045	Urological Surgery
03099	Surgeons Not Otherwise Classified (NOC)

^{*}Obstetrical delivery is rated as Class 08029

CLASS 025

CLASS 035 PHYSICIANS - SURGEONS-SPECIALISTS

This classification generally applies to Urgent Care physicians and other specialists who work in an urgent care environment more than eight (8) hours per week; physicians who work in a prison environment more than eight (8) hours per week; or to specialists hereafter listed.

JUA CODES	SPECIALTY DESCRIPTION
03591	Laryngology – Including Major Surgery
03590	Otology – Including Major Surgery
03565	Otorhinolaryngology or Otolaryngology – Including Major Surgery
03586	Prison Physicians – Excluding Major Surgery
03570	Rhinology – Including Major Surgery
03531	Urgent Care including Emergency Medicine, Fast Track, and similar services – Excluding
	Major Surgery
03599	Physicians Not Otherwise Classified (NOC)

CLASS 050 SURGEONS - SPECIALISTS

This classification generally applies to specialists hereafter listed.

JUA CODES	SPECIALTY DESCRIPTION
CODES	SPECIALT I DESCRIPTION
05015	Colon-Rectal Surgery if 75% or more of total surgical practice
05004	Dermatology – Major Surgery (including such plastic and cosmetic surgery that is consistent with the Dermatology medical specialty)
05007	Gynecology – Major Surgery
05089	Reproductive Endocrinology – Major Surgery – No Obstetrical Delivery
05099	Surgeons Not Otherwise Classified (NOC)
CLASS 060	SURGEONS-SPECIALISTS

This classification generally applies to specialists hereafter listed.

JUA Codes	SPECIALTY DESCRIPTION
06047	Colon-Rectal Surgery when 26% or more of the physician's surgical practice is for non colon-rectal surgery
06030 06099	Plastic Surgery Surgeons Not Otherwise Classified (NOC)

CLASS 070 SURGEONS - SPECIALISTS

This classification generally applies to specialists hereafter listed.

1	rt	т	•
		- 1	/
•	·	J.	$\overline{}$

JUA	
CODES	SPECIALTY DESCRIPTION
07089	Abdominal – Major Surgery
07003	Cardiac Surgery
07053	Cardio-Thoracic Surgery
07046	Cardiovascular Surgery
07048	Cardio-Vascular-Thoracic Surgery
07088	Endocrinology – Major Surgery
07087	Gastroenterology – Major Surgery
07017	General or Family Practice – Major Surgery
07001	General Practice – Major Surgery
07043	General Surgery and Internal Medicine – Major Surgery
07086	Geriatrics – Major Surgery
07025	Thoracic Surgery
07084	Trauma – Major Surgery
07054	Vascular and Thoracic Surgery
07099	Surgeons Not Otherwise Classified (NOC)

CLASS 080 SURGEONS - SPECIALISTS

This classification generally applies to specialists hereafter listed.

	_	_		
1	ı	-1	- /	١.
		- 1	1	4

CODES	SPECIALTY DESCRIPTION
08001	General Practice – Major Surgery
08028	Obstetrics – Major Surgery
08029	Obstetrics/Gynecology, Full Range of Procedures
08089	Perinatology, including C-Sections, Amniocentesis and Episiotomies
08087	Reproductive Endocrinology – Major Surgery – Including Obstetrical Delivery
08099	Surgeons Not Otherwise Classified (NOC)

CLASS 090 SURGEONS - SPECIALISTS

This classification generally applies to specialists hereafter listed.

JUA

CODES	SPECIALTY DESCRIPTION
09013	Orthopedic Surgery
09085	Peripheral Vascular Surgery
09026	Vascular Surgery
09099	Surgeons Not Otherwise Classified (NOC)
	09013 09085 09026

CLASS 100 SURGEONS - SPECIALISTS

This classification generally applies to specialists hereafter listed.

JUA CODES	SPECIALTY DESCRIPTION
10011 10099	Neurosurgery Surgeons Not Otherwise Classified (NOC)
CLASS 120	PODIATRISTS - NON-SURGICAL
JUA Codes	SPECIALTY DESCRIPTION
80993	Podiatry – No Surgery
CLASS 130	PODIATRISTS - SURGICAL
JUA Codes	SPECIALTY DESCRIPTION
80994	Podiatry - Surgery
CLASS 900	CERTIFIED NURSE MIDWIVES
JUA Codes	SPECIALTY DESCRIPTION
80116	Certified Nurse Midwife (CNM)

ADDITIONAL SPECIALTY CODES

Mcare	
CODES	SPECIALTY DESCRIPTION
80402	Birth Centers
80999	Corporate/Association/Partnership Liability
80612	Hospitals
80924	Nursing Homes
80614	Primary Health Centers

MEDICAL PROCEDURES

Medical procedures typically are employed as one of many components of a physician's medical practice. This rule applies to those physicians who limit their medical practice to a single medical procedure. If the medical practice of a physician is solely limited to a medical procedure described herein, the physician shall be classified and rated as follows:

JUA CODES MEDICAL PROCEDURE

07099 00699 02099 02099	Broncho – Esophagology – Major Surgery; Rate as Class 070, Surgeon Not Otherwise Classified (NOC) Broncho – Esophagology – No Surgery; Rate as Class 006, Physician Not Otherwise Classified (NOC) Cardiology – Angiography; Rate as Class 020, Physician Not Otherwise Classified (NOC) Cardiology – Arteriography; Rate as Class 020, Physician Not Otherwise Classified (NOC)
07099	Colonoscopy and Resection; Rate as Class 070, Surgeon Not Otherwise Classified (NOC)
02099	Colonoscopy; Rate as Class 020, Physician Not Otherwise Classified (NOC)
02099	Diskography/Myelography; Rate as Class 020, Physician Not Otherwise Classified (NOC)
02099	Endoscopic Retrograde Cholangiopancreatography; Rate as Class 020, Physician Not Otherwise
	Classified (NOC)
00699	Hypnosis; Rate as Class 006, Physician Not Otherwise Classified (NOC)
07099	Laparoscopy/Peritoneoscopy; Rate as Class 070, Surgeon Not Otherwise Classified (NOC)
02099	Lymphagiography/Phlebography; Rate as Class 020, Physician Not Otherwise Classified (NOC)
02099	Manipulator - Minor Surgery; Rate as Class 020, Physician Not Otherwise Classified (NOC)
02099	Pneumatic or Mechanical Esophageal Dilatation; Rate as Class 020, Physician Not Otherwise
	Classified (NOC)
01099	Pneumoencephalography; Rate as Class 010, Physician Not Otherwise Classified (NOC)
02099	Radiopaque Dye Injection; Rate as Class 020, Physician Not Otherwise Classified (NOC)

If the physician's medical practice is not solely limited to a medical procedure described herein, the medical specialty of the physician shall be used to determine the applicable rate classification. If the physician's medical practice includes multiple medical specialties, the highest rated classification shall be used.

For Example:

Laparoscopy/Peritoneoscopy are medical procedures which are performed by practitioners of several medical specialties. The rating classification of physicians performing these procedures shall correspond with that of the physician's medical specialty:

Colon-Rectal Surgery – Shall be rated as either Class 050 or 060

Gastroenterology – Shall be rated as Class 070 General Surgery – Shall be rated as Class 070 Obstetrics/Gynecology – Shall be rated as Class 080

(Performing the Full Range of Procedures)

Obstetrics/Gynecology – Shall be rated as Class 030 (Who Assist in Major Surgery on Other Than Their Own Patients) Surgeons – Gynecology – Shall be rated as Class 050

EXHIBIT 4 REMITTANCE ADVICE (FORM e-216)

						2017 REMITTANCE	ADV	ICE (FORM	/l e-2	16)			Carrier Code		Receipt Date		
216 Date	Completion Date					remitting coverage that						nlv		Check/EFT#	•		0	
						Please Select Prin								Check / EFT Amount		Coverage Specialist	_	
Related#	•					Contact Person's				race				SHOOK / ET I / HITOUITE		Contact Code		
Entity Name						Contact Pers								Assessment Total	\$0.00	Contact Code		
Racic Inc	urance Coverage limit:	\$500,000/	\$2 500 000	1 Hospital		Contact F				,				Beginning Crdt Bal		From e-216 dated:		
Dusic ins				O All Others		Contact F								Crdt Bal Used	\$0.00	Tiom c-2 to dated.		
	If Correcting Enter	Ψ300,000 <i>i</i>	ψ1,300,000	V All Others	Fmail co	empleted e-216 to:				^മ മാ	aov			Ending Crdt Bal		To e-216 dated:	•	
orrecting:	If Correcting, Enter Previous 216 Date		Email er	thiact line	chould be	Official a-216	ia-iii-	Territt			gov			Amount Due	\$0.00	10 e-2 10 dated.		
borrecting.	T TENIOUS 2 TO Date	•	Linaii st	ibject iiie s	i iodia be	Ollicial 6-210	•	•		_* ·	•	•	•	Amount Due	Ψ0.00	•		•
License or Assigned	Name	From	To	Cancel	Retro		Policy Type	F.T.E. Factor		Resident/Fellow/ New Doctor Policy Modifier	County Code	Specialty Code	Primary Carrier's	Prevailing Primary		Remitted	Comment	Related License o Assigne
Number	Last, First, M.I.	Date	Date	Date	Date	Carrier's Policy #	2	ᇤ	Pa	8 <u>8</u>	ទី	Š	Premium	Premium	Full Assessment	Assessment	ວິ	Number
														\$ -	\$ -	\$ -		
														S -	\$ -	\$ -		
														`\$ -	\$ -	\$ -		
														\$ -	\$ -	\$ -		•
															\$ -	S -		•
															\$ -	S -		•
															\$ -	· \$ -		•
															\$ -	S -		•
															S -	' \$ -		•
															\$ -	· s -		•
															\$ -	· \$ -		•
															\$ -	' \$ -		•
															·\$ -	· \$ -		•
															\$ -	· s -		•
															\$ -	-		•
															·\$ -	· \$ -		•
															\$ -	\$ -		•
															\$ -	\$ -		
															\$ -	\$ -		•
															\$ -	\$ -		
															\$ -	\$ -		
															\$ -	\$ -		-
															\$ -	\$ -		-
															\$ - \$ -	V -		
															\$ - \$ -	v :		-
															\$ - \$ -	7 -		-
																7 -		,
														S -	\$ -	[S -		

EXHIBIT 4A NONPARTICIPATING TRANSMITTAL (FORM e-316)

2017 Nonparticipating Transmittal Form (FORM e-316)

Proof of insurance for health care providers practicing less than 50% but more than 0% in PA and not choosing to participate in Mcare

DO NOT CREATE HEADER
Receipt Date

F

Date: Enter Today's Date

Limits: \$1,000,000.00/\$3,000,000.00

Insurance Company Name Contact Person's Name Insurance Company Address Contact Person's Telephone # Contact Person's Fax # Contact Person's Email

Count

0

Carrier Code

For Fund's Use Only

Email completed e-316 to: <u>ra-in-remittance@pa.gov</u>												
License #	Name	From Date	To	Cancel Date	Retro	Carrier's Policy#	Pol. Type	Locum Tenens	Cnty Code	Spec. Code	Carrier's Premium	Comment
Listing ii	Hamo	Duto	Duto	ouncer but	2010	currier or ency "	.,,,,,	10110110	0000	0000	11011110111	Commone

Exhibit 5Worksheet for Partnerships, Professional Associations and Professional Corporations

Insurer's Name						
Insurer's #					New W	orksheet
Date: Entity's Name:						
Entity's Address:						
Basic Insurance Co		\$ 500,000.0				
		\$1,500,000.0		040 4	44b 4b:b	15.14
Note: Manually ad	a a complete tr	ansaction line		County		Entity's
Entity's As	signed #	From Date	Date	Code	Code	Assessment
Zining Crit				-	80999	\$0.00
List all shareholders	s, owners, partne	ers and employ	ed health ca	re provide	rs HCP's	
			Specialty	County	Annual	Other Rating
License #	Name		Code	Code	Assessment	Factors
This worksheet will	NOT include hea	Ith care provid	ers listed be	low this po	int in the calcu	lation.

Exhibit 6 Worksheet for Hospitals

Insurer's Name Insurer's # Date	ì					New Worksheet
Hospital's Name						
Hospital's Address						
Basic Insurance Coverag		\$ 500,000. \$2,500,000.				
Note: Manually add a con	plete trans			6 and attach	this exhibit	*
Hospital's Assigne	d #	From Date	To Date	Date	County	Territory
						0
	List of A	Annual Occ	runied Re	d Counts		
	Bed	Terr. 1	Terr. 2	Terr. 3	Terr. 4	
Exposure Type:	Count	Rates	Rates	Rates	Rates	Subtotal
Hospital (acute care)	•	7,600.44	3,374.58	4,225.83	6,756.80	\$ -
			,	,	,	
Mental Health/Mental Rehab.	•	3,803.48	1,688.75	2,114.73	3,381.28	s -
mentar realth mentar Kerlab.		3,003.40	1,000.73	2,114.13	3,301.20	<u> </u>
E-11-10		200.07	450.00	400.40	200.00	
Extended Care		338.37	150.23	188.13	300.80	\$ -
Out-Patient Surgical		7,600.44	3,374.58	4,225.83	6,756.80	\$ -
Health Institution		1,522.70	676.07	846.62	1,353.66	\$ -
	List of A	Innual Visi	it Counts			
	Total	•				
	Visit	Terr. 1	Terr. 2	Terr. 3	Terr. 4	
Exposure Type:	Count*	Rates	Rates	Rates	Rates	Subtotal
Emergency		\$ 759.73	\$ 337.33	\$ 422.41	\$ 675.40	\$ -
Other		\$ 303.89	\$ 134.93	\$ 168.97	\$ 270.16	\$ -
Mental Health/Mental Rehab.		\$ 189.95	\$ 84.32	\$ 105.58	\$ 168.84	\$ -
Extended Care		\$ 16.86	\$ 7.50	\$ 9.36	\$ 15.01	s -
Exterior Care		¥ 10.00	Ψ 1.50	Ψ 0.00	Ψ 10.01	
Out Dationt Oursinal		£ 750.70	r 22722	E 400.44	E 675.40	r
Out-Patient Surgical		\$ 759.73	\$ 337.33	\$ 422.41	\$ 675.40	\$ -
Health Institution		\$ 113.94	\$ 50.60	\$ 63.36	\$ 101.30	\$ -
Home Health Care		\$ 189.95	\$ 84.32	\$ 105.58	\$ 168.84	\$ -
* Enter the ac	tual "Visit Co	unt." The sprea				
			Pre	vailing Prima	ary Premium	\$ -
	Eva	oriones Madi	fication Fact	or (on provid	ad by Maara\	4.000
	⊨xp	erience Modi		or (as providi Assessmen		1.000
			ZUTT WCale		n 70 Assessment	
				MCGIC /	COCCOMICIT	ψ0.00

EXHIBIT 7 WORKSHEET for Nursing Homes

Insurer's # Date Nursing Home Name Nurs.Home's Address						New Worksheet
Basic Insurance Co		\$1,500,000	.00 Per Agg	J.	attach this	s exhibit.
North a Hamala Assi	4#	From	To \	County	` `	`
Nursing Home's Assi	gnea #	Date	Date	Code	Territory	
	List Annu	Terr. 1	Terr. 2	Terr. 3	Terr. 4	Prevailing Primary
Exposure Type	List Annu				Terr. 4 Rates	_
Exposure Type Convalescent		Terr. 1	Terr. 2	Terr. 3		Primary
		Terr. 1 Rates	Terr. 2 Rates	Terr. 3 Rates	Rates	Primary Premium
Convalescent		Terr. 1 Rates	Terr. 2 Rates	Terr. 3 Rates	Rates	Primary Premium
Convalescent or		Terr. 1 Rates \$ 516.81	Terr. 2 Rates \$ 229.49 \$ 188.99	Terr. 3 Rates \$287.37	\$ 459.46 \$ 378.39	Primary Premium \$ -

EXHIBIT 8 WORKSHEET for Primary Health Centers

Insurer's Name Insurer's i Date Primary Health Ctr. Name	#: <mark>`</mark> e:					New Worksheet
PHC's Address						
Basic Insurance Coverage limi		\$1,500,000	0.00 Per Oco 0.00 Per Agg	J .		
Note: Manually add a comp	lete transacti					it.
Primary Health Ctr's As	signed #	From Date	Date	County Code	Terr.	
Timary noutin on a ris	oigned #	Duto	Duto	Code	0	
	List	t Annual V	isit Count	<u>S</u>		
Exposure Type	Total Visit Count	Terr. 1 Rates	Terr. 2 Rates	Terr. 3 Rates	Terr. 4 Rates	Subtotal
Emergency		\$747.59	\$331.91	\$415.67	\$664.60	\$0.00
Other		\$299.04	\$132.76	\$166.27	\$265.85	\$0.00
Mental Health/Mental Rehab.		\$186.92	\$83.00	\$103.93	\$166.18	\$0.00
Out-Patient Surgical		\$747.59	\$331.91	\$415.67	\$664.60	\$0.00
Home Health Care		\$186.92	\$83.00	\$103.93	\$166.18	\$0.00
			Prev		ry Premium	
				Mcare A	Assessment	\$0.00

EXHIBIT 9 WORKSHEET for Birth Centers

Insurer's Name						
Insurer's #						New Worksheet
Date:						
Birth Center's Name:						
Birth Center's Address:						
Limits	\$ 500,000.00	Per Occ.				
	\$1,500,000.00	Per Agg.				
Note: Manually add a co	mplete transa	action line	to Form	e-216 and	attach this e	xhibit.
Birth Center's Assig		From Date	To Date	County Code	Specialty Code	Birth Center's Assessment
					80402	\$0.00
List all shareholders, owne	rs, partners an	d employe	d health c	are provide	rs	
`					`	
License #	Name	e	County Code	Specialty Code	HCP's Annual Assessment	Other Rating Factors

EXHIBIT 10 COUNTY CODE LIST

01 Adams 24 Elk 47 Montour 02 Allegheny 25 Erie 48 Northampton 03 Armstrong 26 Fayette 49 Northumberland 50 Perry 04 Beaver 27 Forest 51 Philadelphia 05 Bedford 28 Franklin 52 Pike 06 Berks 29 Fulton 07 Blair 30 Greene 53 Potter 08 Bradford 31 Huntingdon 54 Schuylkill 32 Indiana 09 Bucks 55 Snyder 10 Butler 33 Jefferson 56 Somerset 11 Cambria 34 Juniata 57 Sullivan 12 Cameron 35 Lackawanna 58 Susquehanna 13 Carbon 36 Lancaster 59 Tioga 14 Centre 37 Lawrence 60 Union

16 Clarion 39 Lehigh 62 Warren 17 Clearfield 40 Luzerne 63 Washington 18 Clinton 41 Lycoming 64 Wayne 65 Westmoreland 19 Columbia 42 McKean 66 Wyoming 20 Crawford 43 Mercer 21 Cumberland 44 Mifflin 67 York

38 Lebanon

61 Venango

22 Dauphin 45 Monroe 23 Delaware 46 Montgomery

TERRITORY DISTRIBUTION:

15 Chester

For Hospitals, Nursing Homes, and Primary Health Centers:

Territory 1: Delaware (23), Philadelphia (51)

Territory 2: Remainder of State (01, 03-08, 10-14, 16-19, 21-22, 24, 26-34, 36, 38-39,

41-42, 44-45, 47-50, 52-67)

Territory 3: Allegheny (02), Crawford (20), Erie (25), Lackawanna (35), Lawrence (37),

Luzerne (40), Mercer (43)

Territory 4: Bucks (09), Chester (15), Montgomery (46)

For All Other Health Care Providers:

Territory 1: Philadelphia (51)

Territory 2: Remainder of State (01, 05, 06, 08, 10-12, 14, 16, 18, 21, 24, 27-32, 34, 36, 38, 41, 42, 44, 47, 49, 50, 52, 53, 55-62, 64, 66, 67)

Territory 3: Allegheny (02), Armstrong (03), Beaver (04), Carbon (13), Clearfield (17), Dauphin (22), Jefferson (33), Washington (63)

Territory 4: Fayette (26), Delaware (23), Luzerne (40), Mercer (43)

Territory 5: Lackawanna (35)Territory 6: Bucks (09), Chester (15), Columbia (19), Crawford

(20), Erie (25), Lawrence (37), Lehigh (39), Monroe (45), Montgomery (46),

Northampton (48), Schuylkill (54), Westmoreland (65)

Territory 7: Blair (07)