Received 6/2/2017 9:25:43 AM Commonwealth Court of Pennsylvania

Filed 6/2/2017 9:25:43 AM Commonwealth Court of Pennsylvania 1 PHI 2001

IN THE COMMONWEALTH COURT OF PENNSYLVANIA

In Re: PHICO Insurance Company

Commissioner avers as follows:

In Liquidation

No. 1 PHI 2001

APPLICATION TO RE-OPEN PROCEEDINGS PURSUANT TO 40 P.S. § 221.49
AND FOR ADDITIONAL DISTRIBUTION AND DISCHARGE

NOW comes Teresa D. Miller, Insurance Commissioner of the Commonwealth of Pennsylvania, and respectfully requests this Court to reopen the liquidation proceeding captioned In Re: PHICO Insurance Company, In Liquidation No. 1 PHI 2001 for the limited purpose of approving the distribution of additional assets to policyholders who received prior distributions from the PHICO Insurance Company estate and to permit a scope of service to efficiently and effectively accomplish the distribution. In support of this Application, the Insurance

Motion to Reopen Proceedings Pursuant to 40 P.S. § 221.49.

1. On January 22, 2014, this Court entered an Order approving the Final Accounting and Application for Final Distribution and Discharge of the Insurance Commissioner as Statutory

Liquidator of PHICO Insurance Company (In Liquidation) ("PHICO")¹. A copy of the Order is attached as Exhibit A.

- 2. The January 22, 2014 Order, *inter alia*, approved the distribution of the assets of the PHICO estate, discharged the Liquidator and released him from any liability to make payment of any further claims. The Order also provided that "any assets of PHICO Insurance Company (In Liquidation) received after the date of discharge are to be used to satisfy unreimbursed administrative expenses incurred by the Liquidator". See Exhibit A, at paragraph 5.²
- 3. In February 2017, the Office of Liquidations, Rehabilitations and Special Funds of the Pennsylvania Insurance Department received \$2,267,467.71 from the North Carolina Insurance Guaranty Association ("NCIGA"). These monies were a portion of the special deposit that PHICO had provided to the North Carolina Insurance Department prior to liquidation in order to be eligible to write business in North Carolina. The NCIGA had been holding the aforementioned portion of the special deposit monies pursuant to a December 14, 2010 order from the North Carolina County of Wake Superior Court to potentially pay certain contingent claims of PHICO policyholders who resided in North Carolina.

¹The Insurance Commissioner of Pennsylvania and Statutory Liquidator of PHICO in January 2014 was Michael F. Consedine ("Liquidator"). Teresa D. Miller is his successor as Insurance Commissioner.

²After the issuance of the January 22, 2014 Order, a March 14, 2014 Order was issued that caused a Rule to Show Cause ("RTSC") to be issued on certain objectors to the Liquidator's Application to Dismiss Objections to the Final Accounting and Application for Distribution and Discharge that was filed in November 2013. This Court then issued an Order March 17, 2014 that stayed the January 22, 2014 Order. Subsequently, the Court issued orders on April 4, 16, 17, and 22, 2014, which disposed of various filings from the aforementioned objectors. By order dated April 16, 2014, the Court issued an order that lifted the March 14, 2014 Order that had stayed the January 22, 2014 Order that approved the Final Accounting and Application for Final Distribution and Discharge. Two objectors attempted to appeal to the PA Supreme Court, but failed to perfect their appeals, which led to closure letters dated June 6, 2014 and July 21, 2014. Copies of all the Orders, other than the January 22, 2014 Order attached hereto as Exhibit A, and the two closure letters from the PA Supreme Court, are attached hereto as Exhibit B.

- 4. Because it would not be known whether the special deposit monies would be realized by the PHICO estate until a statute of limitations applicable to the potential contingent claims in North Carolina passed in September 2016, the Liquidator decided to proceed with seeking this Court's approval of the final distribution of the PHICO estate's assets in 2013 in order to avoid an undue delay in making a final distribution to PHICO's many policyholders who were waiting to receive their money.³ Moreover, all other known assets worthy of pursuit had been collected by the time the Liquidator filed the application for final distribution and discharge in July 2013, including the balance of the North Carolina special deposit monies.⁴
- 5. In addition to the special deposit monies mentioned in paragraph 3, in April 2017 the Liquidator received funds totaling \$118,604.72 from a bankruptcy proceeding. After paying a finder's fee of 20%, this amount totals \$94,883.78. Unlike the special deposit monies, the Liquidator was unaware that these funds could potentially be realized by the PHICO estate at the time the Liquidator sought to receive this Court's approval of a final distribution and discharge in July 2013.
- 6. Finally, the Liquidator has \$275,000 in post discharge miscellaneous funds that she proposes be included in this additional distribution that are a combination of unclaimed property monies, returns from various state guaranty associations on pre-liquidation claims, and unused monies that had been set aside to pay the administrative costs associated with making the final distribution in 2014.
- 7. At the present time, there are no unreimbursed administrative expenses relating to the PHICO estate and no additional assets are anticipated to be received.

³The Liquidator filed the Final Accounting and Application to Approve the Final Distribution and Discharge in July 2013, which was approved by the January 22, 2014 Order attached hereto as Exhibit A.

⁴The Liquidator received \$4,310,860.26 on 12/21/10 from the NCIGA and \$11,956.29 on 12/27/10 from the North Carolina Department of Insurance.

8. In light of the present circumstances, the Insurance Commissioner, through the Insurance Department's Office of Liquidations, Rehabilitations and Special Funds, proposes to reopen the PHICO proceedings for the limited purpose of distributing the amounts described in paragraphs 3, 5 and 6 for the benefit of the policyholders who previously received distributions from the PHICO estate.

Proposed Distribution

- 9. The final distribution of the PHICO estate, as approved by this Court's January 22, 2014 Order, paid 100% of the class "a" claims (administrative expenses) and approximately 61% of the class "b" claims (policyholders) that had values greater than zero.⁵
- 10. The proposed distribution would pay an additional distribution of at least .27% to class "b" claimants that had a final distribution amount greater than zero.⁶

Service Requirements

- 11. The priority class and final distribution amount of all the claims in the PHICO estate had been finalized without any pending objections when the Liquidator filed the Final Accounting and Application to Approve the Final Distribution and Discharge in July 2013, which was approved and confirmed by this Court's January 22, 2014 Order.
- 12. Pursuant to the liquidation statute, all claims in a class must be paid in full prior to paying claims in a succeeding class. See 40 P.S. § 221.44. The distribution proposed in this Application will not allow for all class "b" claims to be paid in full.
- 13. Because the priority class and final distribution amounts of all claims has been finally determined and 40 P.S. § 221.44 requires that all claims in a class be paid in full before

⁵The priority distribution scheme for liquidations is found at 40 P.S. § 221.44.

⁶The .27% proposed distribution percentage could be slightly more to account for any interest earned on the additional assets between the filing of this Application and the proposed distribution.

paying claims in a succeeding class, the distribution proposed in this Application will only affect claimants assigned to priority class "b" whose final approved claim value was greater than zero. Accordingly, the Liquidator proposes that she be required to provide notice only to those claimants who will be affected by this Application, as the anticipated expenses of providing notice and administrative services to all of the claimants in the estate, including the cost of mailing notice, handling returned service and responding to inquiries, cannot benefit the claimants of the estate who have class (b) claims with final approved values of zero, or, are in a priority class lower than class "b". By way of example, in class "b" alone, there are 16,280 claimants, only 1,053 of which have a claim with a final approved value greater than zero.

- 14. The class "b" claimants that would receive the proposed distribution and the amounts to be distributed to each claimant are listed on Exhibit C, which is attached hereto.
- 15. The Insurance Commissioner proposes sending a Notice of Further Distribution by first class mail to all the claimants listed on Exhibit C.
 - 16. The proposed Notice of Further Distribution is attached hereto as Exhibit D.
- 17. If the Court believes that notice to all of the claimants of class "b" or of the estate is necessary, the Liquidator requests the Court to order the additional notice to be given by publication in a newspaper of general circulation in the Commonwealth.

WHEREFORE, the Liquidator respectfully requests the Court to approve the proposed distribution and enter the Order attached hereto which provides that:

1. The Insurance Commissioner's Application to re-open the proceedings at Docket No. 1 PHI 2001 for the limited purpose of making the proposed distribution of at least .27% to class "b" claimants that had a final distribution amount greater than zero is approved;

- 2. The proposed service of the Notice of Further Distribution is approved and shall be sent by first class mail to the class (b) claimants that are eligible to participate in this distribution, as listed on Exhibit C attached hereto;
 - 3. The form of the Notice of Further Distribution attached as Exhibit D is approved;
- 4. The Insurance Commissioner is released from any liability to pay any further claims; and,
- 5. In all other respects, the provisions of the Order of January 22, 2014, attached to this Application as Exhibit "A", shall remain in place.

Respectfully submitted,

Preston M. Buckman (I.D. #57570)

Governor's Office of General Counsel

Pennsylvania Insurance Department

901 North 7th Street

Harrisburg, PA 17109

(717) 787-6009

Counsel for Teresa D. Miller, Insurance Commissioner of the Commonwealth of Pennsylvania, in her official capacity as Statutory Liquidator of PHICO Insurance Company

Dated:



In Re: PHICO Insurance Company

In Liquidation

: No. 1 PHI 2001

MEMORANDUM and ORDER

AND NOW, this 22nd day of January, 2014, upon consideration of the Application to Approve Final Accounting and Application for Final Distribution and Discharge filed by Michael F. Consedine, in his official capacity as Insurance Commissioner of the Commonwealth of Pennsylvania, as Statutory Liquidator of PHICO Insurance Company (Liquidator), it is ordered that:

- 1. The objections of Objectors, Walter Haynes, Kathleen Tomaro, Harold Henderson, Stanley Skoczlas, Shelly Vaughn, Willie Jeffries, and Maria Jurena to the Final Accounting and Application for Final Distribution and Discharge are dismissed. The Objectors, with the exception of Maria Jurena, failed to comply with this court's November 18, 2013, order. Nonetheless, considering all responses as compliant with this court's November 18, 2013, order, Objectors' objections, which revisit underlying claims that were formally concluded, are dismissed for failure to present any factual or legal basis upon which the objections could be pursued;
- 2. The Final Accounting and Application for Final Distribution and Discharge is approved and confirmed absolutely;

- 3. The Liquidator is authorized to make distribution of the assets of the PHICO Insurance Company in accordance with paragraph 6 of the Final Accounting and Application for Final Distribution and Discharge as follows:
 - A. Priority class "a" claims will be paid at 100%. The Liquidator has already received \$77,619,562 in administrative expenses.
 - B. Priority class "b" claims will be paid at 60%.
 - C. There are no priority class "c" claims.
 - D. There are no priority class "d" claims.
 - E. Priority class "e" claims will not be paid.
 - F. Priority class "f" claims will not be paid.
 - G. Priority class "g" claims will not be paid.
 - H. There are no priority "h" claims.
 - I. Priority class "i" claims will not be paid.
- 4. The Liquidator is authorized to destroy the records of PHICO Insurance Company (In Liquidation) other than appropriate administrative files within the Liquidator's discretion upon such time as all appeals are exhausted and decided;
- 5. Any assets of PHICO Insurance Company (In Liquidation) received after the date of discharge are to be used to satisfy unreimbursed administrative expenses incurred by the Liquidator;

6. Michael F. Consedine, in his official capacity as Insurance Commissioner of the Commonwealth of Pennsylvania, and his predecessors and successors in office, are discharged as Statutory Liquidator of PHICO Insurance Company (In Liquidation) and are released from any liability to make payment of any further claims.

ROCHELLE S. FRIEDMAN, Senior Judge



In Re: PHICO Insurance Company

: No. 1 PHI 2001

in Liquidation

٠

ORDER

AND NOW, this 14th day of March, 2014, this court having been advised that not all Respondents were served with a Rule to Show Cause and in consideration of the Application to Dismiss Objections to the Final Accounting and Application for Distribution and Discharge filed by Michael F. Consedine (Liquidator), in his official capacity as Insurance Commissioner of the Commonwealth of Pennsylvania, and as such, Statutory Liquidator of PHICO Insurance Company, a Rule to Show Cause is issued upon Respondents, Walter Haynes, Kathleen Tomaro and Harold Henderson, to show why Respondents' Objections to Liquidator's Final Accounting and Application for Distribution and Discharge should not be dismissed. Said Rule is returnable within twenty (20) days of the date of this Order. In responding to said Rule, Respondents shall serve a copy thereof on Liquidator and shall so certify in the response.

Upon failure of Respondents to respond to said Rule within twenty (20) days of the date of this Order, the Chief Clerk is directed to dismiss Respondents' Objections to Liquidator's Final Accounting and Application for Distribution and Discharge as of course.

Certified from the Record

MAR 1 4 2014

In Re: PHICO Insurance Company

: No. 1 PHI 2001

in Liquidation

•

ORDER

AND NOW, this 17th day of March, 2014, in the interest of justice, having learned that certain Respondents were not served with a Rule to Show Cause, this court's January 22, 2014, order is stayed until further order of this court.

ROCHELLE S. FRIEDMAN, Senior Judge

Certified from the Record

MAR 1 7 2014

Kaleida Health/Millard Fillmore Hospitals/Millard Fillmore Suburban Hospital

: No. 1 PHI 2009

٧.

PHICO Insurance Company, in Liquidation

(Ancillary to In Re: PHICO Insurance Company in Liquidation No. 1 PHI 2001)

ORDER

AND NOW, this __4th ___ day of April, 2014, upon consideration of the Stipulation to Settle, Discontinue and End filed by the Parties, Kaleida Health (Kaleida), as successor in interest to Millard Fillmore Hospitals/Millard Fillmore Suburban Hospital and Daniel C. Oakes and Lisa M. Oakes, it is ordered that the action commenced by Kaleida against Daniel C. Oakes and Lisa M. Oakes is settled, discontinued, and ended and all claims that were or could have been asserted by any Party against any other Party are hereby withdrawn with prejudice, with each Party to bear its own attorneys' fees and costs.

The Chief Clerk shall mark the docket in this case as closed.

ROCHELLE S. FRIEDMAN, Senior Judge

Certified from the Record

APR 0 7 2014

In Re: PHICO Insurance Company

: No. 1 PHI 2001

in Liquidation

ORDER

AND NOW, this <u>16th</u> day of April, 2014, the motion for reconsideration or rehearing of this court's January 22, 2014, order, filed by Willie James Jeffries, is DENIED.

ROCHELLE'S, FRIEDMAN, Senior Judge

Certified from the Record

APR 17 2014

In Re: PHICO Insurance Company

: No. 1 PHII 2001

in Liquidation

ORDER

AND NOW, this 16th day of April, 2014, this court's March 17, 2014, order, staying this court's January 22, 2014, order, is lifted.

ROCHELLE S. FRIEDMAN, Senior Judge

Certifled from the Record

APR 17 2014

In Re: PHICO Insurance Company

: No. 1 PHI 2001

in Liquidation

ORDER

AND NOW, this 17th day of April, 2014, upon consideration of the multiple filings of Shelly Vaughn, which this court has deemed to be an application for reconsideration of this court's January 22, 2014, Order, such application is DENIED.

ROCHELLE S. FRIEDMAN, Senior Judge

Certified from the Record

APR 1 7 2014

In Re: PHICO Insurance Company

: No. 1 PHI 2001

in Liquidation

ORDER


AND NOW, this 22nd day of April, 2014, because Respondents, Walter Haynes, Kathleen Tomaro, and Harold Henderson did not timely respond to this court's March 14, 2014, Rule to Show Cause, the Chief Clerk is directed to dismiss Respondents' Objections to the Final Accounting and Application for Distribution and Discharge filed by Michael F. Consedine (Liquidator), in his official capacity as Insurance Commissioner of the Commonwealth of Pennsylvania, and as such, Statutory Liquidator of PHICO Insurance Company.

ROCHELLE S. FRIEDMAN, Senior Judge

Certified from the Record

APR 23 2014





Supreme Court of Pennsylvania

Amy Dreibelbis, Esq. Deputy Prothonotary Elizabeth E. Zisk Chief Clerk

Middle District

60 F Commonwealth Avenue, Suite 4500 P.O. Box 62575 Harrisburg, PA 17106 (717) 787-6181 www.pacourts.us

July 21, 2014

Failure to Perfect - Case Closed

Dear Tori Vaughn

RE:

In Re. PHICO Ins. Co. in Liquidation

284 MT 2014

Type of Action: Notice of Appeal Intermediate Court Docket No:

Other Court: Commonwealth Court of Pennsylvania

Other Court Docket No: 1 PHI 2001

Please be advised that the above-referenced matter has been marked closed due to failure to perfect. See Pa. R.A.P. 3115, 2701, 909, 910.

/hms

cc: Joseph Armenti, Esq.
Preston M. Buckman, Esq.
Jacqueline M. Carolan, Esq.
Andrew A. Chirls, Esq.
Constance B. Foster, Esq.
William G. Frey, Esq.
The Honorable Rochelle S. Friedman, Senior Judge
Jennifer A. Furman, Esq.
Cheryl Ann Garber, Esq.
James F. Kilcur, Esq.
Matthew Stephan Olesh, Esq.
Laura Lyon Slaymaker, Esq.
Amy L. Weber, Esq.



Supreme Court of Pennsylvania

Amy Dreihelbis, Esq. Deputy Prothinotary Elizabeth E. Zisk Chief Clerk

Middle District

601 Commonwealth Avenue, Suite 4500 P.O. Box 62575 Flarrishurg, PA 17106 (717) 787-6184 www.pacourts.us

June 6, 2014

Failure to Perfect - Case Closed

Dear Willie James Jeffries

RE:

In Re: PHICO Insurance Company in Liquidation

130 MT 2014

Type of Action: Notice of Appeal Intermediate Court Docket No:

Other Court: Commonwealth Court of Pennsylvania

Other Court Docket No: 1 PHI 2001

Please be advised that the above-referenced matter has been marked closed due to failure to perfect. See Pa. R.A.P. 3115.

/hms

cc: Joseph Armenti, Esq. Preston M. Buckman, Esq. Jacqueline M. Carolan, Esq. Andrew A. Chirls, Esq. Constance B. Foster, Esq. William G. Frey, Esq. The Honorable Rochelle S. Friedman, Senior Judge Jennifer A. Furman, Esq. Cheryl Ann Garber, Esq. James F. Kilcur, Esq. Michael Krimmel, Esq., Chief Clerk of Commonwealth Court Matthew Stephan Olesh, Esq. Laura Lyon Slaymaker, Esq. Amy L. Weber, Esq.




EXHIBIT C

POC Number	Claimant Name	Allowed Amount	Estimated Distribution
2000025015	ABINGTON MEMORIAL HOSPITAL	\$400,000.00	\$1,080.00
2000025019	ABINGTON MEMORIAL HOSPITAL	\$66,333.00	\$179.10
2000025044	ABINGTON MEMORIAL HOSPITAL	\$200,000.00	\$540.00
2000025046	ABINGTON MEMORIAL HOSPITAL	\$200,000.00	\$540.00
2000025047	ABINGTON MEMORIAL HOSPITAL	\$200,000.00	\$540.00
2000025109	ABINGTON MEMORIAL HOSPITAL	\$50,000.00	\$135.00
2000025171	ABINGTON MEMORIAL HOSPITAL	\$400,000.00	\$1,080.00
2000025190	ABINGTON MEMORIAL HOSPITAL	\$250,000.00	
2000025225	ABINGTON MEMORIAL HOSPITAL	\$300,000.00	\$810.00
2000025236	ABINGTON MEMORIAL HOSPITAL	\$936,878.50	\$2,529.57
2000025242	ABINGTON MEMORIAL HOSPITAL	\$300,000.00	
2000025244	ABINGTON MEMORIAL HOSPITAL	\$600,000.00	\$1,620.00
1020817000	ADAMS, AISHA, ADMINISTRATOR FOR THE ESTATE OF	\$3,500.00	
2000301001	AMN HEALTHCARE INC.	\$18,015.88	\$48.64
2000301002	AMN HEALTHCARE INC.	\$364.00	\$6.0\$
2000301006	AMN HEALTHCARE INC.	\$191.55	\$0.52
2000301007	AMN HEALTHCARE INC.	\$285.04	\$0.770
2000301010	AMN HEALTHCARE INC.	\$303.62	
2000301011	AMN HEALTHCARE INC.	\$1,738.37	\$4.69
2000301022	AMN HEALTHCARE INC.	\$47,990.68	\$129.57
2000301023	AMN HEALTHCARE INC.	\$1,143.01	\$3.09
3000530000	ANDROSCOGGIN VALLEY HOSPITAL	\$400,000.00	\$1,080.00
2000361000	ANTELOPE MEMORIAL HOSPITAL	\$85,047.58	\$229.63
1004883000	ARGO PARTNERS	\$100,000.00	\$270.00
1019713000	ARGO PARTNERS	\$100,000.00	<.
2002225000	ARGO PARTNERS	\$4,739.15	\$12.80
2002225001	ARGO PARTNERS	\$5,260.85	\$14.20
2002450000	ARGO PARTNERS	\$100,000.00	\$270.00
2002725004	ARGO PARTNERS	\$100,000.00	\$270.00
2002827043	ARGO PARTNERS	\$303,815.25	
2003161003	ARGO PARTNERS	\$475,100.00	\$1,
2003602004	ARGO PARTNERS	\$21,231.18	
2003602006	ARGO PARTNERS	\$550,000.00	\$1,485.00

\$607.50 \$57.32 \$1,184.42	\$2,700.00 \$26.01 \$80.87	\$13.50	\$125.92 \$143.82	\$37.13	\$54.27	\$175.50	\$6.49	\$0.12	\$17.36	\$270.00	\$463.24	\$195.03	\$57.30	\$57.30	\$2,304.26	\$68.83	\$160.12	\$212.69	\$7.38	\$779.63	\$810.00	\$1,890.00	\$1,890.00	\$67.50	\$810.00	\$590.16	\$1,080.27	\$337.23
\$225,000.00 \$21,231.18 \$438,674.75	\$1,000,000.00 \$9,635.07	\$5,000.35 \$5,000.00	\$46,638.06 \$53.266.24	\$13,750.00	\$20,100.00	\$65,000.00	\$2,405.50	\$43.28	\$6,430.43	\$100,000.00	\$171,570.00	\$72,234.94	\$21,223.65	\$21,223.65	\$853,430.00	\$25,491.04	\$59,302.38	\$78,775.92	\$2,733.41	\$288,750.00	\$300,000.00	\$700,000.00	\$700,000.00	\$25,000.00	\$300,000.00	\$218,577.97	\$400,100.00	\$124,900.00
10.10.10	(0. (0.)	0.40	10.14	. (0	10	10		10		10	10	10	10	10	10	10	10	10	S	S	S	\$	\$	S	S	\$	S	S
ARGO PARTNERS ARGO PARTNERS ARGO PARTNERS	ARGO PARTNERS ARGO PARTNERS	ARGO PARTNERS ARGO PARTNERS	ARGO PARTNERS	ARGO PARTNERS	ARGO PARTNERS	ARGO PARTNERS	ARGO PARTNERS	ARGO PARTNERS	ARGO PARTNERS	ARGO PARTNERS	ARGO PARTNERS	ARGO PARTNERS	ARGO PARTNERS	ARGO PARTNERS	ARGO PARTNERS	ARGO PARTNERS	ARGO PARTNERS	ARGO PARTNERS	ARGO PARTNERS	ARGO PARTNERS	ARGO PARTNERS	ARGO PARTNERS	ARGO PARTNERS	ARGO PARTNERS	ARGO PARTNERS	ARGO PARTNERS	ARGO PARTNERS	ARGO PARTNERS
2003602016 2003602021 2003602025	2003602038 2004338000	2006337000 2006376010	2006667000	2007670001	2008012005	2009451001	2010855008	2010855012	2010855014	3003354001	3003354021	3003354023	3003354049	3003354050	3003354051	9001482000	9001842000	9001842002	9001842018	9001842019	9002127105	9002127107	9002127108	9002127113	9002127129	9002127201	9002127215	9002127555

ARGO PARTNERS ASSOCIATED PHYSICIANS & SURGEONS CLINIC
KGEONS CLINIC
BASIC CAPITAL MANAGEMENT INC
BECKMAN, 1851EN, A MINOR BEDFORD REGIONAL MEDICAL CENTER
BEDFORD REGIONAL MEDICAL CENTER
HIELD OF KANSAS CITY
BOARD OF TRUSTEES OF PURDUE UNIVERSITY
& BROOKVIEW MANOR

\$191,994.17 \$518.38 \$2.416.367.24 \$6,524.19		\$500,000.00	\$625,000.00 \$1,687.50	\$384.07	\$74,076.00 \$200.01	\$44,871.76 \$121.15	\$60,920.35 \$164.48	\$1,000,000.00 \$2,700.00	\$9,372.57 \$25.31	\$4,142.22 \$11.18	\$16,649.77 \$44.95	\$68,818.82 \$185.81	\$60,000.00 \$162.00	\$36,943.71 \$99.75	\$22,625.00 \$61.09	\$62,501.00	\$75,001.00	\$187,001.00 \$504.90	\$25,001.00 \$67.50	\$50,000.00 \$135.00	\$50,710.56 \$136.92	\$64.00	\$187.40	\$911.00	\$329.30	\$16,898.00 \$45.62	\$547.00	\$1,089.00	\$10,571.79 \$28.54	A \$87,000.00 \$234.90	A \$75,001.00 \$202.50	A \$3,863.00 \$10.43
CENTRAL DUPAGE HEALTH/	CENTRAL MAINE HEALTHCARE CORP	CENTRAL MAINE HEALTHCARE CORP	CITY OF LINCOLN, NEBRASKA	CLARK MEMORIAL HOSPITAL	CLARK MEMORIAL HOSPITAL	CLARK MEMORIAL HOSPITAL	CLARK MEMORIAL HOSPITAL	CLAYPOOL, RUTH	COLON-COLON, JOSE L	COLUMBUS REGIONAL HOSPITAL	COMMUNITY HOSPITAL	COMMUNITY HOSPITAL OF OTTAWA	COMMUNITY HOSPITAL OF OTTAWA	COMMUNITY HOSPITAL OF OTTAWA	COMMUNITY HOSPITALS OF INDIANA	COMMUNITY HOSPITALS OF INDIANA	COMMUNITY HOSPITALS OF INDIANA															
2001533015	2001542000	2001542002	9001740000	2001755001	2001755002	2001755003	2001755007	9001122000	2001854000	2001867004	2001867007	2001867009	2001867013	2001867020	2001867023	2001867024	2001867025	2001867028	2001867034	2001867035	2001867039	9002110006	9002110032	9002110039	9002110044	9002110049	2001899002	2001899003	2001899008	3002517001	3002517003	3002517009

COMMUNITY HOSPITALS OF INDIANA	\$7,150.79	\$19.31
COMMUNITY HOSPITALS OF INDIANA	\$171.00	\$0.46
COMMUNITY HOSPITALS OF INDIANA	\$6,934.31	\$18.72
COMMUNITY HOSPITALS OF INDIANA	\$1,437.50	\$3.88
COMMUNITY HOSPITALS OF INDIANA	\$100,000.00	\$270.00
COMMUNITY HOSPITALS OF INDIANA	\$78,121.19	\$210.93
COMMUNITY HOSPITALS OF INDIANA	\$5,527.50	\$14.92
COMMUNITY HOSPITALS OF INDIANA	\$21,058.00	\$56.86
COMMUNITY HOSPITALS OF INDIANA	\$2,133.16	\$5.76
COMMUNITY HOSPITALS OF INDIANA	\$10,513.00	\$28.39
COMMUNITY HOSPITALS OF INDIANA	\$1,815.83	\$4.90
COMMUNITY HOSPITALS OF INDIANA	\$780.67	\$2.11
COMMUNITY HOSPITALS OF INDIANA	\$42,833.71	\$115.65
COMMUNITY HOSPITALS OF INDIANA	\$2,914.50	\$7.87
COMMUNITY HOSPITALS OF INDIANA	\$1,764.50	\$4.76
COMMUNITY HOSPITALS OF INDIANA	\$1,114.50	\$3.01
COMMUNITY HOSPITALS OF INDIANA	\$2,027.54	\$5.47
COMMUNITY HOSPITALS OF INDIANA	\$79,132.00	\$213.66
COMMUNITY HOSPITALS OF INDIANA	\$1,044.50	\$2.82
COMMUNITY HOSPITALS OF INDIANA	\$88,343.44	\$238.53
COMMUNITY HOSPITALS OF INDIANA	\$7,834.34	\$21.15
COMMUNITY HOSPITALS OF INDIANA	\$4,366.43	\$11.79
COMMUNITY HOSPITALS OF INDIANA	\$15,277.80	\$41.25
COMMUNITY HOSPITALS OF INDIANA	\$13,537.53	\$36.55
COMMUNITY HOSPITALS OF INDIANA	\$3,878.48	\$10.47
COMMUNITY HOSPITALS OF INDIANA	\$5,822.15	\$15.72
COMMUNITY HOSPITALS OF INDIANA	\$6,711.96	\$18.12
COMMUNITY HOSPITALS OF INDIANA	\$1,222.34	\$3.30
COMMUNITY HOSPITALS OF INDIANA	\$97,688.45	\$263.76
COMMUNITY HOSPITALS OF INDIANA	\$7,990.98	\$21.58
COMMUNITY HOSPITALS OF INDIANA	\$4,717.54	\$12.74
COMMUNITY HOSPITALS OF INDIANA	\$44,705.30	\$120.70
COMMUNITY HOSPITALS OF INDIANA	\$1,028.00	\$2.78
COMMUNITY HOSPITALS OF INDIANA	\$9,485.82	\$25.61

COMMUNITY HOSPITALS OF INDIANA
COMMUNITY HOSPITALS OF INDIANA

3002517091	COMMUNITY HOSPITALS OF INDIANA	\$52,509.50	\$141.78
3002517092	COMMUNITY HOSPITALS OF INDIANA	\$37,834.80	\$102.15
3002517093	COMMUNITY HOSPITALS OF INDIANA	\$96,102.98	\$259.48
3002517094	COMMUNITY HOSPITALS OF INDIANA	\$3,689.00	\$9.96
3002517095	COMMUNITY HOSPITALS OF INDIANA	\$7,414.23	\$20.02
3002517096	COMMUNITY HOSPITALS OF INDIANA	\$7,979.47	\$21.54
1004032000	COOPER, SHELBY DARDEN	\$225,000.00	\$607.50
3002697023	CORRECTIONAL MEDICAL SERVICES	\$99,693.15	\$269.17
9003425000	CORRECTIONAL MEDICAL SERVICES	\$22.00	\$0.06
9003425001	CORRECTIONAL MEDICAL SERVICES	\$61.20	\$0.17
9003425002	CORRECTIONAL MEDICAL SERVICES	\$595.74	\$1.61
9003425003	CORRECTIONAL MEDICAL SERVICES	\$41.25	\$0.11
9003425004	CORRECTIONAL MEDICAL SERVICES	\$1,078.94	\$2.91
9003425006	CORRECTIONAL MEDICAL SERVICES	\$71.80	\$0.19
9003425007	CORRECTIONAL MEDICAL SERVICES	\$6,196.99	\$16.73
9003425009	CORRECTIONAL MEDICAL SERVICES	\$6,312.50	\$17.04
9003425010	CORRECTIONAL MEDICAL SERVICES	\$247.50	\$0.67
9003425011	CORRECTIONAL MEDICAL SERVICES	\$1,627.50	\$4.39
9003425012	CORRECTIONAL MEDICAL SERVICES	\$676.50	\$1.83
9003425013	CORRECTIONAL MEDICAL SERVICES	\$51.19	\$0.14
9003425014	CORRECTIONAL MEDICAL SERVICES	\$490.00	\$1.32
9003425015	CORRECTIONAL MEDICAL SERVICES	\$53.05	\$0.14
9003425016	CORRECTIONAL MEDICAL SERVICES	\$22.00	\$0.06
9003425017	CORRECTIONAL MEDICAL SERVICES	\$11,447.96	\$30.91
9003425018	CORRECTIONAL MEDICAL SERVICES	\$50.00	\$0.14
9003425019	CORRECTIONAL MEDICAL SERVICES	\$22.00	\$0.06
9003425020	CORRECTIONAL MEDICAL SERVICES	\$3,709.34	\$10.02
9003425021	CORRECTIONAL MEDICAL SERVICES	\$925.50	\$2.50
9003425022	CORRECTIONAL MEDICAL SERVICES	\$226.95	\$0.61
9003425023	CORRECTIONAL MEDICAL SERVICES	\$122.50	\$0.33
9003425024	CORRECTIONAL MEDICAL SERVICES	\$9,233.41	\$24.93
9003425025	CORRECTIONAL MEDICAL SERVICES	\$70.00	\$0.19
9003425026	CORRECTIONAL MEDICAL SERVICES	\$68.00	\$0.18
9003425027	CORRECTIONAL MEDICAL SERVICES	\$30.67	\$0.08

\$7.51 \$0.07 \$0.42 \$3.16	\$0.04 \$41.77 \$40.31 \$13.62	\$0.23 \$0.23 \$5.37 \$5.17 \$0.03	\$5.71 \$0.09 \$0.24 \$29.95	\$4.34 \$0.08 \$1.17	\$14.96 \$0.20 \$124.72 \$0.68	\$0.50 \$8.87 \$0.66 \$0.03 \$0.19	\$12.83 \$0.78 \$2.75 \$1.41 \$1.46 \$0.97
\$2,782.72 \$25.00 \$154.64 \$1,170.35	\$14.28 \$15,469.57 \$14,930.51 \$5,044.46	\$3,044.40 \$83.75 \$1,990.73 \$1,913.98 \$10.00	\$2,114.75 \$33.00 \$89.50 \$11,094.27	\$1,606.04 \$30.00 \$433.25	\$5,540.88 \$75.00 \$46,193.02 \$252.60	\$222.50 \$3,285.00 \$245.05 \$10.00 \$70.00	\$4,751.32 \$289.51 \$1,019.05 \$521.20 \$540.00 \$358.76
CORRECTIONAL MEDICAL SERVICES CORRECTIONAL MEDICAL SERVICES CORRECTIONAL MEDICAL SERVICES CORRECTIONAL MEDICAL SERVICES		CORRECTIONAL MEDICAL SERVICES	CORRECTIONAL MEDICAL SERVICES CORRECTIONAL MEDICAL SERVICES CORRECTIONAL MEDICAL SERVICES CORRECTIONAL MEDICAL SERVICES			CORRECTIONAL MEDICAL SERVICES CORRECTIONAL MEDICAL SERVICES CORRECTIONAL MEDICAL SERVICES CORRECTIONAL MEDICAL SERVICES	CORRECTIONAL MEDICAL SERVICES
9003425028 9003425029 9003425030	9003425032 9003425034 9003425035	9003425036 9003425037 9003425038 9003425039 9003425040	9003425041 9003425042 9003425043	9003425045 9003425046 9003425047	9003425048 9003425049 9003425050 9003425051	9003425052 9003425053 9003425054 9003425055	9003425057 9003425058 9003425059 9003425060 9003425061

9003425063	CORRECTIONAL MEDICAL SERVICES	\$4,589.28	\$12.39
9003425064	CORRECTIONAL MEDICAL SERVICES	\$999.59	\$2.70
9003425065	CORRECTIONAL MEDICAL SERVICES	\$2,765.40	\$7.47
9003425066	CORRECTIONAL MEDICAL SERVICES	\$2,870.17	\$7.75
9003425067	CORRECTIONAL MEDICAL SERVICES	\$3,159.03	\$8.53
9003425068	CORRECTIONAL MEDICAL SERVICES	\$5,032.50	\$13.59
9003425069	CORRECTIONAL MEDICAL SERVICES	\$6,973.96	\$18.83
9003425070	CORRECTIONAL MEDICAL SERVICES	\$113.00	\$0.31
9003425071	CORRECTIONAL MEDICAL SERVICES	\$402.42	\$1.09
9003425072	CORRECTIONAL MEDICAL SERVICES	\$852.25	\$2.30
9003425073	CORRECTIONAL MEDICAL SERVICES	\$90.00	\$0.24
9003425074	CORRECTIONAL MEDICAL SERVICES	\$2,629.98	\$7.10
9003425075	CORRECTIONAL MEDICAL SERVICES	\$6,753.95	\$18.24
9003425076	CORRECTIONAL MEDICAL SERVICES	\$4,441.99	\$11.99
9003425077	CORRECTIONAL MEDICAL SERVICES	\$22.00	\$0.06
9003425078	CORRECTIONAL MEDICAL SERVICES	\$1,392.45	\$3.76
9003425079	CORRECTIONAL MEDICAL SERVICES	\$126.30	\$0.34
9003425080	CORRECTIONAL MEDICAL SERVICES	\$316.50	\$0.85
9003425081	CORRECTIONAL MEDICAL SERVICES	\$390.98	\$1.06
9003425082	CORRECTIONAL MEDICAL SERVICES	\$112.50	\$0.30
9003425083	CORRECTIONAL MEDICAL SERVICES	\$1,553.50	\$4.19
9003425084	CORRECTIONAL MEDICAL SERVICES	\$247.50	\$0.67
9003425085	CORRECTIONAL MEDICAL SERVICES	\$34.80	\$0.09
9003425086	CORRECTIONAL MEDICAL SERVICES	\$4,028.96	\$10.88
9003425087	CORRECTIONAL MEDICAL SERVICES	\$52.50	\$0.14
9003425088	CORRECTIONAL MEDICAL SERVICES	\$1,540.23	\$4.16
9003425089	CORRECTIONAL MEDICAL SERVICES	\$916.26	\$2.47
9003425090	CORRECTIONAL MEDICAL SERVICES	\$54.25	\$0.15
9003425091	CORRECTIONAL MEDICAL SERVICES	\$51.00	\$0.14
9003425092	CORRECTIONAL MEDICAL SERVICES	\$6,853.83	\$18.51
9003425093	CORRECTIONAL MEDICAL SERVICES	\$5,850.06	\$15.80
9003425094	CORRECTIONAL MEDICAL SERVICES	\$341.10	\$0.92
9003425095	CORRECTIONAL MEDICAL SERVICES	\$1,479.85	\$4.00
9003425096	CORRECTIONAL MEDICAL SERVICES	\$16.85	\$0.05

CORRECTIONAL MEDICAL SERVICES CORREC	\$262.97 \$0.71		\$4.75 \$0.01	\$54.25 \$0.15	0.00 \$7.26	4.52 \$36.08	\$22.00 \$0.06			\$9.50 \$0.03		\$23.92 \$0.06	\$239.73 \$0.65	3.23 \$23.20	.8.17 \$3.32	\$756.00 \$2.04	0.90 \$4.30	7.33 \$15.95	1.68 \$11.75		7.80 \$3.18		\$10.00	\$751.87 \$2.03	.3.34 \$31.09	11.12 \$117.94	\$879.94 \$2.38	\$108.00 \$0.29	7.15 \$12.01	\$889.05 \$2.40	\$30.00	\$81.00 \$0.22	\$164.00 \$0.44
	\$262	\$425	7\$	75\$	\$2,690.00	\$13,364.52	\$22	\$3,698.53)66\$	3\$	\$17	\$23	\$236	\$8,593.23	\$1,228.17	\$750	\$1,590.90	\$5,907.33	\$4,351.68	\$2,253.37	\$1,177.80	\$1,520.40	\$10	\$75	\$11,513.34	\$43,681.12	\$879	\$10	\$4,447.15	\$88\$	\$3(8\$	\$16
																										CORRECTIONAL MEDICAL SERVICES							

CORRECTIONAL MEDICAL SERVICES CORRECTIONAL MEDICAL SERVICES
S
CORRECTIONAL MEDICAL SERVICES
CORRECTIONAL MEDICAL SERVICES
CORRECTIONAL MEDICAL SERVICES INC ET AL

3002697087	CORRECTIONAL MEDICAL SERVICES INC ET AL	\$1,400.00	\$3.78
3002697099	CORRECTIONAL MEDICAL SERVICES INC ET AL	\$78.00	\$0.21
3002697109	CORRECTIONAL MEDICAL SERVICES INC ET AL	\$46.24	\$0.12
3002697113	CORRECTIONAL MEDICAL SERVICES INC ET AL	\$6,738.28	\$18.19
3002697031	CORRECTIONAL MEDICAL SERVICES INC ET AL/D CLYDE MD	\$2,080.98	\$5.62
3002697074		\$33,750.10	\$91.13
9001958007	CORRECTIONAL MEDICAL SERVICES INC ETAL	\$537.98	\$1.45
9001958016	CORRECTIONAL MEDICAL SERVICES INC ETAL	\$139.54	\$0.38
9001958029	CORRECTIONAL MEDICAL SERVICES INC ETAL	\$2,396.21	\$6.47
9001958099	CORRECTIONAL MEDICAL SERVICES INC ETAL	\$121.88	\$0.33
9001958123	CORRECTIONAL MEDICAL SERVICES INC ETAL	\$220.54	\$0.60
9001958159	CORRECTIONAL MEDICAL SERVICES INC ETAL	\$1,626.40	\$4.39
9001958202	CORRECTIONAL MEDICAL SERVICES INC ETAL	\$525.98	\$1.42
9001958298	CORRECTIONAL MEDICAL SERVICES INC ETAL	\$310.16	\$0.84
9001958305	CORRECTIONAL MEDICAL SERVICES INC ETAL	\$186.11	\$0.50
9001958310	CORRECTIONAL MEDICAL SERVICES INC ETAL	\$1,669.89	\$4.51
9001958333	CORRECTIONAL MEDICAL SERVICES INC ETAL	\$88.20	\$0.24
9001958363	CORRECTIONAL MEDICAL SERVICES INC ETAL	\$25,000.00	\$67.50
9001958391	CORRECTIONAL MEDICAL SERVICES INC ETAL	\$358.60	\$0.97
9001958401	CORRECTIONAL MEDICAL SERVICES INC ETAL	\$117.84	\$0.32
9001958404	CORRECTIONAL MEDICAL SERVICES INC ETAL	\$89.37	\$0.24
9001958406	CORRECTIONAL MEDICAL SERVICES INC ETAL	\$231.99	\$0.63
9001958423	CORRECTIONAL MEDICAL SERVICES INC ETAL	\$729.63	\$1.97
9001958441	CORRECTIONAL MEDICAL SERVICES INC ETAL	\$1,925.75	\$5.20
9001958471	CORRECTIONAL MEDICAL SERVICES INC ETAL	\$70.00	\$0.19
9001958472	CORRECTIONAL MEDICAL SERVICES INC ETAL	\$201.25	\$0.54
9001958476	CORRECTIONAL MEDICAL SERVICES INC ETAL	\$1,368.36	\$3.69
9001958477	CORRECTIONAL MEDICAL SERVICES INC ETAL	\$10.00	\$0.03
9001958478	CORRECTIONAL MEDICAL SERVICES INC ETAL	\$14.25	\$0.04
9001958479	CORRECTIONAL MEDICAL SERVICES INC ETAL	\$1,102.29	\$2.98
9001958480	CORRECTIONAL MEDICAL SERVICES INC ETAL	\$3,181.29	\$8.59
9001958481	CORRECTIONAL MEDICAL SERVICES INC ETAL	\$21.80	\$0.06
9001958495	CORRECTIONAL MEDICAL SERVICES INC ETAL	\$75,000.00	\$202.50
9002072001	CORRECTIONAL MEDICAL SERVICES INC.	\$124,999.00	\$337.50

9001958038	L SERVICES, INC.,	\$7,055.64	\$19.05
9001958153	L SERVICES, INC.,	\$4/1.52	77.15
9001958177		\$262.46	\$0.71 \$0.18
9001958473	CORRECTIONAL MEDICAL SERVICES, INC., ETAL	0.0/\$	\$0.19
9001958498		\$148,865.70	\$401.94
9001958499	CORRECTIONAL MEDICAL SERVICES, INC., ETAL	\$200.75	\$0.54
2007084022	COTTAGE HOSPITAL	\$15,000.00	\$40.50
3002783000	CRAVEN REGIONAL MEDICAL CENTER	\$304,907.28	\$823.25
3002783001	CRAVEN REGIONAL MEDICAL CENTER	\$766,982.88	\$2,070.85
3002783002	CRAVEN REGIONAL MEDICAL CENTER	\$189,919.20	\$512.78
3002783003	CRAVEN REGIONAL MEDICAL CENTER	\$23,248.15	\$62.77
3002783004	CRAVEN REGIONAL MEDICAL CENTER	\$785,505.59	\$2,120.87
3002783005	CRAVEN REGIONAL MEDICAL CENTER	\$25,000.00	\$67.50
3002783006	CRAVEN REGIONAL MEDICAL CENTER	\$11,573.00	\$31.25
3002783008	CRAVEN REGIONAL MEDICAL CENTER	\$86,285.28	\$232.97
3002783009	CRAVEN REGIONAL MEDICAL CENTER	\$395,449.87	\$1,067.71
3002783010	CRAVEN REGIONAL MEDICAL CENTER	\$7,464.06	\$20.15
3002783011	CRAVEN REGIONAL MEDICAL CENTER	\$36,006.56	\$97.22
3002783012	CRAVEN REGIONAL MEDICAL CENTER	\$11,671.65	\$31.51
3002783013	CRAVEN REGIONAL MEDICAL CENTER	\$110.00	\$0.30
3002783014	CRAVEN REGIONAL MEDICAL CENTER	\$44.97	\$0.12
3002783015	CRAVEN REGIONAL MEDICAL CENTER	\$4,254.26	\$11.49
3002783016	CRAVEN REGIONAL MEDICAL CENTER	\$448.26	\$1.21
3002783017	CRAVEN REGIONAL MEDICAL CENTER	\$761.42	\$2.06
3002783018	CRAVEN REGIONAL MEDICAL CENTER	\$333.29	\$0.90
3002783019	CRAVEN REGIONAL MEDICAL CENTER	\$661.91	\$1.79
3002783020	CRAVEN REGIONAL MEDICAL CENTER	\$3,254.31	\$8.79
3002783021	CRAVEN REGIONAL MEDICAL CENTER	\$996.14	\$2.69
3002783022	CRAVEN REGIONAL MEDICAL CENTER	\$178.71	\$0.48
3002783023	CRAVEN REGIONAL MEDICAL CENTER	\$4,658.10	\$12.58
3002783024	CRAVEN REGIONAL MEDICAL CENTER	\$1,350.61	\$3.65
3002783025	CRAVEN REGIONAL MEDICAL CENTER	\$232.98	\$0.63
3002783026	CRAVEN REGIONAL MEDICAL CENTER	\$255.37	\$0.69
3002783027	CRAVEN REGIONAL MEDICAL CENTER	\$150.00	\$0.41

3002783028	CRAVEN REGIONAL MEDICAL CENTER	\$128.59	\$0.35
3002783029	CRAVEN REGIONAL MEDICAL CENTER	\$256.52	\$0.69
3002783030	CRAVEN REGIONAL MEDICAL CENTER	\$400.00	\$1.08
2002201000	DANBURY HEALTH SYSTEMS INC	\$1,981,439.85	\$5,349.89
2002201001	DANBURY HEALTH SYSTEMS INC	\$12,107.77	\$32.69
2002201006	DANBURY HEALTH SYSTEMS INC	\$750,000.00	\$2,025.00
2002201009	DANBURY HEALTH SYSTEMS INC	\$17,408.35	\$47.00
2002201025	DANBURY HEALTH SYSTEMS INC	\$1,035,818.00	\$2,796.71
9002153006	DANBURY HOSPITAL	\$576,159.60	\$1,555.63
9002153008	DANBURY HOSPITAL	\$3,041,037.31	\$8,210.80
2002226001	DAVENPORT HOSPITAL AMBULANCE CORP/DBA MEDIC EMS	\$49,426.68	\$133.45
2002275032	DEACONESS HEALTH SYSTEMS INC	\$37,042.63	\$100.02
1004809000	DEFILIPPO, JOHN	\$700,000.00	\$1,890.00
1004809004	DEFILIPPO, JOHN	\$250,000.00	\$675.00
3003167001	DEWITT COMMUNITY HOSPITAL	\$700,000.00	\$1,890.00
2002474001	DIAGNOSTIC CLINIC	\$2,416.74	\$6.53
2002474005	DIAGNOSTIC CLINIC	\$9,371.00	\$25.30
2002474006	DIAGNOSTIC CLINIC	\$162,302.02	\$438.22
2002474009	DIAGNOSTIC CLINIC	\$47,969.35	\$129.52
2002474014	DIAGNOSTIC CLINIC	\$3,892.30	\$10.51
2002550002	DISTRICT HOSPITAL PARTNERS LP	\$675,000.00	\$1,822.50
2002550045	DISTRICT HOSPITAL PARTNERS LP	\$450,000.00	\$1,215.00
2002550049	DISTRICT HOSPITAL PARTNERS LP	\$1,097,757.84	\$2,963.95
2002550061	DISTRICT HOSPITAL PARTNERS LP	\$54,593.19	\$147.40
9001698000	DRAKE, FRED MD	\$10,000.00	\$27.00
1005579001	DZIKOWSKI, DYLAN C (A MINOR)	\$297,583.00	\$803.47
9002611007	EDINBURG REGIONAL MEDICAL CENTER	\$50,000.00	\$135.00
9002611014	EDINBURG REGIONAL MEDICAL CENTER	\$15,000.00	\$40.50
9002611027	EDINBURG REGIONAL MEDICAL CENTER	\$126,000.00	\$340.20
9002611038	EDINBURG REGIONAL MEDICAL CENTER	\$3,700,000.00	\$9,990.00
2002806000	ELLIOT HOSPITAL	\$900,000.00	\$2,430.00
2002806002	ELLIOT HOSPITAL	\$1,225,200.00	\$3,308.04
2002859000	EMPLOYED PHYSICIANS OF TENET HEALTHCARE/MMC	\$97,720.47	\$263.85
2002884040	EPISCOPAL HOSPITAL	\$500,000.00	\$1,350.00

00.00 \$1,485.27 62.19 \$2,334.32 00.00 \$202.50 \$2.00 \$635.18 00.00 \$5,400.00 00.00 \$1,350.00		\$1,161.08 00.00 \$5,940.00 00.00 \$742.23 82.34 \$623.65 86.26 \$1,130.72 50.00 \$321.98	\$ \$ \$ \$	w w	\$75,001.00 \$75,001.00 \$75,001.00 \$75,000.00 \$7,138.80 \$19.27
RA \$550,100.00 RA \$864,562.19 RA \$75,000.00 RA \$235,252.00 RA \$2,000,000.00 RA \$2,000,000.00	νν νν 	FISHEL \$430,029.75 FISHEL \$2,200,000.00 FISHEL \$274,900.00 FISHEL \$230,982.34 FISHEL \$418,786.26 FISHEL \$419,250.00	\$ 25, \$ \$ \$	\$100,000.00 \$193,074.95 \$796.98 \$7,500.00 \$71,110.17 \$16,410.60	\$11,0 \$75,0 \$75,0 \$75,0 \$75,0
EQUITY TRUST CO CUSTODIAN FBO DAVID FISHEL IRA EQUITY TRUST CO CUSTODIAN FBO DAVIS FISHEL IRA EQUITY TRUST CO. CUSTODIAN	EQUITY TRUST COMP CUSTODIAN FBO DAVID FISHEL IRA EQUITY TRUST COMPANY CUSTODIAN EQUITY TRUST COMPANY CUSTODIAN FBO DAVID FISHEL EQUITY TRUST COMPANY CUSTODIAN FBO DAVID FISHEL EQUITY TRUST COMPANY CUSTODIAN FBO DAVID FISHEL	EQUITY TRUST COMPANY CUSTODIAN FBO DAVID FISHEL	EQUITY TRUST COMPANY CUSTODIAN FBO DAVID FISHEL EQUITY TRUST COMPANY CUSTODIAN FBO DAVID FISHEL EQUITY TRUST COMPANY FBO DAVID FISHEL IRA EQUITY TRUST COMPANY FBO DAVID FISHEL IRA EQUITY TRUST COMPANY FBO DAVID FISHEL IRA EXETER HEALTH RESOURCES INC ETAL	EXETER HEALTH RESOURCES INC ETAL EXETER HEALTH RESOURCES INC ETAL FLOOD, WILLIAM A, MD PC FLOYD MEMORIAL HOSPITAL & FLOYD MEMORIAL HOSPITAL & FLOYD MEMORIAL HOSPITAL &	FLOYD MEMORIAL HOSPITAL & FLOYD MEMORIAL HOSPITAL & GARCIA, BERTA GEN VENTURES/DBA CRESCENT LAUNDRIES
1017424000 9001984000 9001984005 9001984008 2003699000 2009843000	1018891000 2000090000 1020420000 2000714001 2006226031	2006226036 2006226053 2009881000 2009881005 2010033004	3011924002 9002039031 2003258002 2003258004 2003258012 2002939006	2002939034 2002939040 2003179000 3004036013 3004036014	3004036025 3004036028 3004036030 9001407000 2002091000

2002091001	GEN VENTURES/DBA CRESCENT LAUNDRIES	\$120,461.01	\$325.24
3004474000	GHOSH, SUBRATA	\$3,814.67	\$10.30
2003695003	GOOD SAMARITAN HOSPITAL	\$294.00	\$0.79
2003695007	GOOD SAMARITAN HOSPITAL	\$52,699.72	\$142.29
2003695012	GOOD SAMARITAN HOSPITAL	\$39,630.00	\$107.00
9000066005	GRANVILLE MEDICAL CENTER	\$100,000.00	\$270.00
2003986007	HAMILTON CENTER INC	\$346.95	\$0.94
2004021007	HANOVER HOSPITAL	\$90,000.00	\$243.00
3004949000	HARRISBURG HOSPITAL	\$12,446.00	\$33.60
1008537000	HATFIELD DECD, NORA (ESTATE OF)	\$32,000.00	\$86.40
1008632000	HAZY, KATHLEEN A	\$400,000.00	\$1,080.00
1008632001	HAZY, KATHLEEN A	\$100,000.00	\$270.00
1009292000	HOPKINS, KATHY LEE	\$54,000.00	\$145.80
3005298001	HOSPITAL PAVIA	\$600,000.00	\$1,620.00
2004423000	HOWARD YOUNG HEALTH CARE INC	\$10,000.00	\$27.00
2004440032	HUDSON MEDICAL CENTER (HOSPITAL)	\$1,088.99	\$2.94
2004516000	IN HOME HEALTH INC	\$205,998.00	\$556.19
2004652000	JACKSONVILLE CARDIOVASCULAR CENTER F/K/A JACKSONVI	\$150,275.89	\$405.74
1008813000	JACQUELINE HERBER AND	\$250,000.00	\$675.00
3008395001	JENNIE EDMUNDSON MEMORIAL HOSPITAL	\$309,926.35	\$836.80
2004739000	JENNIE M MELHAM MEMORIAL MEDICAL CENTER	\$72,920.59	\$196.89
3012638010	KALEIDA HEALTH	\$12,700,000.00	\$34,290.00
9001325000	KARLINSKY MD, PAUL	\$24,150.84	\$65.21
2005003001	KELSEY-SEYBOLD MEDICAL GROUP PA	\$10,293.70	\$27.79
2005003005	KELSEY-SEYBOLD MEDICAL GROUP PA	\$23,574.50	\$63.65
2005003007	KELSEY-SEYBOLD MEDICAL GROUP PA	\$32,281.50	\$87.16
2005003008	KELSEY-SEYBOLD MEDICAL GROUP PA	\$7,740.38	\$20.90
2005003009	KELSEY-SEYBOLD MEDICAL GROUP PA	\$202,785.00	\$547.52
2005003010	KELSEY-SEYBOLD MEDICAL GROUP PA	\$202,785.00	\$547.52
2005003014	KELSEY-SEYBOLD MEDICAL GROUP PA	\$255.50	\$0.69
2005003016	KELSEY-SEYBOLD MEDICAL GROUP PA	\$32,197.50	\$86.93
2005003023	KELSEY-SEYBOLD MEDICAL GROUP PA	\$156,485.04	\$422.51
2005003024	KELSEY-SEYBOLD MEDICAL GROUP PA	\$100,000.00	\$270.00
2005003029	KELSEY-SEYBOLD MEDICAL GROUP PA	\$23,574.50	\$63.65

\$1,000,000.00 \$274.50 \$0.74 \$27 553 00				\$23.1/ \$877.50 \$2.37	\$43,228.00 \$116.72	\$1,400.00 \$3.78		\$39,134.99 \$105.66	\$2,437.50 \$6.58	\$1,800.00 \$4.86	\$124,515.10 \$336.19	\$606,527.99 \$1,637.63	\$250,000.00 \$675.00	\$3,219.03 \$8.69	\$41,606.32 \$112.34	\$20,728.50 \$55.97	\$2,906.29 \$7.85	\$157.50 \$0.43	\$3,538.20 \$9.55	\$3,923.10 \$10.59	\$1,966.29 \$5.31	\$200,000.00	\$1,000,000.00	\$100.00	\$700,000.00	\$1,300,000.00 \$3,510.00	\$39,000.00	\$200,000.00	\$64,853.00 \$175.10	
KELSEY-SEYBOLD MEDICAL GROUP PA KELSEY-SEYBOLD MEDICAL GROUP PA KELSEY-SEYBOLD MEDICAL GROUP PA	KELSEY-SETBOLD INEDICAL GROUP PA KELSEY-SEYBOLD MEDICAL GROUP PA KELSEY-SEYBOLD MEDICAL GROUP PA	KELSEY-SEYBOLD MEDICAL GROUP PA	KELSEY-SEYBOLD MEDICAL GROUP PA	KELSEY-SEYBOLD IMEDICAL GROUP PA KELSEY-SEYBOLD MEDICAL GROUP PA	KELSEY-SEYBOLD MEDICAL GROUP PA	KENDALL, CYNTHIA S	KENT & QUEEN ANNE'S HOSPITAL INC	KEYSTONE HEALTH PLAN CENTRAL INC	KHA WORKER'S COMPENSATION FUND, INC.	KRDM INVESTMENTS, LLC	KRDM INVESTMENTS, LLC	LAMOOREAIA, HATTIE S	LANCASTER MENNONITE HOSPITAL	LANCASTER MENNONITE HOSPITAL	LATROBE AREA HOSPITAL	LAURENS COUNTY HOSPITAL	LEHIGH VALLEY HOSPITAL													
2005003042 2005003057	2005003059 2005003059 2005003060	2005003062	2005003063	2005003064 2005003065	2005003066	2005003067	2005003068	2005003070	2005003071	2005003072	2005003073	2005003079	9002705000	2005022000	9002059002	9000864001	9000864008	9000864015	9000864020	9000864021	9000864030	1013716000	1013716001	1011319000	9001294000	9001294001	2005418015	2005425003	2005498015	

.00 \$67.50 .00 \$540.00		.00 \$135.00	.76 \$184.60	00 \$67.50	.00 \$175.98	.00 \$54.00	.90 \$61.08	87 \$76.21	.28 \$45.85	:95 \$0.51	.82 \$102.15	.12 \$321.14	95 \$5.95	,00 \$121.50	.00 \$229.50	.82 \$12.43	.00 \$810.00		.80 \$153.90	.00 \$23.63	.35 \$408.28	52.42	00 \$202.50	3.00 \$2.76	30.00	6.79 \$6.79	.30 \$1.08	3.26 \$105.22	5.14 \$94.08	63 \$74.77	00 \$189.00	\$ \$ \$ \$ \$ \$ \$ \$ \$ \$ \$ \$ \$ \$ \$ \$ \$ \$ \$
\$25,000.00	\$100.00	\$50,000.00	\$68,371.76	\$25,001.00	\$65,178.00	\$20,000.00	\$22,622.90	\$28,224.87	\$16,980.28	\$187.95	\$37,834.82	\$118,942.12	\$2,201.95	\$45,000.00	\$85,000.00	\$4,604.82	\$300,000.00	\$75,000.00	08.666,95\$	\$8,750.00	\$151,216.35	\$896.82	\$75,001.00	\$1,023.00	\$60.00	\$2,515.79	\$400.30	\$38,970.26	\$34,843.14	\$27,691.63	\$70,001.00	UV 809 85
LEONARD E. EVANS M.D.	LIFE CARE CENTERS OF AMERICA	LIQUIDITY SOLUTIONS INC	LIQUIDITY SOLUTIONS INC.	ONE SNOTH TOO ALIGNION																												
2003480002	2005605069	2000151000	2002283005	2002283007	2002719002	2002905393	2003551000	2003798000	2003798001	2003798002	2003798003	2003798004	2003798005	2007409000	2009484001	2009484002	2009698061	2010050013	3003598000	3003803003	3004100001	3006529005	3006529007	3011529000	3011529001	3011529002	3011529003	3011529004	9002156000	9003399000	3007774001	7006023000

2006793005	LIQUIDITY SOLUTIONS, INC.	\$10,688.46	\$28.86
2006793013	LIQUIDITY SOLUTIONS, INC.	\$37,487.10	\$101.22
2007443000	LIQUIDITY SOLUTIONS, INC.	\$129,292.00	\$349.09
2007443002	LIQUIDITY SOLUTIONS, INC.	\$124,733.00	\$336.78
2007443004	LIQUIDITY SOLUTIONS, INC.	\$75,520.00	\$203.90
3008266005	LIQUIDITY SOLUTIONS, INC.	\$8,800.00	\$23.76
9003591000	LIQUIDITY SOLUTIONS, INC.	\$60,000.00	\$162.00
1014779000	LORRAINE NEWMAN	\$100,000.00	\$270.00
2005011001	MAINE GENERAL HEALTH	\$700,000.00	\$1,890.00
2005011006	MAINE GENERAL HEALTH	\$200,000.00	\$540.00
9002089000	MANOR CARE, INC	\$498,203.97	\$1,345.15
9002089001	MANOR CARE, INC	\$100.00	\$0.27
9002089002	MANOR CARE, INC	\$100.00	\$0.27
9002089003	MANOR CARE, INC	\$100.00	\$0.27
9002089004	MANOR CARE, INC	\$100.00	\$0.27
9002089005	MANOR CARE, INC	\$625,100.00	\$1,687.77
9002089007	MANOR CARE, INC	\$100.00	\$0.27
9002089008	MANOR CARE, INC	\$100.00	\$0.27
9002089010	MANOR CARE, INC	\$650,100.00	\$1,755.27
2006104002	MCALLEN MEDICAL CENTER	\$150,000.00	\$405.00
2006104003	MCALLEN MEDICAL CENTER	\$250,000.00	\$675.00
2006104022	MCALLEN MEDICAL CENTER	\$465,000.00	\$1,255.50
2006104031	MCALLEN MEDICAL CENTER	\$150,000.00	\$405.00
2006104034	MCALLEN MEDICAL CENTER	\$95,000.00	\$256.50
2006104048	MCALLEN MEDICAL CENTER	\$658,052.00	\$1,776.74
2006104051	MCALLEN MEDICAL CENTER	\$250,000.00	\$675.00
2006104085	MCALLEN MEDICAL CENTER	\$175,000.00	\$472.50
2006104133	MCALLEN MEDICAL CENTER	\$200,000.00	\$540.00
2006104219	MCALLEN MEDICAL CENTER	\$154,000.00	\$415.80
2006104223	MCALLEN MEDICAL CENTER	\$97,585.53	\$263.48
2006104224	MCALLEN MEDICAL CENTER	\$2,935,000.00	\$7,924.50
9002634013	MCALLEN MEDICAL CENTER/EDINBURG REGIONAL MED CTR	\$2,036.67	\$5.50
9002634051	MCALLEN MEDICAL CENTER/EDINBURG REGIONAL MED CTR	\$1,000,000.00	\$2,700.00
9002634102	MCALLEN MEDICAL CENTER/EDINBURG REGIONAL MED CTR	\$260,000.00	\$702.00

9002634139	MCALLEN MEDICAL CENTER/EDINBURG REGIONAL MED CTR	\$655,000.00	\$1,768.50
9002634162	MCALLEN MEDICAL CENTER/EDINBURG REGIONAL MED CTR	\$300,000.00	\$810.00
9001176000	MCQUEEN, GLENN B	\$100,000.00	\$270.00
1018734000	MCS CAPITAL LLC	\$325,000.00	\$877.50
1018734001	MCS CAPITAL LLC	\$575,000.00	\$1,552.50
1018734003	MCS CAPITAL LLC	\$575,000.00	\$1,552.50
2004135003	MCS CAPITAL LLC	\$700,000.00	\$1,890.00
2004135004	MCS CAPITAL LLC	\$700,000.00	\$1,890.00
2004135005	MCS CAPITAL LLC	\$2,269,154.63	\$6,126.72
2004135006	MCS CAPITAL LLC	\$700,000.00	\$1,890.00
3001069275	MCS CAPITAL LLC	\$243.50	\$0.66
3001069278	MCS CAPITAL LLC	\$450,073.30	\$1,215.20
3001069279	MCS CAPITAL LLC	\$150,000.00	\$405.00
3001069280	MCS CAPITAL LLC	\$66,967.86	\$180.81
3001069283	MCS CAPITAL LLC	\$150,000.00	\$405.00
3001069284	MCS CAPITAL LLC	\$385,238.66	\$1,040.14
3001069285	MCS CAPITAL LLC	\$280,589.44	\$757.59
3001069291	MCS CAPITAL LLC	\$25,381.75	\$68.53
3001069295	MCS CAPITAL LLC	\$58,259.29	\$157.30
1018734004	MCS CAPTIAL LLC	\$425,000.00	\$1,147.50
9002010000	MEDICAL CARE AVAILABILITY AND	\$21,260.69	\$57.40
9002010004	MEDICAL CARE AVAILABILITY AND	\$55,512.09	\$149.88
9002010005	MEDICAL CARE AVAILABILITY AND	\$26,155.64	\$70.62
9002010006	MEDICAL CARE AVAILABILITY AND	\$38,497.14	\$103.94
9002010007	MEDICAL CARE AVAILABILITY AND	\$12,824.50	\$34.63
9002010008	MEDICAL CARE AVAILABILITY AND	\$12,824.49	\$34.63
9002010009	MEDICAL CARE AVAILABILITY AND	\$31,897.27	\$86.12
9002010010	MEDICAL CARE AVAILABILITY AND	\$1,967.00	\$5.31
9002010011	MEDICAL CARE AVAILABILITY AND	\$6,233.55	\$16.83
9002010012	MEDICAL CARE AVAILABILITY AND	\$1,086.45	\$2.93
9002010013	MEDICAL CARE AVAILABILITY AND	\$42,655.48	\$115.17
9002010014	MEDICAL CARE AVAILABILITY AND	\$675.90	\$1.82
9002010015	MEDICAL CARE AVAILABILITY AND	\$1,861.88	\$5.03
9002010016	MEDICAL CARE AVAILABILITY AND	\$1,160.86	\$3.13

\$40.77 \$27.96 \$8.67	\$8.67 \$3.84 \$46.90	\$46.90 \$2.15	\$4.22 \$132.72	\$2.54 \$1.95	\$12.25	\$56.73	\$72.51	\$50.51	\$26.07	\$0.83	\$146.51	\$50.68	\$28.98	\$115.15 \$66.06	\$3.46	\$76.26	\$51.53	\$8.21	\$13.55	\$180.75	\$29.59	\$63.21	\$14.37
\$15,101.77 \$10,355.25 \$3,210.83	\$3,210.82 \$1,423.18 \$17.372.10	\$17,372.10 \$796.25	\$1,564.72 \$49,156.98	\$941.89 \$723.95	\$4,537.94	\$21,012.26	\$26,855.86	\$18,709.14	\$9,657.02 \$9,657.02	\$308.00	\$54,264.17	\$18,772.05	\$10,732.80	\$42,646.56 \$24.466.10	\$1,281.42	\$28,244.69	\$19,084.00	\$3,040.14	\$5,017.00	\$66,944.82	\$10,959.73	\$23,412.06	\$5,320.55
MEDICAL CARE AVAILABILITY AND MEDICAL CARE AVAILABILITY AND MEDICAL CARE AVAILABILITY AND	MEDICAL CARE AVAILABILITY AND MEDICAL CARE AVAILABILITY AND	MEDICAL CARE AVAILABILITY AND MEDICAL CARE AVAILABILITY AND	MEDICAL CARE AVAILABILITY AND MEDICAL CARE AVAILABILITY AND	MEDICAL CARE AVAILABILITY AND MEDICAL CARE AVAILABILITY AND	MEDICAL CARE AVAILABILITY AND	MEDICAL CARE AVAILABILITY AND MEDICAL CARE AVAILABILITY AND	MEDICAL CARE AVAILABILITY AND	MEDICAL CARE AVAILABILITY AND	MEDICAL CARE AVAILABILITY AND MEDICAL CARE AVAILABILITY AND	MEDICAL CARE AVAILABILITY AND MEDICAL CARE AVAILABILITY AND	MEDICAL CARE AVAILABILITY AND												
9002010017	9002010020	9002010023 9002010024	9002010025 9002010026	9002010027 9002010028	9002010029	9002010030 9002010031	9002010032	9002010033	9002010034 9002010035	9002010036	9002010037	9002010038	9002010039	9002010040	9002010042	9002010043	9002010044	9002010045	9002010046	9002010047	9002010048	9002010049	9002010050

	MEDICAL CARE AVAILABILITY AND	\$8,480.32	\$22.90
MEDICAL	MEDICAL CAKE AVAILABILI I TAND MEDICAL CARE AVAILABILITY AND	\$3,744.53	\$10.11
MEDICAL	MEDICAL CARE AVAILABILITY AND	\$13,709.50	\$37.02
MEDICAL	MEDICAL CARE AVAILABILITY AND	\$5,098.94	\$13.77
MEDICA	MEDICAL CARE AVAILABILITY AND	\$20,140.57	\$54.38
MEDICA	MEDICAL CARE AVAILABILITY AND	\$5,129.75	\$13.85
MEDICA	MEDICAL CARE AVAILABILITY AND	\$17,682.23	\$47.74
MEDIC/	MEDICAL CARE AVAILABILITY AND	\$17,682.22	\$47.74
MEDIC/	MEDICAL CARE AVAILABILITY AND	\$24,711.66	\$66.72
MEDIC/	MEDICAL CARE AVAILABILITY AND	\$2,261.20	\$6.11
MEDIC/	MEDICAL CARE AVAILABILITY AND	\$25,173.57	\$67.97
MEDICA	MEDICAL CARE AVAILABILITY AND	\$1,263.00	\$3.41
MEDIC/	MEDICAL CARE AVAILABILITY AND	\$3,407.80	\$9.20
MEDIC	MEDICAL CARE AVAILABILITY AND	\$300.00	\$0.81
MEDIC	MEDICAL CARE AVAILABILITY AND	\$27,073.94	\$73.10
MEDIC	MEDICAL CARE AVAILABILITY AND	\$27,073.94	\$73.10
MEDIC	MEDICAL CARE AVAILABILITY AND	\$11,975.35	\$32.33
MEDIC	MEDICAL CARE AVAILABILITY AND	\$11,975.35	\$32.33
MEDIC	MEDICAL CARE AVAILABILITY AND	\$12,859.35	\$34.72
MEDIC	MEDICAL CARE AVAILABILITY AND	\$6,527.04	\$17.62
MEDIC	MEDICAL CARE AVAILABILITY AND	\$2,659.60	\$7.18
MEDIC	MEDICAL CARE AVAILABILITY AND	\$3,859.75	\$10.42
MEDIC	MEDICAL CARE AVAILABILITY AND	\$38,201.77	\$103.14
MEDIC	MEDICAL CARE AVAILABILITY AND	\$3,331.50	\$9.00
MEDI	MEDICAL CARE AVAILABILITY AND	\$3,275.31	\$8.84
MEDIC	MEDICAL CARE AVAILABILITY AND	\$3,407.80	\$9.20
MEDIC	MEDICAL CARE AVAILABILITY AND	\$4,797.54	\$12.95
MEDIC	MEDICAL CARE AVAILABILITY AND	\$17,080.80	\$46.12
MEDIC	MEDICAL CARE AVAILABILITY AND	\$4,450.00	\$12.02
MEDIC	MEDICAL CARE AVAILABILITY AND	\$2,265.45	\$6.12
MEDIC	MEDICAL CARE AVAILABILITY AND	\$1,185.50	\$3.20
MEDI	MEDICAL CARE AVAILABILITY AND	\$11,050.29	\$29.84
MEDIC	MEDICAL CARE AVAILABILITY AND	\$6,581.10	\$17.77

9002010087	MEDICAL CARE AVAILABILITY AND	\$80,929.59	\$218.51
9002010088	MEDICAL CARE AVAILABILITY AND	\$3,275.32	\$8.84
9002010089	MEDICAL CARE AVAILABILITY AND	\$5,844.73	\$15.78
9002010090	MEDICAL CARE AVAILABILITY AND	\$10,957.50	\$29.59
9002010091	MEDICAL CARE AVAILABILITY AND	\$41,726.48	\$112.66
9002010092	MEDICAL CARE AVAILABILITY AND	\$11,761.84	\$31.76
9002010093	MEDICAL CARE AVAILABILITY AND	\$66,766.85	\$180.27
9002010094	MEDICAL CARE AVAILABILITY AND	\$3,594.15	\$9.70
9002010095	MEDICAL CARE AVAILABILITY AND	\$11,685.40	\$31.55
9002010096	MEDICAL CARE AVAILABILITY AND	\$7,524.00	\$20.31
9002010097	MEDICAL CARE AVAILABILITY AND	\$27,854.30	\$75.21
2006226013	MEDICAL CENTER BEAVER PA THE	\$15,000.00	\$40.50
2006309003	MEMORIAL HEALTH SYSTEM INC ETAL	\$116,344.18	\$314.13
2006309004	MEMORIAL HEALTH SYSTEM INC ETAL	\$11,000.00	\$29.70
2006309005	MEMORIAL HEALTH SYSTEM INC ETAL	\$193,486.71	\$522.41
2006309009	MEMORIAL HEALTH SYSTEM INC ETAL	\$4,615.79	\$12.46
2006309010	MEMORIAL HEALTH SYSTEM INC ETAL	\$6,660.00	\$17.98
2006309011	MEMORIAL HEALTH SYSTEM INC ETAL	\$16,015.53	\$43.24
2006309012	MEMORIAL HEALTH SYSTEM INC ETAL	\$5,610.00	\$15.15
2006309013	MEMORIAL HEALTH SYSTEM INC ETAL	\$1,768.62	\$4.78
2006309014	MEMORIAL HEALTH SYSTEM INC ETAL	\$2,309.00	\$6.23
3005682006	MEMORIAL HEALTH SYSTEM, INC	\$1,040.80	\$2.81
9002429002	MEMORIAL HOSPITAL & HEALTH CARE CENTER	\$40,814.00	\$110.20
2006321003	MEMORIAL HOSPITAL OF SHERIDAN COUNTY	\$145,250.00	\$392.18
9001066002	MERCY HEALTH SYSTEM	\$15.10	\$0.04
1013613000	MERRILL, JACQUELINE P	\$3,051.51	\$8.24
2006447001	MICHEL S BADIN MD PA	\$459,633.68	\$1,241.01
1013877000	MILLIKEN, FRANCIS E	\$1,500.00	\$4.05
2006621001	MONTANA CHILDREN'S HOME & HOSPITAL	\$4,955.90	\$13.38
2006692000	MORGAN HOSPITAL AND MEDICAL CENTER	\$87,001.00	\$234.90
9002627000	MORRISON, JORDAN NICOLE	\$3,000,000.00	\$8,100.00
9003473002	NETCARE NCHS, LLC	\$21,181.13	\$57.19
1014753003	NEVEL, NICOLE	\$300,000.00	\$810.00
1014779001	NEWMAN, LORRAINE	\$100,000.00	\$270.00

3008582000	NORTH ARUNDEL HEALTH SYSTEM, INC	\$1,337.50	\$3.61
1015173000	OMLOR, TERESA R	\$100,000.00	\$270.00
9002633064	PACHAS, CARLOS (GUARDIANSHIP OF)	\$2,000,000.00	\$5,400.00
9000184000	PEARSON DECD, GILLIE (ESTATE OF)	\$100,000.00	\$270.00
2007898007	PORTER MEMORIAL HOSPITAL	\$18,238.00	\$49.24
2007898023	PORTER MEMORIAL HOSPITAL	\$675.00	\$1.82
2007898025	PORTER MEMORIAL HOSPITAL	\$4,024.80	\$10.87
2007898026	PORTER MEMORIAL HOSPITAL	\$45,001.00	\$121.50
2007898031	PORTER MEMORIAL HOSPITAL	\$29,473.41	\$79.58
2007898038	PORTER MEMORIAL HOSPITAL	\$25,000.00	\$67.50
2007903000	PORTER-STARKE SERVICES INC	\$7,297.56	\$19.70
9003608000	QUINN DECD, WILLIAM M	\$100,000.00	\$270.00
9002633039	R&Q LIQUIDITY MANAGEMENT, LTD.	\$1,450,100.00	\$3,915.27
2008266001	REHABILITATION HOSPITAL OF INDIANA INC	\$3,901.67	\$10.53
2008288006	RENAISSANCE WOMEN'S CENTER	\$250,000.00	\$675.00
2008288010	RENAISSANCE WOMEN'S CENTER OF EDMOND	\$75,000.00	\$202.50
1017155000	RIVERA DECD, RAMON	\$616,507.36	\$1,664.57
1017155002	RIVERA DECD, RAMON	\$311,004.91	\$839.71
9003483000	RODRIGUEZ ORTIZ, ALEJANDRO ETAL	\$100,000.00	\$270.00
9000382000	ROMANOFF, ROBERT	\$100,000.00	\$270.00
1017523000	ROSEBERRY, ELIZABETH	\$100.00	\$0.27
2008671010	SACRED HEART HEALTH SERVICES	\$600.00	\$1.62
2008671014	SACRED HEART HEALTH SERVICES	\$352.00	\$0.95
2008671017	SACRED HEART HEALTH SERVICES	\$9,640.45	\$26.03
2008671018	SACRED HEART HEALTH SERVICES	\$22,560.06	\$60.91
2008671019	SACRED HEART HEALTH SERVICES	\$113,540.33	\$306.56
2008671020	SACRED HEART HEALTH SERVICES	\$15,581.14	\$42.07
2008671021	SACRED HEART HEALTH SERVICES	\$1,620.00	\$4.37
2008671022	SACRED HEART HEALTH SERVICES	\$18,957.13	\$51.18
2008671023	SACRED HEART HEALTH SERVICES	\$12,953.84	\$34.98
2008671024	SACRED HEART HEALTH SERVICES	\$411.62	\$1.11
2008671025	SACRED HEART HEALTH SERVICES	\$389.85	\$1.05
2008671026	SACRED HEART HEALTH SERVICES	\$5,921.14	\$15.99
2008671027	SACRED HEART HEALTH SERVICES	\$673.28	\$1.82

\$2.29 \$2.14 \$4.81 \$1.70	\$1.70 \$0.87 \$1.20	\$0.68 \$6.97	\$0.24	\$0.24 \$0.27	\$1.00	\$0.33	\$0.32	\$0.18	\$0.32	\$1.29	\$1.74	\$0.15	\$2.22	\$4.04	\$1.63	\$0.12	\$0.46	\$1.84	\$0.01	\$0.15	\$0.32	\$0.15	\$0.15	\$1.23	\$148.98	\$1.52	\$17.77
\$846.87 \$791.19 \$1,780.66 \$630.00	\$323.62 \$323.62 \$443.39	\$250.00	\$90.00	\$90.00	\$369.48	\$121.00	\$118.00	\$68.00	\$118.00	\$479.17	\$644.58	\$54.00	\$821.00	\$1,495.00	\$602.16	\$43.92	\$171.00	\$680.05	\$3.00	\$56.34	\$118.00	\$57.00	\$57.00	\$455.00	\$55,177.76	\$561.72	\$6,582.11
SACRED HEART HEALTH SERVICES SACRED HEART HEALTH SERVICES SACRED HEART HEALTH SERVICES	/) U) U)	SACRED HEART HEALTH SERVICES SACRED HEART HEALTH SERVICES	SACRED HEART HEALTH SERVICES	SACRED HEART HEALTH SERVICES		SACRED HEART HEALTH SERVICES																					
2008671028 2008671029 2008671030	2008671032 2008671033 2008671033	2008671034 2008671035	2008671036	2008671037	2008671039	2008671040	2008671041	2008671042	2008671043	2008671044	2008671045	2008671046	2008671047	2008671048	2008671049	2008671050	2008671051	2008671052	2008671053	2008671054	2008671055	2008671056	2008671057	2008671058	2008671059	2008671060	2008671061

SACRED HEART HEALTH SERVICES	\$5,377.08	\$14.52
SACRED HEART HEALTH SERVICES	\$5,519.89	\$14.90
SACRED HEART HEALTH SERVICES	\$3,933.46	\$10.62
SACRED HEART HEALTH SERVICES	\$930.62	\$2.51
SACRED HEART HEALTH SERVICES	\$1,419.72	\$3.83
SACRED HEART HEALTH SERVICES	\$699.00	\$1.89
SACRED HEART HEALTH SERVICES	\$3,483.13	\$9.40
SACRED HEART HEALTH SERVICES	\$789.45	\$2.13
SACRED HEART HEALTH SERVICES	\$90.00	\$0.24
SACRED HEART HEALTH SERVICES	\$14.80	\$0.04
SACRED HEART HEALTH SERVICES	\$581.50	\$1.57
SACRED HEART HEALTH SERVICES	\$698.70	\$1.89
SACRED HEART HEALTH SERVICES	\$22.11	\$0.06
SACRED HEART HEALTH SERVICES	\$99.59	\$0.27
SAKBUN, RATHEANY MD	\$15,666.00	\$42.30
SAKURAI, JAKE	\$100,000.00	\$270.00
SAUNDERS MD, DAVID E	\$4,100.00	\$11.07
SEGULIN, RICHARD	\$400,000.00	\$1,080.00
SEGULIN, RICHARD	\$400,000.00	\$1,080.00
SELECT MEDICAL CORPORATION	\$196,164.21	\$529.64
SELECT SPECIALTY HOSPITAL	\$20,000.00	\$54.00
SELECT SPECIALTY HOSPITAL	\$5,469.55	\$14.77
SELECT SPECIALTY HOSPITAL	\$50,100.00	\$135.27
SEMENZA DECD, JERRI (ZIKA) (ESTATE OF)	\$1,000,000.00	\$2,700.00
SHARON REGIONAL HEALTH SYSTEMS	\$200,000.00	\$540.00
SIOUX VALLEY HOSPITAL & HEALTH SYSTEM	\$179.14	\$0.48
SIOUX VALLEY HOSPITAL & HEALTH SYSTEM	\$6,183.78	\$16.70
SIOUX VALLEY HOSPITAL & HEALTH SYSTEM	\$1,369,890.00	\$3,698.70
SIOUX VALLEY HOSPITALS & HEALTH SYSTEM	\$534.35	\$1.44
SIOUX VALLEY HOSPITALS & HEALTH SYSTEM	\$775.07	\$2.09
SIOUX VALLEY HOSPITALS & HEALTH SYSTEM	\$744.12	\$2.01
SIOUX VALLEY HOSPITALS & HEALTH SYSTEM	\$6,265.05	\$16.92
SIOUX VALLEY HOSPITALS & HEALTH SYSTEM	\$2,937.70	\$7.93
SIOUX VALLEY HOSPITALS & HEALTH SYSTEM	\$137.80	\$0.37
	SACRED HEART HEALTH SERVICES SACRED HEART HEALTH SYSTEM SIOUX VALLEY HOSPITAL & HEALTH SYSTEM SIOUX VALLEY HOSPITAL & HEALTH SYSTEM SIOUX VALLEY HOSPITAL & HEALTH SYSTEM SIOUX VALLEY HOSPITALS & HEALTH SYSTEM	SERVICES SER

\$540.00	\$375.87	\$4.85	\$64.04	\$29.58	\$7.73	\$15.94	\$7.08	\$1.27	\$427.63	\$2.38	\$0.15	\$0.34	\$13.19	\$1.70	\$2.82	\$0.82	\$3.50	\$3.89	\$2.17	\$51.46	\$17.43	\$0.48	\$7.14	\$46.28	\$1,282.64	\$1,282.64	\$243.00	\$4.08	\$0.88	\$0.00	\$162.00	\$923.69
\$200,000.00	\$139,209.73	\$1,795.96	\$23,720.20	\$10,955.28	\$2,864.39	\$5,904.63	\$2,622.04	\$470.12	\$158,381.75	\$881.92	\$56.40	\$124.82	\$4,883.86	\$629.91	\$1,044.85	\$303.16	\$1,296.32	\$1,442.32	\$804.54	\$19,058.53	\$6,455.68	\$179.14	\$2,645.76	\$17,138.91	\$475,050.00	\$475,050.00	\$90,000.00	\$1,510.95	\$326.08	\$1.05	\$60,000.00	\$342,108.56
SIOUX VALLEY HOSPITALS & HEALTH SYSTEM	SOUTHERN NEW HAMPSHIRE HEALTH SYSTEMS INC	SOUTHERN NEW HAMPSHIRE HEALTH SYSTEMS INC	SPECTRUM HEALTHCARE RESOURCES, INC.	SPINECARE PA	ST FRANCIS MEDICAL CENTER																											
3010970020	3010970022	3010970024	3010970025	3010970027	3010970028	3010970030	3010970046	3010970049	3010970050	3010970051	3010970052	3010970053	3010970054	3010970055	3010970056	3010970057	3010970058	3010970059	3010970060	3010970061	3010970062	3010970063	3010970065	3010970066	2009392000	2009392001	9001963000	9001963002	9003425008	9003425033	2009451000	2009494001

3011300000 3011300029	ST FRANCIS MEDICAL CENTER/SFHS ST FRANCIS MEDICAL CENTER/SFHS	\$100,000.00 \$1,200,000.00	\$270.00 \$3,240.00
2009749004	SUSQUEHANNA IMAGING ASSOCIATES INC	\$894.40	\$2.41
1020053000	SWAM, MARY C AND SCOTT J SWAM	\$57,000.00	\$153.90
3005165001	TEN BROECK HOSPITAL-JACKSONVILLE	\$100.00	\$0.27
2009862017	TEXAS ONCOLOGY PA	\$75,000.00	\$202.50
2005805000	THE BROOK HICKS SPECIAL NEEDS TRUST	\$200,000.00	\$540.00
2009995000	TOUCHETTE REGIONAL HOSPITAL	\$7,007.83	\$18.92
2010050002	TRI-STATE MEDICAL GROUP INC	\$150,000.00	\$405.00
2010071001	TSAI, SAN HUA	\$100,000.00	\$270.00
2010071002	TSAI, SAN HUA	\$71,428.83	\$192.86
2010071004	TSAI, SAN HUA	\$31,559.27	\$85.21
2010071005	TSAI, SAN HUA	\$9,500.00	\$25.65
9000982001	TYLER HUDSON-A MINOR BY HIS MOTHER TAMACIA WARD	\$100,000.00	\$270.00
2010123009	UNION HOSPITAL, INC	\$50,568.17	\$136.53
9002039121	UNIVERSAL HEALTH SERVICES INC	\$3,450,000.00	\$9,315.00
9002039138	UNIVERSAL HEALTH SERVICES INC	\$62.16	\$0.17
9002039142	UNIVERSAL HEALTH SERVICES INC	\$281,141.67	\$759.08
9002633089	UNIVERSAL HEALTH SERVICES INC	\$165,557.91	\$447.01
9002039034	UNIVERSAL HEALTH SERVICES INC	\$750,000.00	\$2,025.00
9002039099	UNIVERSAL HEALTH SERVICES INC	\$700,100.00	\$1,890.27
9002039100	UNIVERSAL HEALTH SERVICES INC	\$200,000.00	\$540.00
9002039126	UNIVERSAL HEALTH SERVICES INC	\$340,000.00	\$918.00
9002039146	UNIVERSAL HEALTH SERVICES INC	\$162,500.20	\$438.75
9002039147	UNIVERSAL HEALTH SERVICES INC	\$140,924.13	\$380.50
9002633005	UNIVERSAL HEALTH SERVICES INC	\$879,144.78	\$2,373.69
9002633007	UNIVERSAL HEALTH SERVICES INC	\$1,515,487.45	\$4,091.82
9002633008	UNIVERSAL HEALTH SERVICES INC	\$9,596.45	\$25.91
9002633009	UNIVERSAL HEALTH SERVICES INC	\$326.86	\$0.88
9002633010	UNIVERSAL HEALTH SERVICES INC	\$76.18	\$0.21
9002633034	UNIVERSAL HEALTH SERVICES INC	\$465,628.99	\$1,257.20
9002633035	UNIVERSAL HEALTH SERVICES INC	\$14,112.56	\$38.10
9002633041	UNIVERSAL HEALTH SERVICES INC	\$6,515.00	\$17.59
9002633044	UNIVERSAL HEALTH SERVICES INC	\$21,274.84	\$57.44

9002633636	UNIVERSAL HEALTH SERVICES INC	\$2,994.46	\$8.09
9002633637	UNIVERSAL HEALTH SERVICES INC	\$19,976.57	\$53.94
9002039029	UNIVERSAL HEALTH SERVICES INC./	\$8,116.75	\$21.92
9001608038	UNIVERSAL HEALTH SERVICES OF PUERTO RICO INC	\$323,601.66	\$873.72
9001608039	UNIVERSAL HEALTH SERVICES OF PUERTO RICO INC	\$850,000.00	\$2,295.00
9001608076	UNIVERSAL HEALTH SERVICES OF PUERTO RICO INC	\$57,131.06	\$154.25
9001609002	UNIVERSAL HEALTH SERVICES OF PUERTO RICO INC	\$700,000.00	\$1,890.00
9001609016	UNIVERSAL HEALTH SERVICES OF PUERTO RICO INC	\$100,000.00	\$270.00
9001287002	UNIVERSAL HEALTH SERVICES OF PUERTO RICO, INC	\$300,000.00	\$810.00
9002633042	UNIVERSAL HEALTH SERVICES, INC	\$61,420.00	\$165.83
9002633043	UNIVERSAL HEALTH SERVICES, INC	\$3,453.79	\$9.33
9002633208	UNIVERSAL HEALTH SERVICES, INC	\$612.12	\$1.65
9002633210	UNIVERSAL HEALTH SERVICES, INC	\$101,946.00	\$275.25
9002633224	UNIVERSAL HEALTH SERVICES, INC	\$86,331.17	\$233.09
9002633232	UNIVERSAL HEALTH SERVICES, INC	\$6,670.90	\$18.01
9002633343	UNIVERSAL HEALTH SERVICES, INC	\$3,394.28	\$9.16
9002633632	UNIVERSAL HEALTH SERVICES, INC	\$200,000.00	\$540.00
9002633633	UNIVERSAL HEALTH SERVICES, INC	\$6,169.79	\$16.66
9002039013	UNIVERSAL HEALTH SERVICES, INC.	\$92,503.00	\$249.76
9002039020	UNIVERSAL HEALTH SERVICES, INC.	\$203,550.00	\$549.59
9002039104	UNIVERSAL HEALTH SERVICES, INC.	\$4,104,956.03	\$11,083.38
9002039129	UNIVERSAL HEALTH SERVICES, INC.	\$77,315.24	\$208.75
9002039130	UNIVERSAL HEALTH SERVICES, INC.	\$44,125.81	\$119.14
9002039133	UNIVERSAL HEALTH SERVICES, INC.	\$707,478.80	\$1,910.19
9002039135	UNIVERSAL HEALTH SERVICES, INC.	\$4,503.20	\$12.16
9002039136	UNIVERSAL HEALTH SERVICES, INC.	\$68,218.20	\$184.19
9002039139	UNIVERSAL HEALTH SERVICES, INC.	\$224,373.24	\$605.81
9002039144	UNIVERSAL HEALTH SERVICES, INC.	\$33,977.00	\$91.74
9002039025	UNIVERSAL HEALTH SERVICES, INC./	\$238,085.22	\$642.83
9002039032	UNIVERSAL HEALTH SERVICES, INC./	\$28,244.16	\$76.26
9002039037	UNIVERSAL HEALTH SERVICES, INC./	\$3,869.97	\$10.45
9002039045	UNIVERSAL HEALTH SERVICES, INC./	\$13,751.20	\$37.13
9002039050	UNIVERSAL HEALTH SERVICES, INC./	\$7,212.05	\$19.47
9002039101	UNIVERSAL HEALTH SERVICES, INC./	\$1,928,730.75	\$5,207.57

\$100.00 \$100.00 \$115,489.73	\$0.27 \$0.27 \$311.82 \$2,605,43
\$964,972.00 \$193,813.44 \$635,100.00 \$940,000.00	\$2,605.42 \$523.30 \$1,714.77 \$2,538.00
\$7,500.00 \$700,000.00 \$500,000.00	\$20.25 \$1,890.00 \$1,350.00
\$2,000,000.00 \$75,815.96	\$5,400.00 \$204.70
\$42,199.56 \$70,470.93 \$27.166.67	\$113.94 \$190.27 <73.35
\$1,766.98 \$4,613.94	\$4.77
\$43,433.96 \$3,752.09	\$117.27 \$10.13
\$3,822.43 \$4,861.81	\$10.32 \$13.13
\$1,738.41 \$450,000.00	\$4.69 \$1,215.00
\$200,000.00	\$540.00
513/500.00 \$3,000.00	\$3/1.25 \$8.10
\$50,100.00	\$135.27
\$282,995.00 \$2.500.00	\$764.09 \$6.75
\$996,864.55	\$2,691.53
\$250.00	\$0.68
\$350.00	\$0.95
\$6,500,000.00	\$17,550.00
	\$100.00 \$115,489.73 \$964,972.00 \$193,813.44 \$635,100.00 \$7,500.00 \$7,500.00 \$7,500.00 \$7,500.00 \$7,500.00 \$7,500.00 \$7,413.96 \$47,166.67 \$1,766.98 \$4,613.94 \$4,613.94 \$4,613.94 \$4,613.94 \$4,613.94 \$4,613.94 \$4,613.94 \$4,613.94 \$4,613.94 \$4,613.96 \$3,822.43 \$4,613.94 \$4,613.96 \$3,752.09 \$3,822.43 \$4,613.96 \$3,752.09 \$2,500.00 \$2,500.00 \$2,500.00 \$2,500.00 \$2,500.00 \$3,500.00 \$2,500.00 \$3,500.00 \$3,500.00 \$3,500.00 \$3,500.00 \$3,500.00 \$3,500.00

(IDAHO) WESTERN G	\$898,826.00	\$2,426.83
6000017001 (KANSAS) WESTERN GUARAN (Y FUND 6000026001 (MONTANA) WESTRN GUARANTY FUND	\$18,105,995.00 \$3,531,038.00	\$46,888.88
6000049001 (WASHINGTON) WESTERN GUARANTY	\$1,789,396.00	\$4,831.37
6000052001 (WYOMING) WESTRN GUARANTY FUND	\$1,066,361.00	\$2,879.17
3000231001 ALABAMA INS GUARANTY ASSOC	\$483,796.00	\$1,306.25
6000001001 ALASKA INSURANCE GUARANTY ASSO	\$887,821.00	\$2,397.12
6000003001 ARIZONA PROPERTY & CASUALTY	\$1,386,181.00	\$3,742.69
6000002001 ARKANSAS PROPERTY & CASUALTY	\$4,007,973.00	\$10,821.53
3001738001 CALIFORNIA INSURANCE GUARANTEE	\$36,570,682.00	\$98,740.84
3002444001 COLORADO INS GUARANTY ASSOC	\$1,300,899.00	\$3,512.43
6000006001 CONNECTICUT INSURANCE GUARANTY	\$10,538,463.00	\$28,453.85
6000008001 DC INSURANCE GUARANTY ASSOC	\$1,727,103.00	\$4,663.18
6000007001 DELAWARE INSURANCE GUARANTY	\$13,820,991.00	\$37,316.68
6000009001 FLORIDA INSURANCE GUARANTY	\$60,006,633.00	\$162,017.91
3004029001 FLORIDA WORKERS COMPENSATION	\$645,481.00	\$1,742.80
6000011001 GEORGIA INSURERS INSOLVENCY	\$4,060,884.00	\$10,964.39
6000012001 HAWAII INSURANCE GUARANTY ASSO	\$449,653.00	\$1,214.06
6000014001 ILLINOIS INSURANCE GUARANTY	\$23,117,413.00	\$62,417.02
6000015001 INDIANA INS GUARANTY ASSOC	\$12,336,887.00	\$33,309.59
6000016001 IOWA INSURANCE GUARANTY ASSOC	\$2,764,756.00	\$7,464.84
6000018001 KENTUCKY INSURANCE GUARANTY	\$3,101,881.00	\$8,375.08
6000019001 LOUISIANA INSURANCE GUARANTY	\$1,473,236.00	\$3,977.74
6000020001 MAINE INSURANCE GUARANTY	\$7,163,127.00	\$19,340.44
6000021001 MARYLAND PROPERTY & CASUALTY	\$13,710,768.00	\$37,019.07
6000022001 MASSACHUSETTS GUARANTY FUND	\$6,927,383.00	\$18,703.93
6000023001 MICHIGAN PROPERTY & CASUALTY	\$1,467,190.00	\$3,961.41
6000024001 MINNESOTA INSURANCE GUARANTY	\$1,157,551.00	\$3,125.39
3008047001 MISSISSIPPI INSURANCE GUARANTY	\$902,354.00	\$2,436.36
3008060001 MISSOURI PROPERTY & CASUALTY	\$23,548,056.00	\$63,579.75
9002147001 N.J. WORKERS COMPENSATION S F	\$228,210.00	\$616.17
6000027001 NEBRASKA PROPERTY & LIABILITY	\$4,222,330.00	\$11,400.29
6000028001 NEVADA INSURANCE GUARANTY ASSN	\$3,632,316.00	\$9,807.25
6000029001 NEW HAMPSHIRE INSURANCE	\$24,456,548.00	\$66,032.68

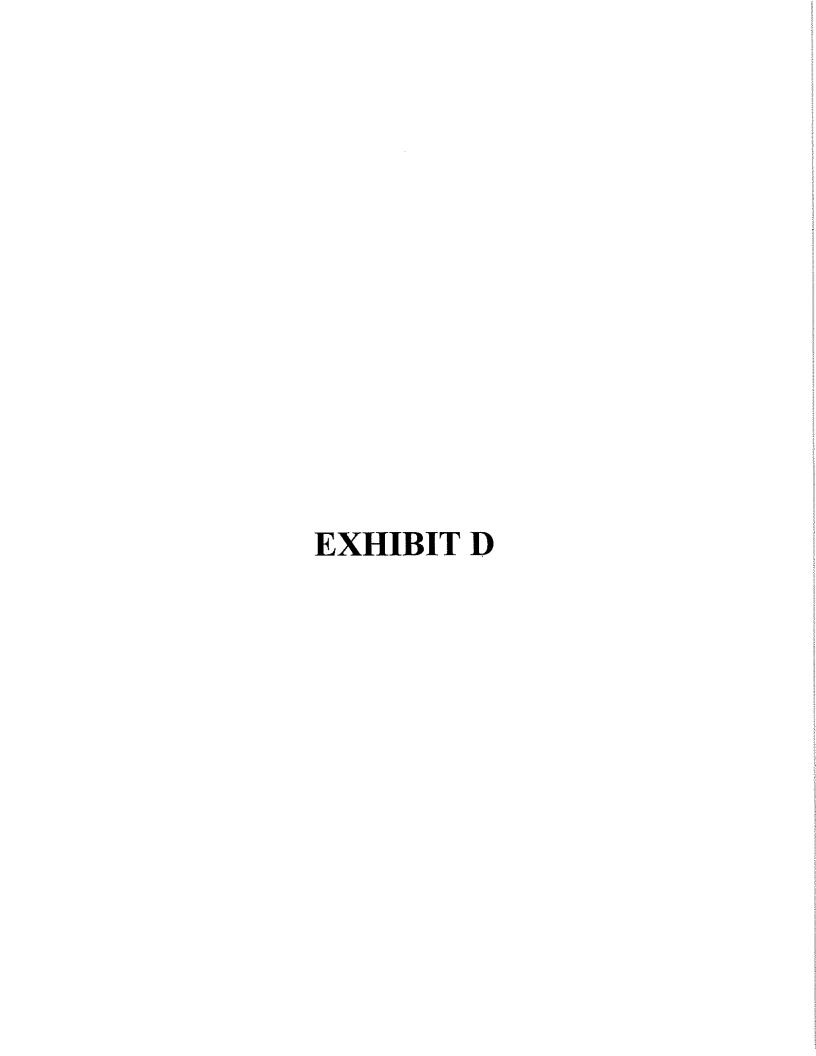
6000029001 NEW JERSEY PROPERTY-LIABILITY	\$77,681,654.00
6000032001 NEW MEXICO INS GUARANTY ASSOC	\$1,085,240.00
6000033001 NEW YORK STATE INSURANCE DEPT	\$11,831,665.00
6000036001 NORTH DAKOTA INS GUARANTY ASSO	\$390,868.00
6000037001 OHIO INSURANCE GUARANTY ASSOC	\$9,629,516.00
6000038001 OKLAHOMA P&C INSURANCE GUAR.AS	\$4,294,457.00
6000040001 PA WORKERS COMP SECURITY FUND	\$99,623,232.00
6000041001 PENNSYLVANIA PROPERTY AND	\$176,498,996.00
6000042001 PUERTO RICO P&C INSURANCE GUAR	\$36,375,442.00
6000043001 RHODE ISLAND GUARANTY FUND	\$4,415,309.00
6000044001 SOUTH CAROLINA PROPERTY & CAS	\$1,773,228.00
3011132001 SOUTH DAKOTA INSURANCE	\$3,475,644.00
3011777001 TENNESSEE INSURANCE GUARANTY	\$2,074,866.00
6000045001 TEXAS PROPERTY & CASUALTY INS	\$66,030,201.00
6000046001 UTAH PROPERTY & CASUALTY INS	\$662,137.00
6000047001 VERMONT GUARANTY FUND MGMT	\$5,494,261.00
6000048001 VIRGINIA GUARANTY FUND MGMT	\$4,924,912.00
6000050001 WEST VIRGINIA INSURANCE	\$7,304,804.00
6000051001 WISCONSIN INS SECURITY FUND	\$584,081.00

\$2,930.15 \$31,945.50 \$1,055.34 \$25,999.69 \$11,595.03 \$268,982.73 \$476,547.29 \$98,213.69 \$11,921.33 \$4,787.72 \$9,384.24 \$5,602.14 \$1,787.77 \$14,834.50 \$13,297.26 \$19,722.97

\$209,740.47

\$2,631,987.31

\$974,810,128.53



, 2017
, 2017

Claimant Name Address

PHICO INSURANCE COMPANY (IN LIQUIDATION)

NOTICE OF FURTHER DISTRIBUTION

Dear Claimant:

As you will recall, on January 22, 2014, the Commonwealth Court of Pennsylvania entered an Order approving the Final Accounting and Application for Final Distribution and Discharge of the Insurance Commissioner as Statutory Liquidator of PHICO Insurance Company (In Liquidation) ("PHICO"), and a distribution of your *pro rata* share of the estate's assets was subsequently made to you. I am writing to you because following the final distribution and discharge of the PHICO estate, additional assets have become available for distribution in the total amount of \$2,637,351.49.

The final distribution of the PHICO estate, which was approved by the January 22, 2014 Order, paid approximately 61% of the final claim amount of class (b) claimants. The distribution of the additional assets would pay an additional distribution of at least .27% of the final claim amount of class (b) claimants. On _______, 2017, the Court approved the Liquidator's application to re-open the liquidation proceedings to distribute the additional assets for the benefit of class (b) claimants with claim amounts greater than zero. You have been identified as a claimant eligible for the distribution.

If the address to which your check should be mailed is different from the address at which you received this notice, please provide the address to which the distribution check should be mailed by filling in the information on this notice and mailing it to:

Dennis E. Haag, Chief
Bureau of Liquidation Claims
Office of Liquidations & Rehabilitations
Capitol Associates Building
901 North 7th Street
Harrisburg, PA 17102

or by email to: c-dhaag@pa.gov within 30 days of the date of this letter.

Clamant name	
Claimant address	
Page 2	

Your cooperation in this matter is greatly appreciated.

Very truly yours,

Laura L. Slaymaker, Deputy Insurance Commissioner Office of Liquidations, Rehabilitations and Special Funds

I received this notice at:	
Please print	
My distribution check should be mailed to:	
Please print.	

RETURN TO THE OFFICE OF LIQUIDATIONS & REHABILITATIONS BY MAIL OR EMAIL WITHIN 30 DAYS OF THE DATE OF THIS LETTER

CERTIFICATE OF SERVICE

I hereby certify that I am, this day, serving the foregoing document upon the persons and in the manner indicated below:

Service by first-class mail, addressed as follows:

Frederick P. Santarelli, Esquire Elliott Reihner Siedzikowski & Egan, PC 925 Harvest Drive, Suite 300 Blue Bell, PA 19422

David M. Funk, Esquire Funk & Bolton, PA 36 S. Charles Street, 12th Floor Baltimore, MD 21201-3111

James F. Kilcur, Esquire Saul Ewing Remick & Saul, LLP Centre Square West 1500 Market Street, 38th Floor Philadelphia, PA 19102-2186

Loudon L. Campbell, Esquire Eckert Seamans Cherin & Mellott, LLC 213 Market Street, 8th Floor Harrisburg, PA 17101-2132

Grant H. Fleming, Esquire McQuaide Blasko Schwartz Fleming & Faulkner, Inc. 811 University Drive State College, PA 16801

Thomas Joseph Sniscak, Esquire Malatesta Hawke & McKeon, LLP 100 North 10th Street P.O. Box 1778 Harrisburg, PA 17105

David K. Miller, Esquire Miller & Wagner 2210 NW Flanders Street Portland, OR 97210-3408

Chris Oh Liquidity Solutions, Inc. 1 University Plaza, Suite 312 Hackensack, NJ 07601-6229 Shanin Specter, Esquire Jonathan Morely Cohen, Esquire Kline & Specter, PC 1525 Locust Street, 9th Floor Philadelphia, PA 19102-3700

Alan H. Starr, Esquire White & Williams, LLP One Liberty Place 1650 Market Street, Suite 1800 Philadelphia, PA 19103-7395

Patrick J. DeMay, Esquire DeMay DeMay & Donnelly, PC P.O. Box 14596 Pittsburgh, PA 15234-0596

Adrian Renz King, Esquire John H. Estey, Esquire Ballard Spahr Andrews & Ingersoll, LLP 1735 Market Street, 51st Floor Philadelphia, PA 19103-7599

Katherine Martin Allen, Esquire McQuaide Blasko 1249 Cocoa Avenue, Suite 210 Hershey, PA 17033

Michael G. Sabo, Esquire Rawle & Henderson One South Penn Square The Widener Building, 16th Floor 1339 Chestnut Street Philadelphia, PA 19107

Joseph Armenti, Esquire Joseph R. Armenti & Associates 303 Chestnut Street Philadelphia, PA 19106 Thomas W. Wagstaff, Esquire Wagstaff & Cartmell, LLP 4740 Grand Avenue, Suite 300 Kansas City, MO 64112-2255

David R. Johnson, Esquire Thomson Rhodes & Cowie, PC 2 Chatham Center, Suite 1010 Pittsburgh, PA 15219-3499

Kenneth A. DeKoven, Esquire Argo Partners 12 West 37th Street, 9th Floor New York, NY 10018-7381

Donald L. Reihart, Esquire 3015 Eastern Boulevard York, PA 17402

Mark Thomas Perry, Esquire Perry Law Firm, LLC 305 Linden Street Scranton, PA 18503

Michael J. Foley, Esquire Foley Law Firm 220 Penn Avenue, Suite 250 Scranton, PA 18503 Michelle M. Quinn Hourigan, Kluger & Quinn 600 Third Avenue Kingston, PA 18704-5815

Stephen C. Baker, Esquire Susan J. Stauss, Esquire Bradford Barron, Esquire Drinker Biddle & Reath LLP One Logan Square, Suite 2000 Philadelphia, PA 19103

Darryl R. Wishard, Esquire Mitchell Mitchell Gallagher Weber Southard & Wishard, PC 10 West Third Street Williamsport, PA 17701

Mary Drake Korsmeyer, Esquire Peacock Keller & Ecker, LLP 70 East Beau Street. Washington, PA 15301

Carol Carty, Esquire Richard F. McMenamin, Esquire Morgan Lewis 1701 Market Street Philadelphia, PA 19103-2921

PRESTON M. BUCKMAN (I.D. #57570)

Insurance Department Counsel Pennsylvania Insurance Department Governor's Office of General Counsel

Capitol Associates Building 901 North 7th Street

Harrisburg, PA 17102 Phone: (717) 787-6009 Fax: (717) 772-4543

Email: pbuckman@state.pa.us

Attorney for Teresa D. Miller, Insurance Commissioner of the Commonwealth of Pennsylvania, in her official capacity as Statutory Liquidator of PHICO Insurance Company



June 2, 2017

Michael F. Krimmel, Chief Clerk Commonwealth Court of Pennsylvania 601 Commonwealth Avenue, Suite 2100 P.O. Box 69185 Harrisburg, PA 17120-9185

Re: In Re: PHICO Insurance Company, In Liquidation

No. 1 PHI 2001

Dear Mr. Krimmel:

Enclosed for filing please find our Application to Re-Open Proceedings Pursuant to 40 P.S. § 221.49 and For Additional Distribution and Discharge with regard to the above-referenced matter.

Thank you for your assistance in this matter.

Very truly yours,

Preston M. Buckman

Insurance Department Counsel

PMB:drh

Enclosures

IN THE COMMONWEALTH COURT OF PENNSYLVANIA

In Re: PHICO Insurance Company

In Liquidation

No. 1 PHI 2001

<u>ORDER</u>

- 1. The Insurance Commissioner's Application to re-open the proceedings at Docket No. 1 PHI 2001 for the limited purpose of making the proposed distribution of at least .27% to class "b" claimants that had a final distribution amount greater than zero is APPROVED;
- 2. The proposed service of the Notice of Further Distribution is APPROVED and the Insurance Commissioner shall send the Notice of Further Distribution by first class mail to the class (b) claimants that are eligible to participate in this distribution as listed on Exhibit C of the Application;
- 3. The form of the Notice of Further Distribution attached as Exhibit D to the Application is APPROVED;

4.	The	Insurance	Commissioner	is	released	from	any	liability	to	pay	any	further
claims; and,												

5.	In all other respects, the	ne provisions of the C	order of January	22, 2014,	attached to
the Applicatio	on as Exhibit "A", shall i	remain in place.			

	Judge